

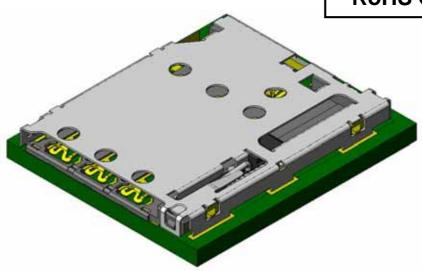


nano SIM Card Connector

SF72 Series

CONNECTOR
MB-0282-2
February 2017





<<Outline>>

Connected devices such as smartphones and tablet PC's that equip nano SIM (4FF SIM) cards are increasing recently.

The SF72 Series is a compact and reliable push-push type nano SIM card connector ideal for those applications.

(SIM: Subscriber Identity Module)

Features

- ■Smallest-in-class dimensions including height --- 1.25mm height, 11.2mm width, and 14.35mm depth.
- ■Good operability with enlarged card eject length (3.9mm).
- ■Card mis-insertion measure that does not lock if card is mis-inserted.
- ■Card detection switch (normal open).
- ■EMI countermeasure --- balanced 8 hold-down points.
- ■Supports automated mounting --- supplied in embossed tape.

General Specifications

■No. of Contacts: 6 pos.

■Contact Resistance: 100m Ω max. (initial)

■Dielectric Withstanding Voltage: AC500Vr.m.s for 1 minute

■Operating Temperature:

-25 Deg. C to +85 Deg. C

■Rated Current: 0.5A / terminal

■Rated Voltage: 10V / terminal

■Durability: 5,000 times

Materials and Finishes

| Component | Material | Finish | |
|--------------------------------|-----------------|--|--|
| Signal Contact D-SW Contact | Copper Alloy | Au plating over Ni (Contact area) Au flash plating over Ni (Terminal area) | |
| Housing | Synthetic resin | | |
| Cover | Stainless steel | Au flash plating (Terminal area only) | |
| Eject Bar | Synthetic resin | | |
| Spring | Stainless steel | | |
| Cam Follower | Stainless steel | | |

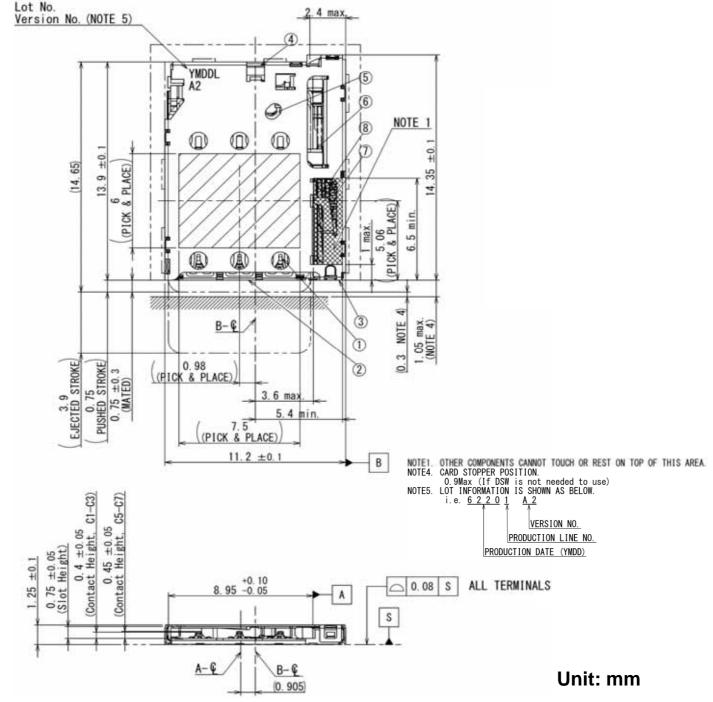
Ordering Information

Series Reeled Product (Note1) Modification Code D: Product with improved adsorption nozzle flexibility and countermeasure for cards having a dent on the top edge No. of Contacts Plating Specification B: Au / Au flash plating Connection Type V: With Hold-down for SMT mounting

Note 1: An embossed tape reel contains 2,500 pieces.

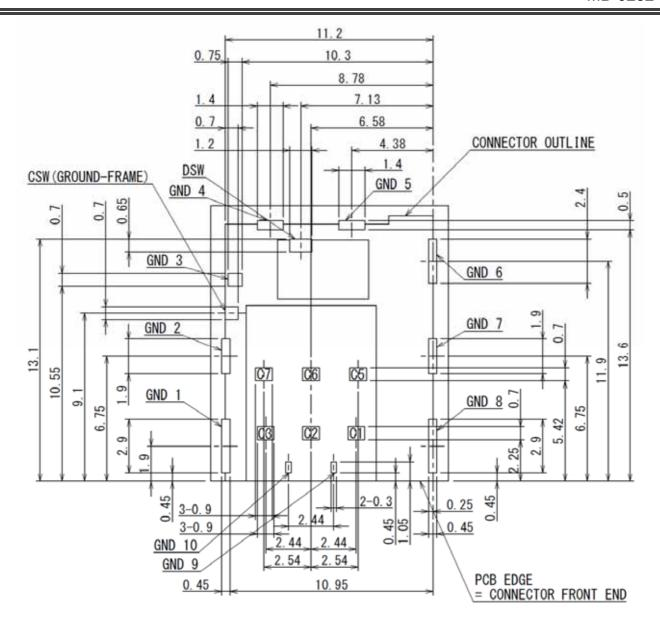
For emboss taping specifications, please contact us directly.

| Part Number | Drawing No. | |
|-------------|-------------|--|
| SF72S006VBD | SJ117561 | |

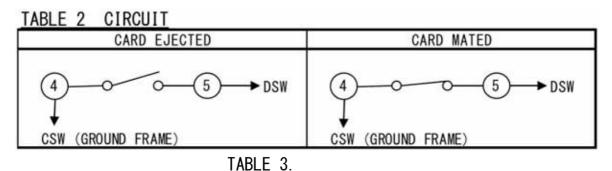


| 8 | CAM FOLLOWER | 1 | STAINLESS STEEL | | |
|-----------|------------------------|-------------|-------------------|----------------------|----------------|
| 7 | SPRING | 1 | STAINLESS STEEL | | Ĭ |
| 6 | EJECT BAR | 1 | GLASS FILLED PA9T | | |
| 5 | DETECTION SWITCH (DSW) | 1 | COPPER ALLOY | Au OVER Ni (TABLE 1) | |
| 4 | GROUND FRAME | 1 | COPPER ALLOY | Au OVER Ni (TABLE 1) | |
| 3 | COVER | 1 | STAINLESS STEEL | Au (TABLE 1) | |
| 2 | HOUSING | 1 | GLASS FILLED LCP | | |
| 1 | CONTACT | 6 | COPPER ALLOY | Au OVER Ni (TABLE 1) | |
| 符号 NO. | 名 称 DESCRIPTION | 個 数 QTY. | 村 料 MATERIAL | 仕 上 FINISH | 備 考 REMARKS |

Note1: The drawing above is for reference only. Please refer to our latest product drawing when using this product.



Applicable PWB Dimensions Unit: mm



 PIN ASSIGNMENT

 C1
 Vcc

 C2
 RST

 C3
 CLK

 C5
 GND

 C6
 Vpp

 C7
 I/O

Note1: The drawing above is for reference only.

Please refer to our latest product drawing when using this product.

Technical Documents

| Part Number | SF72S006VBD | |
|--------------------------|--|--|
| Drawing No. | Individual Product: SJ117561 Reeled Product: SJ117562 | |
| Specifications | JACS-11019 | |
| Handling Instructions | JAHL-11019 | |

Notice:

- 1. The values specified in this brochure are only for reference. The products and their specifications are subject to change without notice. Contact our sales staff for further information before considering or ordering any of our products. For purchase, a product specification must be agreed upon.
- 2. Users are requested to provide protection circuits and redundancy circuits to ensure safety of the equipment, and sufficiently review the suitability of JAE's products to the equipment.
- 3. The products presented in this brochure are designed for the uses recommended below.

We strongly suggest you contact our sales staff when considering use of any of the products in any other way than the recommended applications or for a specific use that requires an extremely high reliability.

- (1) Applications that require consultation:
- (i) Please contact us if you are considering use involving a quality assurance program that you specify or that is peculiar to the industry, such as:

Automotive electrical components, train control, telecommunications devices (mainline), traffic light control, electric power, combustion control, fire prevention or security systems, disaster prevention equipment, etc.

(ii) We may separately give you our support with a quality assurance program that

you specify, when you think of a use such as:

Aviation or space equipment, submarine repeaters, nuclear power control systems, medical equipment for life support, etc.

(2) Recommended applications include:

Computers, office appliances, telecommunications devices (terminals, mobile units), measuring equipment, audiovisual equipment, home electric appliances, factory automation equipment, etc.

Japan Aviation Electronics Industry, Limited

^{*} The specifications in this brochure are subject to change without notice. Please contact JAE for information.