

SAMSUNG

Electro-Mechanics

March, 2022

This presentation is our intellectual property.
It may not be copied in any manner, nor used for manufacturing, nor communicated to any third parties without our written consent





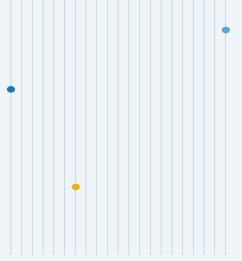


Part 1 Introduction


Part 2 Market Trends

Part 3 Product Proposal

Part 4 Discussion



Part 1



Introduction

SEMCO Contacts



Oliver Kahle

Sales
Frankfurt
Oliver.Kahle@samsung.com
+49 162 295 5075

Responsibility

Account Manager for Rutronik



Marcus Wierer

Vice President Sales & Marketing
Frankfurt
marcus.wierer@samsung.com
+49 6196 66 7240

Responsibility

Head of Sales & Marketing Europe



Benjamin Blume

Application Engineering Team Leader
Frankfurt
benjamin.blume@samsung.com
+49 170 916 6898

Responsibility

Team leader of Application Engineers in Europe, and your contact window for technical, design-in and quality issues



Laura Careno

Application Engineering
Stuttgart
laura.careno@samsung.com
+49 170 91 66 887

Responsibility

Quality Topics @ Rutronik and AE for S/P and direct customers

CONFIDENTIAL

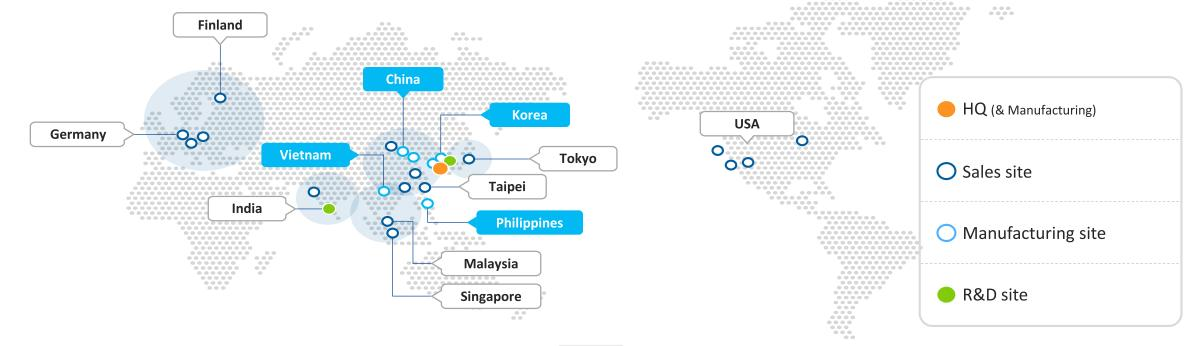


Company Overview

SEMCO

contributes to the advancement of the electronics industry

Foundation	HQ	Global	Employees	Revenue
1973	Suwon Korea	sales sitesmanufacturing sites	36,000 [2020]	\$7.5B [2020]





SAMSUNG ELECTRO-MECHANICS

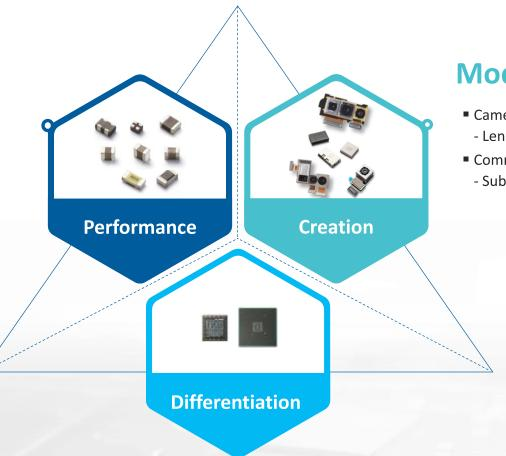
[Division]

SEMCO Products

Component Solution

- MLCC
- Inductor
- Chip Resistor
- Tantalum Capacitor





Module Solution

- Camera Module
- Lens/Actuator
- Communication Module
- Sub-6 FEM/mmW Ant/Keyless





Substrate Solution

■ BGA


■ FCBGA











Market Trends



Paradigm Shifting to 4th Industrial Revolution



SAMSUNG ELECTRO-MECHANICS

Market Outlook

[Mil Unit]

SMP



V-shaped recovery due to pent-up demand



^{*} Flagship: \$500↑, H/E: \$300~\$499, M/E: \$150~\$299, L/E: \$149↓

TV

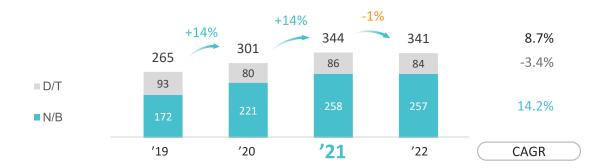


Moving to Larger & Higher Resolution



PC

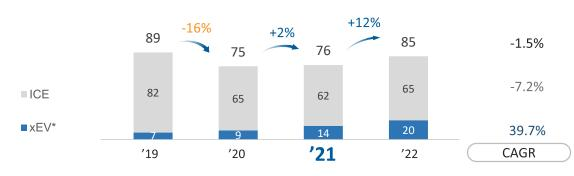
Low growth, High performance N/B



Auto




Global rebound, Y19 level expected in Y22




* xEV includes Battery, Plug in Hybrid, Hybrid, Mild Hybrid and Fuel Cell

CONFIDENTIAL

9



Part 3



Product Proposal

(MLCC for Industrial & Network)



Product Proposal

SEMCO provides higher reliability MLCC for better performance

<u>CL</u>	<u>21</u>	<u>Y</u>	<u>105</u>	<u>K</u>	<u>C</u>	<u>F</u>	<u>V</u>	<u>P</u>	Ī	<u>E</u>
(1)	(2)	(3)	105 (4)	(5)	(6)	(7)	(8)	(9)	(10)	(11)


Reliability	General	Industrial		Automotive				
Test Item	Consumer (NN)	High Level I (NW)	AEC-Q (PN		AEC-Q200 + 5mm (PJ)			
Application Example *1	Smartphone, TV, PC STB, Game, DSC Consumer Power (Lighting, Adapter) Wireless Modem	Server, Network (Switch, Router) Industrial Power Test Equipment Medical (Class 1~2)	Automo Heavy Ind Solar	dustry	Automotive Constant High Power			
Biased Humidity	40°C 95% RH 1Vr, 500hr	65°C 90% RH 1Vr, 500hr	85°C 85 1Vr, 100	- RF	85°C 85% RH 1Vr, 1000hr			
High temp load test	Max temp, 1.0Vr,1000hr	Max temp, *2 1.5Vr, 1000hr	Max te *2 1.5Vr, 2	mp,	Max temp, *2 1.5Vr, 1000hr			
Board Flex	1mm	* ³ 1mm	3mr	m	5mm			

- *1 Application Guide can be changed by customer test condition or agreement
- *2 The part marked 'derating' is less than 150% of rated voltage in the durability and operational life test
- *3 Perform 2mm bending outgoing test

[Industrial MLCC]

Product Proposal - EV Charger

Smaller size, Higher Cap value with High Temperature for Faster Charging



Size	Rated Volt	100nF	220nF	470nF	1uF
01005	2.5V			X7T (21.Q4)	
0201	6.3V				X7T (21.Q4)
0201	10V	X7R			
0.402	6.3V				X7R
0402	25V		X7R		

Size	Rated Volt	100nF	1uF	2.2uF	10uF
0805	100V	X7R			
1206	100V			X7R	
1206	630V	10nF			
1210	630V	47nF			
1210	1kV	22µF			

[Industrial MLCC]

Product Proposal - Base Station

Industrial MLCC has higher reliability level than IT MLCC and competitors

Needs

- Base stations stand in severe environment.
- **⊘** Base station warranty is longer than 10 years.
 - → Require High Reliability MLCC







Installation

- **RU** (Outdoor)
- **DU** (Indoor & Outdoor)

Need High Reliability

Value

'NW' has higher reliability level than competitors

		SEMCO		'M'Company
Reliability Test Item	'NN' Series (for IT)	'NW' Series (for industrial)	'PN' Series (AEC -Q200)	'GRM' Series
Biased Humidity	40°C95% RH 1Vr, 500hr	65°C90% RH 1Vr, 500hr	85°C85% RH 1Vr, 1000hr	40°C95% RH 1Vr, 500hr
High temp load test	Max temp, 1.0Vr, 1000hr	Max temp, *1 1.5Vr, 1000hr	Max temp, *11.5Vr, 1000hr	Max temp, 1~1.5Vr, 1000hr
Board Flex	1mm	*21mm (2mm Test)	3mm	1mm

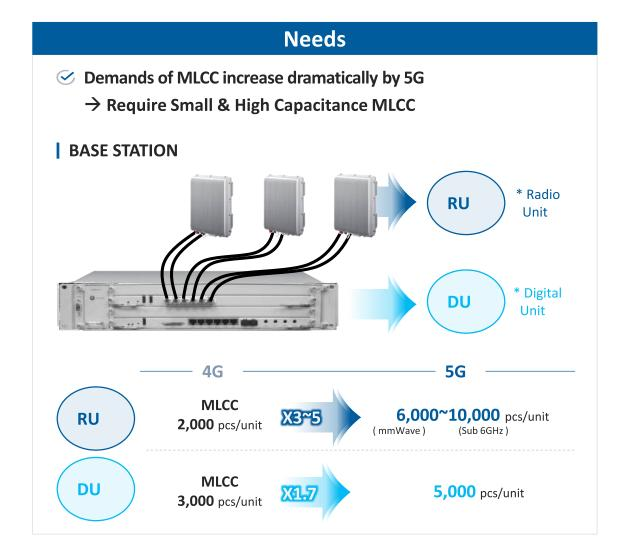
- *1) Basically, Only the Rated 1.5Vr is lineup
- *2) Perform 2mm bending outgoing test

CONFIDENTIAL

Product Proposal - Base Station

[Small & High Capacitance]

Small Size & High Capacitance MLCC to decrease mounting area on board



Value

Space Saving with Small & High **Capacitance MLCC**





Complexity of 5G Circuit

High cap MLCC MLCC downsizing

> **Efficiency of PCB Design**

The adoption trend of MLCC downsized

Size(inch)	4G	5G(Sub-6G)	5G(mmWave)
0201	0%	0%	42%
0402	56%	65%	32%
0603	23%	9%	16%
0805	5%	9%	6%
1206	5%	1%	2%
1210	11%	7%	3%

* Source : B Company Radio Unit Bom

^{* 4}T4R(4G) Radio Unit of A Company

Part 1

Part

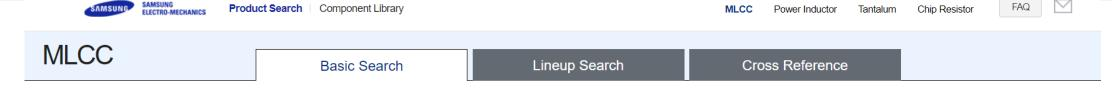
Part 3

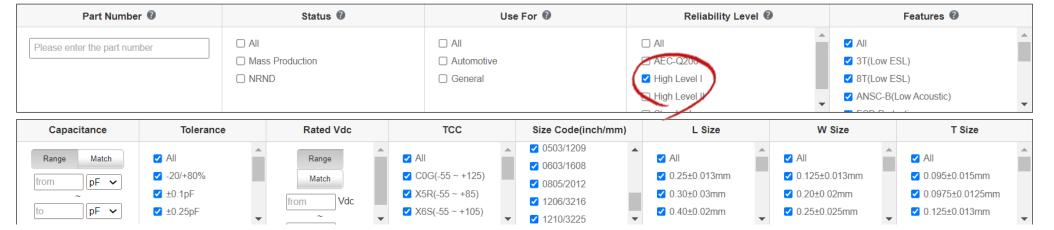
Part

Pa



NW Series Product Documents





Search Result



http://product.samsungsem.com/mlcc/basic-search.do

15

CONFIDENTIAL

Product Proposal – Solar Inverter

Highest industrial requirements

- Long lifetime >10 years
- Highest load @ hottest day time
- PN Series recommended

Control Block

Low Voltage High Caps





DC → AC conversion Block

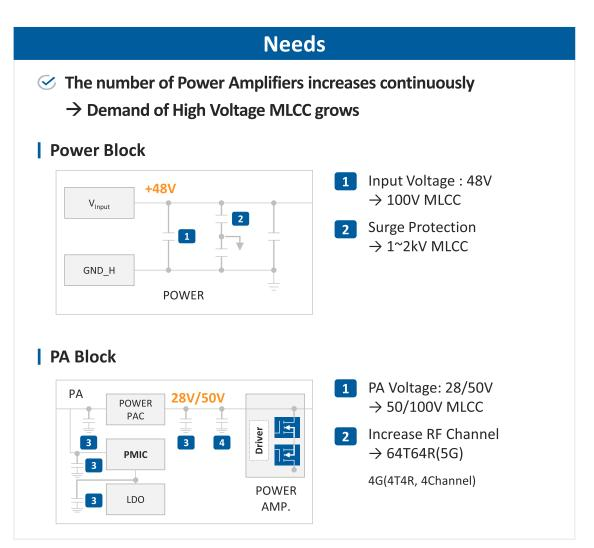
High Voltage & High Reliabilit




[High Voltage (100V个)]

Product Proposal – 48V Systems

Demand increases for High Voltage MLCC of Power and Amplifier Blocks



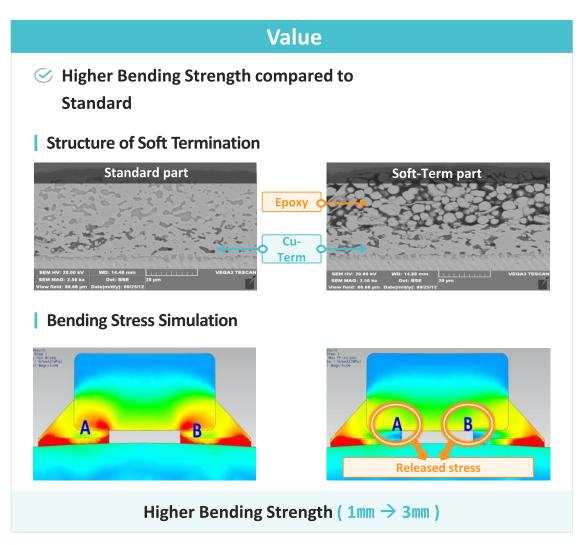


[Soft Termination]

Product Proposal – Crack Prevention

Soft-termination MLCC to Prevent Bending Crack





Part

P

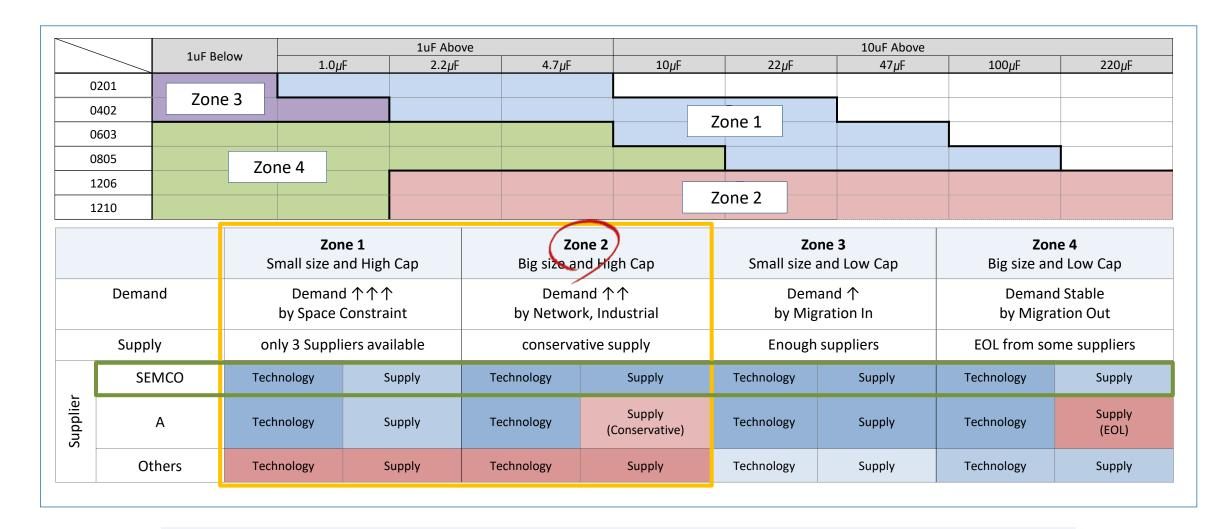
P

P





Market - Demand and supply map outlook



SEMCO remains reliable MLCC partner across all zones

CONFIDENTIAL 19



Line-up – NW Series

Size	Voltage	1p	10p	22p	47p	100p	220p	470p	1n	2.2n	4.7n	10n	22n	47n	100n	220n	470n	1u	2.2u	4.7u	10u	22u	47u	100u	Voltage	Size
	630V		•				•		•		_			X7R											630V	
	100V										_														100V	
1210"	50V				Indi	ustr	ial I	MLC	C		_										X7R				50V	1210"
	25V			•							_											X7S			25V	
	6.3V																							X7S	6.3V	
	630V																								630V	
	100V		6	55°C	1/909	% RF	۱, 1۱	/r, 50	00hr	•	_	X7R								2022					100V	
1206"	50V				-		•	•			_		COG												50V	1206"
1200	16V		1mm handing guarantee																			2023			16V] 1200
	6.3V			1mm bending guarantee																			2023	2023	6.3V	
	4V																						X7S		4V	
	100V								C0G			X7R					2023		2023						100V	
	50V											C0G							X7R						50V	
0805"	25V																			2022	2022				25V	0805"
	16V																				2023				16V	
	6.3V																				X7R	X7T	2024		6.3V	
	100V						COG		X7R			X7R													100V	
	50V								C)G	X7R						X7R								50V	
0603"	25V																		2022						25V	0603"
	16V																	X7R	2022	2022					16V	
	10V																		2022	2022					10V	
	50V				CO	G						Х	7R												50V	
0.400!!	25V																								25V	0.400"
0402"	16V																	2022	2023						16V	0402"
	6.3V																X7R								6.3V	•
	50V											2022													50V	
	25V								X7R																25V	1
0201"	16V											X7R													16V	0201"
	6.3V																	2021							6.3V	1
Size	Voltage	1p	10p	22p	47p	100p	220p	470p	1n	2.2n	4.7n	10n	22n	47n	100n	220n	470n	1u	2.2u	4.7u	10u	22u	47u	100u	Voltage	Size

X7R | X7S | X7T

- 10% tolerance is standard
- 6.3V | 16V | 50V | 100V in focus
- E3 is recommended
 - 1 | 2.2 | 4.7

C0G

- 5% tolerance is standard
- 50V & 100V are most used
- E6 is recommended

1 | 1.5 | 2.2 | 3.3 | 4.7 | 6.8

R&D

Recommended

Smaller / Higher V available

NRND

CONFIDENTIAL

* Schedules can be changed according to customer request and subject to change without prior notice.



Line-up – PN Series

Size	Voltage	<10p	<100p	100p	220p	470p	1n	2.2n	4.7n	10n	22n	47n	100n	220n	470n	1μ	2.2μ	4.7μ	10μ	22μ	47μ	100μ	220μ	Voltage
	100V		•	•	•			•		•	•	-	•				X7R	X7S						100V
	50V			Λ.	ıtom	otive	2. I	ndus	trial	l Hiσ	h Po	MAR							X7S					50V
1210"	25V				itoiii	Otive	CAI	IIuus	uliai	ııııg	11 7 0	WCI								X7S				25V
1210	16V				COG			1 (X7R	X7S	X7T)						X7R				16V
	6.3V	_							/												X7R	'22		6.3V
	4V		• 5% t	oleranc	e is star	idard			• 10%	tolerar	nce is sta	andard										X7T	'23	4V
	100V		• 50V	& 100V	are mo	st used			• 6.3V	/ 16V	50V	100V ii	n focus			X7R	X7S	'23						100V
	50V		FC :		mended	ı					mended							X7R	X7S					50V
	25V		EDIS	recomi	menaea	l			E3 IS	s recom	menaed	ı							X7R					25V
1206"	16V	. (1	1.5 2	.2 3.3	4.7 6	6.8	[1	2.2 4	.7			J					X7R					16V
	10V							`												X7R				10V
	6.3V					3mm	hen	ding (งและล	ntee										X7R	X7T			6.3V
	4V		1	1	i	J		۶ <u>۱۰۰۰</u>	54414												X7T			4V
	100V									C	0G					X7S	'22							100V
	50V																X7R	X7S	'22					50V
0805"	25V																		X7S					25V
	16V																		X7S					16V
	6.3V																			'22				6.3V
	100V							C)G			X7R												100V
	50V															X7R								50V
0603"	25V																'22							25V
0003	16V																							16V
	10V																							10V
	6.3V																		'22					6.3V
	100V		COG			7R																		100V
	50V				C)G	X7R																	50V
0402"	25V		ı	1	I	ı								X7R										25V
0.02	16V															'22								16V
	10V														X7S	X7S								10V
	6.3V															X7S	'22							6.3V
	25V									X7R														25V
0201"	16V																							16V
	6.3V											X7R	X7S											6.3V
Size	Voltage	<10p	47p	100p	220p	470p	1n	2.2n	4.7n	10n	22n	47n	100n	220n	470n	1μ	2.2μ	4.7μ	10μ	22μ	47μ	100μ	220μ	Voltage

R&D

Recommended

Smaller / Higher V available

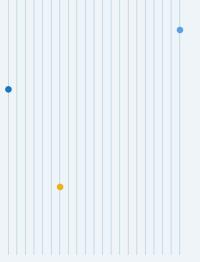
NRND

High Voltage Automotive & Industrial High Power

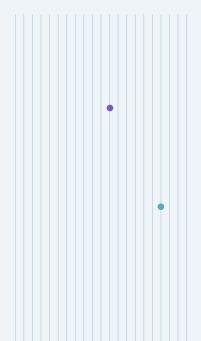
3mm bending guarantee

		مام الله	Valtaga	V7D D-	- due - u							Deve	elopment S	Stage			
		High	Voltage	X/K KO	admap				Dev	elopment I	Plan		AEC-Q200		N	lass Produ	ct
L×W	Rated Voltage								Capacita	nce (nF)							
Size (mm)	(V)	1	1.5	2.2	3.3	4.7	10	15	22	33	47	100	150	220	330	470	1000
0805 inch (2012)	250																
	250																
1206 inch (3216)	630																
	1kv																
	250																
1210 inch (3225)	630																
	1kv																

		Hiah	Voltago	COC Po	adman							Deve					
		півп	voitage	COG Ro	aumap				Dev	elopment l	Plan		AEC-Q200		N	lass Produ	ct
L×W	Rated Voltage			Capacita	nce (pF)							Capacita	nce (nF)				
Size (mm)	(V)	10	22	47	100	220	470	1	1.5	2.2	3.3	4.7	6.8	10	15	22	33
0805 inch	250													2023			
(2012)	630									2023							
	250																
1206 inch (3216)	630													2022			
	1kv																
1210 inch	630																2022
(3225)	1kv														2022	2023	



Part 4



Discussion



THANK YOU

This presentation is our intellectual property. It may not be copied in any manner, nor used for manufacturing, nor communicated to any third parties without our written consent

