

Embedded Highlights



V7.0.1

Combine Technologies Realize EMBEDDED Designs





Combine Technologies - Realize EMBEDDED Designs

RUTRONIK EMBEDDED – the most reliable option for future-orientated purchase of embedded components from one hand

We are well-known as distributor of embedded boards & systems, power supplies, storage components, TFT displays, passive LCDs, professional monitors, as well as wireless connectivity solutions, sensors and all needed electromechanical components to build up an intelligent embedded system for the emerging IoT market.



Boards & Systems

At the heart of every PC for (semi-)industrial applications are boards and systems specially developed for a specific purpose. Whether industrial mainboards, single board computers, computer-on-modules or complete embedded systems, like panel PCs, box PCs, 19" rack systems, or industrial monitors for harsh environments, with our selected partners we cover almost any customers requirement. Additionally, RUTRONIK EMBEDDED offers important components like processors, wired communication, power supply, and a wide range of accessories, from graphic cards over cooling solutions to stereo depth cameras.



Displays & Monitors

With our portfolio of active TFT solutions, passive LCDs, E-Paper, OLEDs and professional monitors, we can fulfill every demand for the visible front-end of an embedded system. Standards are also available, as well as fully customized or semi-customized solutions. Especially with passive LCDs we still can offer different technologies to take care of the uncountable new and smart entry level designs for the IoT market. The latest touch technologies, as well as the best picture quality, RUTRONIK EMBEDDED is offering a huge portfolio for your embedded system design.



Storage

Flash memory is becoming increasingly more important in industrial applications, even as a simple 2.5" SSD or as a flash card in various form factors. Also HDDs, DRAM and ODDs for industrial and harsh applications with high reliability in industrial grade quality and with a reasonable longevity are demanded by the IoT market. Together with its partners RUTRONIK EMBEDDED can offer all the required solutions with a good balance between reliability and price.



Wirele

Make your application embedded by connecting it wirelessly to the Internet of Things. RUTRONIK EMBEDDED has the newest solutions for using a smartphone, Wi-Fi access point or a mobile communication network as gateway for your device. Our understanding of the right wireless solution covers hardware, drivers or transmission protocol, application profiles, security aspects, certifications, long-term considerations as well as political aspects regarding standards, compatibility and consortia.

Content

 Boards & Systems
 6 - 29

 Embedded Boards & Systems
 8 - 21

 Processors
 22 - 24

Combine Technologies - Realize EMBEDDED Designs

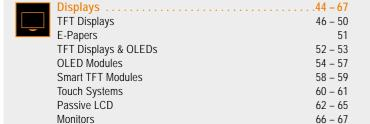
Accessories 25 – 26
Industrial Communication 27 – 28
Industrial Power Supply 29

 Storage
 30 – 42

 SSD, Flash & DRAM
 32 – 41

 Optical Drives
 42

IT Electronics 43





Committed to Excellence

Consult - Know-how. Built-in.

The Technical Competence from RUTRONIK

Worldwide and individual consulting on the spot: by competent sales staff, application engineers and product specialists.

Components - Variety. Built-in.

The Product Portfolio from RUTRONIK

Wide product range of semiconductors, passive and electromechanical components, displays & monitors, boards & systems, storage and wireless technologies for optimum coverage of your needs.

Logistics – Reliability. Built-in.

The Delivery Service from RUTRONIK

Innovative and flexible solutions: from supply chain management to individual logistics systems.

Quality - Security. Built-in.

Quality Management without Compromise

The integrated management system (IMS) encompasses quality control, information security, environmental protection, occupational health and safety.

New Division





Data Center | Server | Enterprise



Business | Office



Gaming | Consum

Computer Systems and Computer Parts. All from one single source.

The launch of the RUTRONIK IT ELECTRONICS division was a logical step in our company's development, enabling us to focus even more strongly on our expertise in the field of computer components and complete systems. This initiative emerged out of RUTRONIK EMBEDDED, as our linecard has long included a large number of manufacturers who offer components and systems for data centers and standard IT in addition to the embedded market. Of course, these products address completely different customer segments than we have been targeting with RUTRONIK EMBEDDED to date.

Consequently, products targeted at these customer segments are now offered under the brand RUTRONIK IT ELECTRONICS.

RUTRONIK IT ELECTRONICS offers all components required to build PCs and Data Centers, as well as complete systems ranging from business or

gaming PCs to complete servers and many more. For IT system integrators and resellers, RUTRONIK IT ELECTRONICS offers an extensive range of products from carefully selected manufacturers and fast response to lead time and price request.



















Boards & Systems

Displays

Individual System Solutions

Combine Technologies

The performance of embedded systems is growing disproportionately; one of the reasons for this is the improvement of intelligent sensors and actuators. There are more and more autonomous systems which record and process data, responding very specifically

to it. When the systems are networked together wirelessly or wired via IP protocol this creates the Internet of Things. Machines, systems, appliances and small smart everyday objects will become part of the so-called Cyber Physical Systems (CPS) in the future.

All systems are characterized by certain common characteristics: Programming capability, storage capacity, functional user interfaces and communication links.

Embedded systems require integrated vision when selecting the components because there are complex dependencies between the real physical and the virtual digital world.

RUTRONIK EMBEDDED complies stringently with this integrated analysis, enabling it to develop always the right solution.

solutions in compact sizes with any number of read/write cycles with the highest storage density

based on ever faster, more powerful, smaller and energy-saving com-

ponents. Suitable and standardized power supplies, sensors and elec-

tromechanical components which guarantee functional reliability even

Displays

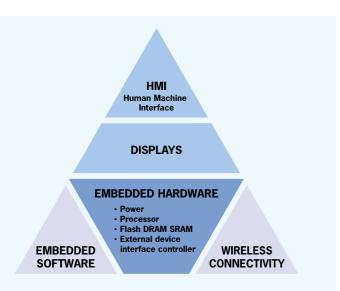
Boards & Systems

under extreme operating conditions

and touch systems, which provide the user a perfect visualization and operation of the real world and facilitate intuitive operation and the interaction of extremely complex systems

Wireless

technologies facilitate the global linking of processes and databases in all conventional transmission standards and in a matter of seconds




Cyber Physical Systems (CPS) comprise the networking of











Suppliers



Boards

	Adlink	Advantech	ASUS	Cherry	DFI	F&S	Kontron	Seco	Via
Industrial Mainboards	•	•	•		•		•		•
Server Mainboards		-	•		-		-		
Workstation Mainboards			-		-		-		
Desktop Mainboards			-				-		
Computer on Modules	-	•	-	-	-	-	-	-	
Base- / Evaluationboards	-	-	-	-	-	-	-	-	-
Single Board Computer	-	•	-	-	-	-	-	-	
Slot Single Board Computer		-			-				
Backplanes		•			-				
Blade Computing		•					•		

Processors

Industrial Bus & Protocol Solutions Wired Long-Range Network Solutions

Network Cards

Wired Communication

	Intel
Mobile Processors	•
Desktop Processors	
Server Processors	•
Chipsets	_

Embedded Systems

	Adlink	Advantech	ASUS	DFI	EMKO	Extra Computer	Kontron	Seco	Via
Embedded Box-PCs	•	•	•	•		•	•	•	•
Embedded Panel PCs / Touch Panel PCs	•	•		•		•	•	•	•
Desktop PCs		-	•	-	•				
Mobile PCs / Ind. Tablet PCs / CompSticks	•	•				•			
Embedded Servers		•	•			•	•		

Power Supplies

	Advantech	DELTA	DFI	FSP	Kontron
Industrial PC (IPC)				-	
Redundant Power Supplies		-		•	
AC/DC Adapter		-	-	•	
DC/DC Converters		-	-	•	
Uninterruptable Power Supplies (UPS)					

Accessories

	Aaeon	Adlink	Advantech	ASUS	Cocom	DELTA	DFI	ECOUNT	EKL	F&S	FSP	HMS	HSM Zamecki	逗	Intel	Kontron	Seco	Via
Digital LCD Controllers (Scaler)								•										
Artificial intelligence Accelerator Modules & Cards	•		•	•						•								
Controller Cards (Digital / Analog / Mixed Signal)																		
Industrial Chassis / Cases																		
Graphic Cards		•	•	•														
HPC Cards			-	-														
Coolers & Heatspreaders			•				•		•	•								
Cables & Adapters			-	•	•	-	-	•	•	•	•	-	-		-	•	•	-





Industrial Motherboards by Kontron

kontron

Kontron offers a comprehensive portfolio of high quality, long-term available and competitive motherboards - designed and made in Germany. The comprehensive line-up, from compact Mini-STX up to full-sized ATX form factor fulfills most different requirements for various applications from diverse vertical markets like Industrial Automation, POS/POI, KIOSK, Digital Signage, Medical, Casino Gaming, Video Surveillance or Transportation. Kontron motherboards support latest processors and chipset platforms and utilize advanced technology components. The Kontron motherboards offer an outstanding quality "Made in Germany". In addition, a corresponding portfolio on chassis kit solutions (SMARTCASE™), add on cards and related 3rd party accessories is also available.

- Design know-how based on more than 30 years of experience with motherboard design
- Comprehensive validation tests, extensive functional tests and certifications

Quality

- 100% 3D-AOI (automated optical inspection), ICT (in circuit test), FFT (final function test)
- High degree of automation (approx. 96%)

Reliability

- Optimized Motherboard designs (less components)
- less heat
- less power consumption
- less risks
- 1st supplier qualified material only

Longevity

- Professional Lifecycle Management (ECN/PDN/LTB/EOL) announcement
- Longterm availability

- Optimized Feature and design to reduce power comsumption
- Simplify product selection with new features

Technical Support

- 1st level support: Distribution partners
- 2nd level support: Direct technical support from Kontron
- Competitive price models



Kontron Motherboards powered by the latest Intel® and AMD Technology Platforms



kontron

Intel® Core™ Processors (12th/13th/14th Gen.)



K3831-H mITX

- Thin Mini-ITX
- Intel® H610 chipset ■ LGA1700 Socket

Intel® Core™ i3 Processors &

K383x mITX

- Mini-ITX
- Intel® Q670E chipset
- LGA1700 Socket

K384x µATX

- µATX
- Intel® Q670E/Q670/B660 chipset
- LGA1700 Socket

K3851-R ATX

- ATX
- Intel® R680E chipset
- LGA1700 Socket

AMD Ryzen™ Embedded R2000 Processor Series (SoC)

Intel® Processors N-Series (Alder Lake N)

K3921-N/-H mSTX

- Mini-STX
- Intel® N50/N97/N200 Intel® Core™ i3-N305 Intel® N100

8 | Boards & Systems | Storage | Displays | Wireless



K3931-N mITX

- Mini-ITX
- Intel® N50/N97/N200 Intel® Core™ i3-N305



D3724-R mSTX



- Mini-STX
- AMD FP5 SoC

D3723-R mITX

- Mini-ITX
- AMD FP5 SoC

SMARTCASE™ Kit Solution

Flexible. Versatile. Long Term Availability.

The chassis kit solutions are the perfect choice to build a tiny box PC tailored to individual requirements. They are designed for selected Kontron motherboards. They are optimally matched and climate-tested as well as CE-certified at system level and provides ample space on the front for your logo.



kontron

SMARTCASE™ Series



- Mini-STX
- Intel® Core™ i3 & Intel® Processors N-Series
- 0.87 liter



- Mini-STX
- AMD Ryzen[™] Embedded R2000 Technology
- 0.87 liter



S720

- Mini-ITX
- 9th Gen Intel® Core™ i technology (LGA1151)
- 2.48 liter



- Mini-ITX
- AMD Ryzen[™] & Intel[®] N-Series
- 2.48 liter





www.rutronik.com/EMBEDDED

Boards & Systems | Storage | Displays | Wireless

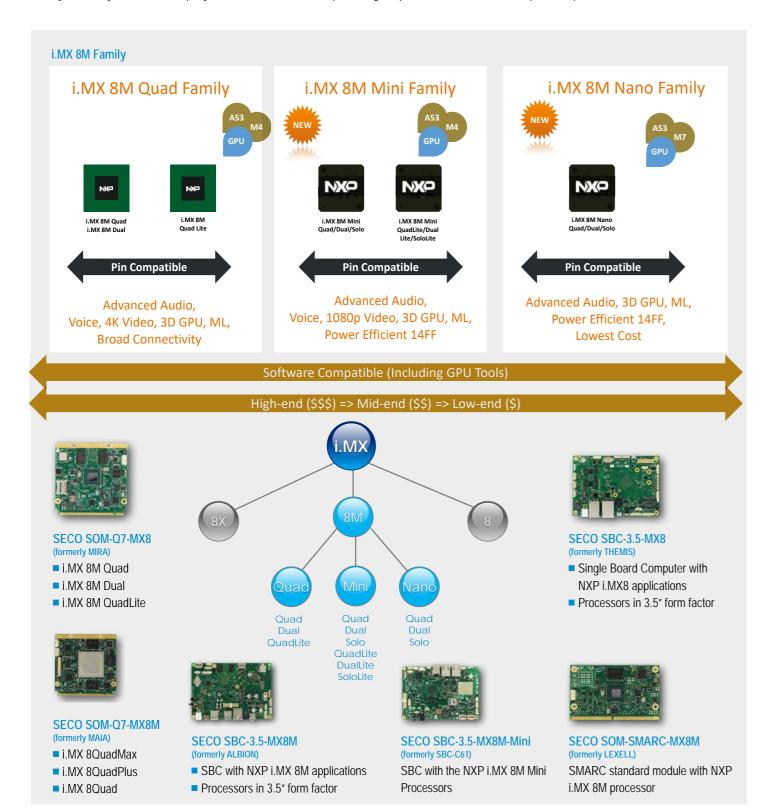




Embedded Boards & Systems by SECO

Ideal Technological Partner for Cutting-Edge Solutions

SECO is an Italian industrial group with a strong international presence that operates in the sector of high technology in the miniaturization of computers and the Internet of Things (IoT). SECO designs and produces in-house embedded systems and IoT solutions: from the single microcomputer to integrated and "ready-to-use" systems. The company offers its customers a complete range of products and services with specific expertise in numerous industrial sectors.





N-Series Intel Pentium / Celeron and x5-Series Atom SOCs

	Inter	ii ite i	II ICCI	II Itel	ii itei
	celeron	PENTIUM	ATOM	ATOM	ATOM
# of Cores	2	4	2	4	4
# of Threads	2	4	2	4	4
Processor Base Frequency	1.10 GHz	1.10 GHz	1.30 GHz	1.60 GHz	1.60 GHz
Burst Frequency	2.40 GHz	2.50 GHz	1.80 GHz	1.80 GHz	2.00 GHz
Cache	2 MB L2				
TDP	6 W	6 W	6.5 W	9.5 W	12 W
Sceanrio Design Power (SDP)	4 W	4 W			



SECO SOM-Q7-APL (formerly NAOS)

Qseven® Rel. 2.1 with the Intel® Atom® E39xx family, Intel® Celeron® N3350 Intel® Celeron® N3350 family, and and Intel® Pentium® N4200 SoCs



SECO SOM-SMARC-APL (formerly JAGER)

SMARC with the Intel® Atom® E39xx Intel® Pentium® N4200 SoCs



SECO SOM-COMe-CT6-APL

COM Express™ 3.0 Compact Type 6 Module with the Intel® Atom® X Series, Intel® Celeron® J/N and Intel® Pentium® N Series



SECO SBC-eNUC-BSW

Embedded NUC™ SBC with the N-series Intel® Pentium®/Celeron®



SECO SBC-eNUC-APL

Embedded NUC™ SBC with the Intel® Atom® E39xx family, Intel® Celeron® N3350 and Intel® Pentium® N4200



(formerly ADLER)

Intel® Atom™ X Series, Intel® Celeron® J / N Series and Intel® Pentium® N Series Processors

Ryzen Series



SECO SOM-COMe-CT6-V1000 (formerly CHARON)

Boards & Systems | Storage | Displays | Wireless

COM Express[™] Compact 3.0 Type 6 Module with the AMD Ryzen[™] Embedded V1000 processors

Epyc Series





SECO SOM-COMe-BT7-E3000 (formerly THEBE)

COM Express™ Rel.3.0 Basic Type 7 module with the AMD EPYC™ Embedded 3000 Series of SoCs






Embedded Edge Computer Solutions by ASUS

Industrial Motherboards and Single Board Computers

ASUS offers a wide range of long-lifecycle industrial motherboards and single board computer in various form factors to serve different applications from customers. ASUS industrial motherboards and single board computer are manufactured with extremely durable, industrial-grade components to ensure 24/7 reliable operation in industrial settings and harsh environments like extreme temperatures, power fluctuations and high humidity. Also, ASUS provides the longevity supply guarantee, optimized service and completed reference documents for our customers. ASUS not only provides international industry standard form factor models, but also offers customized hardware and software solutions for specific applications.

Wide Range Portfolio



ASUS Edge Computer Proposition

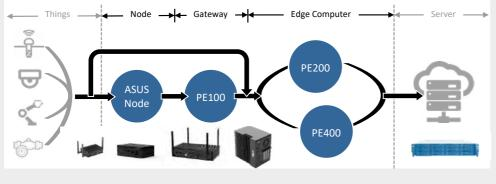
At the very frontier of AloT and Cloud computing, edge computer is in charge of processing, filtering, analyzing and acting on data received in real-time, which not only reduces the traffic of data also provides lower latency and the cost of data transmission. ASUS IoT Edge computer is built for 24/7 stability and reliability, combined with our world-class after-sales service and guaranteed long-term availability – your investment for the duration of the product lifecycle is maximized.

PE200U

Intel® Core™ i7/i5/i3 Processor, Intelligent Edge Computer with mini PCIe slot, DDR4 2400 MHz, DP, HDMI, Dual-LAN, Multiple COM, 12-24 V DC

PE200S

Intel®Atom® X Series Processor, Intelligent Edge Computer with mini PCIe slot, DDR3L 1866 MHz, DP, HDMI, Dual-LAN, Multiple COM, 12-24 V DC



Sensor Fusion

- Data aggregation
- Data normalization
- Data processing
- Data forwarding

Edge Inference

- Secure virtualization
- Workload consolidation
- Real-time analytics (AI)

Data Center

- Data training
- Data analytics





ASUS NUC Mini PCs, Kits & Boards

High-End Computing, Low-Profile Style

Pint-sized Power

The ASUS NUC is a mini PC with the power of a desktop, packing features for entertainment, gaming, and productivity in a 4x4 form factor.

Energy Optimized, Media Savvy

With ASUS NUC, you get an immersive media experience and responsive interaction while consuming a small amount of power relative to a full-sized PC.

Flexibility for Future Growth

Due to its portable size and ease of installation, the ASUS NUC makes it easy to add devices and scale up rapidly based on changing productivity needs.

ASUS NUC Elements

Boards & Systems | Storage | Displays | Wireless

High-Performance, Modular Elements for a Range of Verticals

Start with an ASUS NUC Compute Element with the exact processor you need and plug it into an ASUS NUC Board Element, your own board, or another third-party board, then embed it into your solution to create unique solutions for your customers' needs. From embedded deployments to rugged systems in unique environments, to full systems in a business or vertical environment, the ASUS NUC Elements let you deliver custom solutions with minimal R&D time





Embedded Boards & Systems by DFI



Founded in 1981, DFI is a global leading provider of high-performance computing technology across multiple embedded industries. With its innovative design and premium quality management system, DFI's industrial-grade solutions enable customers to optimize their equipment and ensure high reliability, long-term life cycle, and 24/7 durability in a breadth of markets including factory automation, medical, gaming, transportation, smart energy, defense, and smart retail.

1.8" SBC

The 1.8" SBC board (84 mm x 55 mm) is a mother- DFI's 3.5" embedded SBC board (146 x 102 mm) board in an ultra-small and lightweight Pi size, not only has the specification complying with industrial requirements, but also offers the product life cycle up to 15 years to ensure device operation and maintenance with seamless drivers, software, and BIOS update

3.5" SBC

is featured with rich I/O, and supports various internet connections. Extended operating temperature and wide input voltage range are industrial features that can meet most of industrial grade applications.

2.5" Pico-ITX

DFI's Pico-ITX SBC board (100 x 72 mm) support low power consumption and fanless design with rich I/O connectivity in order to target space-limited embedded applications like site management and IoT gateway.



- AMD Ryzen[™] Embedded R2000 Series Picasso
- Small form factor 1.8" SBC for space-limited applications
- Single Channel DDR4 Memory Down up to 4GB/8GB
- HDMI 1.4 resolution supports up to 4096 x 2160 @ 24 Hz

Module Panel PC

Configure by Demand

- Storage up to 128GB: eMMC 32/64/128 GB
- 10-Year CPU Life Cycle Support Until Q2' 32 (Based on AMD Roadman)



M8MP553

- ARM® i.MX 8M plus 2/4 Core Processor
- Industry-Leading Wide Voltage Support 9 to 36V
- Ultra-High-Speed Connectivity for 4G/5G Network
- Outstanding Graphic Performance, supports LVDS and HDMI with dual display
- CAN bus for automation equipment integration
- 1 M.2 2230, 1 M.2 3052

Adaptive Display Platform (ADP) Technology is an advanced configure solution for Panel PC. It is a flexible modular system which

Panel

 15-Year CPU Life Cycle Support Until Q1' 36 (Based on NXP Roadman



EHL051

Box

- Intel Elkhart Lake Atom® x6000 Series, up to
- Ideal for Retail and Industrial Automation
- Rich I/O: 2 GbE Lan , 2 COM, 3 USB 3.2 Gen 2, 2

Demand Panel PC

Application Ready

- Expansion and Storage: 1 M.2 2230 E key, 1 M.2 B key 2242/3042, 1 SATA 3.0, 1 SIM Slot (Opt.), 1 SMBus/I2C (Opt.)
- Dual independent displays: HDMI + eDP

- 12W Support Elkhart Lake SKU
- 1 DDR4 SO-DIMM up to 32GB

Mini-ITX

DFI's embedded Mini-ITX motherboard (measuring to only 170 mm x 170 mm) is designed with a variety of I/O connectors for low power solution with passive cooling and DC input features and for desktop solution with high performance.

This compact and highly integrated board delivers rich I/O and expansion slots; which makes it an ideal solution for KIOSK, gaming, and digital signage, etc.



TGU171 / TGU173

- 11th Gen Intel® Core™ Processors
- 2 DDR4 3200 MHz SODIMM up to 64 GB
- Support 5G Communication
- 4 displays: 1 DP++/HDMI (Auto-detecting), 1 USB Type C, 1 eDP, 1 LVDS; up to 4096x2304 @60Hz
- Multiple expansion: 1 PCle x4, 1 M.2 M Key, 1 M.2 B key (SATA/PCIe), 1 M.2 E key (PCIe/USB), 1 Nano-SIM Socket
- Rich I/O: 1 x 2.5Gbe, 2 Intel GbE, 4 COM, 4 USB 3.1 Gen2, 1 USB Type-C, 4 USB 2.0

EHL171 / EHL173

- Intel Atom® Processor X Series
- 2 DDR4 SODIMM up to 32 GB
- 3 Displays: 1 DP++/VGA, 1 HDMI/ DP++, 1 eDP/LVDS
- Multiple Expansion: 1 PCIe x4 (x1/x2 signal), 1 M.2 B Key, 1 M.2 E Key, 1 Nano SIM
- Rich I/O: 2 x 2.5GbE. 2 USB 3.1 Gen2, 2 USB 3.1 Gen1, 6 COM, up to 4 USB 2.0

ATX

DFI's ATX (measuring 305 mm x 244 mm) embedded motherboards feature a high computing capability, rich I/O connectivity, high integration, and great expandability for graphics cards, motion control cards, and memory.

The robust processors and add-on powerful GPU make it an ideal solution for industrial automation and medical imaging, like machine vision, defect inspection, MRI, and CT imaging that require reliability & add-on-card



ICX610-C621A

- 3rd Gen Intel® Xeon® Scalable Processor Family
- 8 DDR4 ECC-RDIMM up to 512 GB
- Support IPMI OOB Remote Management
- Multiple Expansion: 3 PCle x16, 2 PCle x8, 1 M.2 M key
- Rich I/O: 2 x 10GbE, 2 Intel GbE, 1 Dedicated IPMI LAN, 2 COM, 6 USB 3.1 Gen1. 5 USB 2.0

Fanless Embedded System

DFI's compact embedded systems, including fanless embedded computer and fanless embedded box pc powered by state-of-the-art processors, deliver low power consumption in an ultra-small size as well as efficient fanless thermal solutions. The systems are also designed with IP30-rating, wide voltage input, and extended operating temperature. Making them ideal candidates for industrial applications in harsh environments.





EC70A-TGU

- 11th Gen Intel® Core™ i7/i5/i3 Processors
- On board memory 8 GB and 1 SO-DIMM DDR4
- Triple Displays: 2 HDMI (4K@30Hz) + 1 VGA (2K@60Hz)
- Support M.2 B key 3042/3052 5G-NR module
- Up to 4 LAN or 6 USB

Boards & Systems | Storage | Displays | Wireless



EC90A-GH

- AMD Ryzen[™] Embedded R1000 Series
- Ultra Small Size:
- 112.29 x 80 x 56.20mm (W x H x D)
- Expansion Options of 2 serial ports or LTE or
- User friendly of installing SIM card design
- I/O: 1 Intel GbE, 1 USB 3.1 Gen 2, 2 Micro HDMI



EC100-XNX

- Al Inference/Training System
- Support NVIDIA® Jetson Xavier™ NX
- 8 x 10/100 MbE with PoE
- Fanless chassis technology
- 20 pins with 1 x UART, 2 x I2C, 9 x GPIOs
- 1 x HDMI 2.0a/b Type-A supports 4K@60Hz



Configure by Demand



provides easy maintenance, installation and configuration for customers.

Applications

Different Requirements

Embedded Boards & Systems by Advantech



Worldwide Leader in Embedded Design and Services

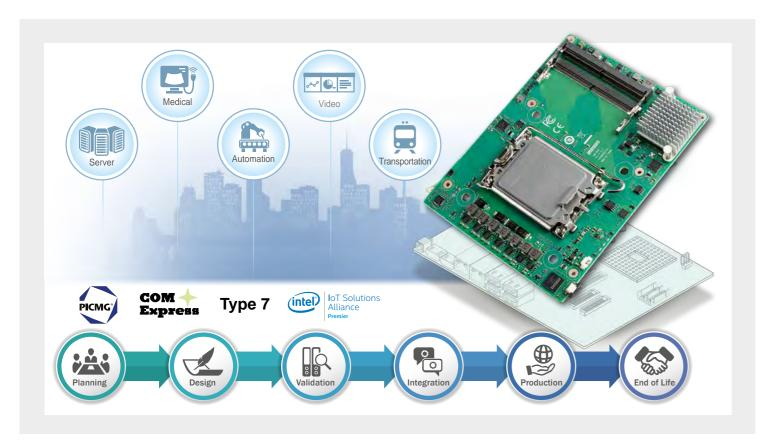


Computer On Modules

Accelerate Application Development with Dedicated Design-In Services

To help customers accelerate the development of their core competencies, computer-on-module (COM) systems can be utilized to reduce the time and effort involved in designing new carrier boards.

Advantech's COM series includes the COM-Express series, COM-HPC, and Qseven, all of which offer additional design-in services that provide small form factor support while also supporting the latest Intel and AMD CPUs.



Fanless Embedded Computers

Modular System for Quick Equipment Integration

Advantech provides full customization services including a selection of offerings for I/O modules, OS software, and peripherals. You can choose from a flexible range of modular I/O options without concern for additional customization time, NRE, or costs. With our modular I/O design, you can rapidly implement your applications with maximal benefits.



Embedded Single Board Computers

Enabling Next-Generation Industrial Applications

Advantech offers compact industrial-grade embedded single-board computers (SBCs) with rugged design, high flexibility, and easy expansion capabilities. Our range of product offerings vary from the 2.5" Pico-ITX and 3.5" SBC, to PC/104 and 5.25" EBX.

Moreover, our innovative multi-I/O expansion design, which features multiple integrated I/Os and flexible design can facilitate system development, maximize resource efficiency, and assist integrators in providing optimized solutions that are more cost-effective.







www.rutronik.com/EMBEDDED



Embedded Boards with F&S

Board Strategy

If during development phase or a later redesign the requirement for higher processor power or more interfaces comes up, this can lead to serious problems. But this is not valid for boards by F&S Elektronik Systeme. Every board family by F&S Elektronik Systeme offers pin and software compatible boards. More boards are introduced annually and are added to the board family or replace faced out boards (not before 10 years). With this board strategy by F&S Elektronik, the customer has to take no risks. Depending on the customer's requirements, one of the board families can be employed, every board family meets different

F&S Project Guarantee

F&S Elektronik Systeme offers a project guarantee for all its customers. We will solve together all up-coming problems during development (hardware, as well as software) and fulfill your wishes. Aim is to complete the customer's project successfully and to continue supporting after the start of the series production and throughout the lifetime of the project. Another important feature of the project guarantee is the longterm availability of at least 10 years. Our project guarantee paved the way for F&S boards in numerous applications of major customers all









armStoneA9r2	efusMX8X	OSM

Board Family	armStone™	efus™	PicoCore™	QBliss	PicoCOM™	PicoMOD	OSM	NetDCU
Board Type	SBC	COM	COM	COM	COM	COM	COM	SOM
Baseboard Complexity	-	easy	easy	advanced	easy	easy	-	very easy
CPU Performance Up To (Cores)	Cortex-A9 (4)	Cortex-A53	Cortex-A53 (4)	Cortex-A9 (4)	Cortex-A9 (1)	Cortex-A9	Cortex A53 (4)	Cortex-A9
Windows	\checkmark	\checkmark		\checkmark	\checkmark	✓		\checkmark
Linux	✓	✓	✓	✓	✓	✓	✓	\checkmark
Standard	PicoITX Formfaktor	FS	FS	Oseven second source	FS	FS	OSM (Open Standard Module)	FS
LCD Interface	RGB LVDS	RGB LVDS	RGB, LVDS, MIPI-DSI	LVDS	RGB	RGB LVDS	TFT MIPI-DSI	RGB
Screen	DVI	DVI	-	DVI	-	DVI		-
Color Depth Up To	24Bit	24Bit	24Bit	24Bit	18Bit	24Bit		24Bit
Resolution Up To	FullHD	FullHD	1080p60	FullHD	WXGA	WXGA	1080p60	FullHD
DATA-BUS	-	-	-	-	-	✓	-	✓
Camera	-	✓	✓	✓	-	✓	✓	-
Ethernet	2x	2x	2x	2x	2x	1x	1x	2x
Power Supply	5V	5V	5V	5V	3.3V	3.3V	5V	5V
Size (mm)	100x72	47x62.1	35x40	70x70	40x50	80x50	30x30	100x80
Plug Connector	66pin	MXM-2 230pin	2x 80pin	MXM-2 230pin	80pin	140pin	-	142pin

Embedded Systems & Industrial PCs



Founded 1989 in southern Germany, Extra Computer has established to a leading German manufacturer for PC Systems. With three brands, Extra Computer covers professional IT-Systems for the classical business field, industrial PCs, tablets, workstations and servers. Their fanless Box-PCs, Panels and Gateways are made for harsh environments and long time availability. With now over 30 years of experience, an own R&D department and two production lines, Extra Computer is proud to offer quality computer Systems made in Germany.

Industrial Systems with Long Time Availability



Calmo Tiny - Small, Smaller, Tiny

The Calmo TINY - a mini industrial system at the highest level! With the Calmo TINY series you can rely on the smallest PCs, with the latest and most powerful Intel CPU technology and 100% industrial quality. Designed for 24x7 continuous operation and stability in the temperature range of 0 - 55 °C. Additional functions such as TPM, GPIO, and Watch Dog are also included.

- Latest Intel® Gemini Lake processor technology
- Two monitor operation with UDH possible
- Optional USB 3.1 type C (fuse-proof)
- Optional serial interface
- Wide range input from 8 to 24 V
- Suitable for digital signage



Calmo XS – x-trasmall Box-IPC with Professional Interfaces

Bring your digital signage solution, your dusty workspace and your machine control unit to the next level - with the new Calmo XS. It is IP40 dustproof and gives you room for a 2.5" SSD, two serial ports and WiFi 6. Use the Power of its embedded Celeron and Pentium CPUs and benefit from their energy-saving architecture.

- Latest Intel® Gemini Lake processor technology
- Two monitor operation with UDH possible
- Optional USB 3.1 type C (fuse-proof)
- Optional serial interface
- Wide range input from 8 to 24 V
- Suitable for digital signage



Ruggedized IT Hardware for Rough Environments



Pokini F2 - Smart, Powerful, Customizable

The Pokini F2 is a small and fanless PC with great performance, various interfaces and excellent graphics. The embedded Intel CPU has enough power for handling digital-signage and office apps as well as machine control programs. The full aluminum case is fanless and able to cool the unit. Trust in our experience, get 5 years of full warranty for free. Only rely on quality IPCs ready for 24/7 use.

- Fanless case
- Intel embedded CPU
- Powerful and flexible

Boards & Systems | Storage | Displays | Wireless

Available through 2028



Industrial Panel PCs - Made in Germany

On the way to unstoppable digitization, traditional production sites need high-performance and robust computers. Clear and brilliant images combined with intuitive operation using the latest touch technology, help to increase the degree of effectiveness in process flows. With compact and innovative housing design for easy integration in standard production control cabinets or for mounting on corresponding mounting systems, we only offer exactly fitting solutions.

- State-of-the-art capacitive P-CAP touch technology (10-point touch)
- Operation with latex, work and ESD gloves possible
- Variety of interfaces through expansion options
- Concept, development and
- production in Germany Customizable, celeron
- up to Intel embedded CPU Available through 2028







Embedded Solutions powered by MediaTek



The MediaTek Genio chipsets offer fast multicore performance with extreme power-efficiency, optimizing the user experience for even the most computeintensive AI applications. The CPU, GPU, and AI Processing Unit (APU) in each Genio chipset work together to enhance intelligent autonomous capabilities at the edge and support high-quality displays, cameras, and more. Additionally, each chipset offers support for the latest Wi-Fi and Bluetooth protocols to deliver seamless connectivity. MediaTek Genio is a complete platform stack for the IoT with powerful and ultra-efficient chipsets, open platform software development kits (SDKs), and a developer portal with comprehensive resources and tools. The open standards platform for the development of industry, commercial, and enterprise IoT applications reduces development costs and enables faster time-to-market. Based on Mediatek Genio chipsets RUTRO-NIK EMBEDDED can also offer embedded boards & solutions by adding, power supplies, storage components and TFT displays, as well as wireless connectivity solutions, sensors and all electromechanical components required to build up an intelligent embedded system for the emerging IoT market.

MediaTek Genio 1200

MediaTek's flagship-grade SoC with leading 6nm design provides incredible performance, advanced multimedia and power efficiency for Edge computing and Edge AI applications. Its flexible I/O supports GbE, WiFi-6/5G modules suitable for IoT applications.

Octa-Core CPU: 4X Arm Cortex-A78 @ 2.2 GHz & 4X Cortex-A55 @ 2.0 GHz





RSB-3810 & EPC-R3810 2.5" Pico-ITX SBC & Edge AI Box





I-Pi SMARC 1200 I-Pi SMARC Development Kit

kontron



3.5"-SBC-i1200 3.5" SBC + I/O Extension Socket



MediaTek

Genio₄ 1200



SOM-7000 SMARC Module + Carrier Board

MediaTek Genio 700

High-performance edge-Al IoT platform for smart home, interactive retail, industrial and commercial applications. Provides highly responsive edge processing, advanced multimedia, multi-tasking OS and more.

Octa-core CPU

2X Arm Cortex-A78 @ 2.2 GHz + 6X Cortex-A55 @ 2.0 GHz



SOM-SMARC-Genio700 SMARC® Rel. 2.1.1 Module

MediaTek Genio 500

Powerful yet efficient IoT platform designed for portable, home or commercial IoT applications, advanced multimedia capabilities, multiple high-res. cameras, connected touchscreen displays, and multi-tasking OS.

Octa-core CPU

4X Arm Cortex-A73 @ 2.0 GHz + 4X Cortex-A53 @ 2.0 GHz



SOM Module w/ Carrier Board (optional)

MediaTek Genio 350

Competitive platform with capable computing performance and light-Al application. A fitting solution for designing competitive product of portable, home or commercial IoT applications.

CPH

4X Arm-Cortex A55 @ 2.0 GHz



SOM-9X35* SOM Module w/ Carrier Board (optional)

* VIA modules available soon

www.rutronik.com/EMBEDDED

Embedded Solutions powered by Rockchip



CHERRY Embedded Solutions

High-quality System-on-Modules and Single-Board Computers for a Wide Range of Applications

JAGUAR SBC-RK3588-AMR

Single-Board Computer designed from scratch for the series production of costefficient autonomous mobile robots (AMR). It features simultaneous localization and mapping, obstacle detection, easy integration with standard connectors, single power input and simple thermal design.





RINGNECK SOM-PX30-µQ7

System-on-Module designed for cost-effective and power-efficient smart devices. In particular, it supports low-cost touch screens and app-based user interaction via WiFi and Bluetooth.



PUMA SOM-RK3399-Q7

Versatile System-on-Module for smart devices that collect, process and output high resolution video streams. It is typically used to run 2 MIPI-CSI high-resolution cameras and a 4K / 60fps display.



TIGER SOM-RK3588-Q7

System-on-Module that delivers cuttingedge computational performance, connects multiple high-resolution cameras (1 HDMI and 4 MIPI-CSI), and provides deep learning capabilities to apply computer vision algorithms.



CHERRY Embedded Solutions' (formerly Theobroma Systems') Modules combine performance and cost efficiency

- Production capacities from small batches to large-scale series
- Lead times of as little as two weeks

Boards & Systems | Storage | Displays | Wireless

- Availability of up to ten years
- Seamlessly integrated software / hardware quarantee reliable operation
- The modules are supported mainline in Linux kernel and U-Boot bootloader
- Developed and manufactured in Austria, the heart of Europe

Overview – Embedded Boards & Systems



Supplier	PX30	RK3328	RK3568	RK3399	RK3588
CHERRY 🗳	RINGNECK (SOM)			PUMA (SOM)	JAGUAR (SBC) TIGER (SOM
5EC/0	SBC-3.5-PX30		SBC-3.5-RK3568	Titan 220/225 (BOX PC) SBC-3.5-RK3399 (SBC)	
ADLINK	LEC-PX3 (SMARC)				
AD\ANTECH Enabling an Intelligent Planet		EPC-R4680 (BOX PC)	RSB-4810 (SBC 3.5")	ROM-5780 (SMARC) / EPC-R3710 (System) RSB-4710 (SBC 3.5")	
IN SEARCH OF INCREDIBLE		Tinker Board (SBC 1.8")		Tinker Board 2 (SBC 1.8") Tinker Edge R (SBC 2.5")	





Intel® Processors for Every Usage



Deploy edge applications quickly with Intel's portfolio of edge-ready compute and connectivity technologies. Enhanced processing at the edge to get critical insights and business value from your data with compute resources where you need them most.







Intel® Atom® Processors

Intel Atom® C5000, P5300, and P5700 processors enable businesses to optimize the balance of performance and cost for modern network infrastructure, security accelerators, and storage appliances. Intel Atom processors are available with a broad range of core counts and hardware features to support different edge use cases. Advanced microarchitectures based on 10nm process technology and a robust set of accelerators combine to deliver high per-core performance and advanced packet processing. The platforms are based on energy efficient system-on-chip (SoC) form factors with integrated Intel® Ethernet and Intel® QuickAssist Technology (Intel QAT), ensuring high performance per watt for network edge implementations.

Intel Atom C5000 SoCs

Power-Optimized for Networking and Storage

The Intel Atom C5000 processor series includes the Intel Atom C5100 series processors for storage and the Intel Atom C5300 processors for networking. Both include 4 to 8 cores and feature integrated Intel QAT Gen2, which is capable of 10 to 20 Gbps look-aside encryption throughput.

The Intel Atom C5000 processors are socketcompatible with the Intel Atom P5300 and P5700 SoCs to enhance platform upgradeability.

Intel Atom P5300 SoCs

Performance-Optimized

Intel Atom P5300 processors are based on 8 to 24 cores and operate with a TDP of 55 to 85 watts. The platform is engineered to provide power-efficient computing for implementations such as network and security appliances or SD-WAN points of presence (POPs).

It integrates Intel QAT Gen3, which is capable of driving 100 Gbps of crypto and 70 Gbps of compression, and supports extended tempera-

Intel Atom P5700 SoCs

Performance-Optimized with integr. Switch Intel Atom P5700 processors provide 8 to 20 cores, a power envelope of 48 to 75 watts, and extended temperature operation. The eight-port switch integrated into the Intel Atom P5700 processors provides a sophisticated 100 or 200 GbE programmable packetprocessing pipeline and packet classifiers for advanced traffic management. This class of functionality is typically associated with higherend network switches. Integrating the hardware resources into the SoC package provides cost and space efficiencies comparable to an external switch.

www.rutronik.com/EMBEDDED

Туре	Intel Atom® C5000 Processors	Intel Atom® P5300 Processors	Intel Atom® P5700 Processors			
Cores	4 - 8	8 - 24	8 – 20			
Operating Temp. Range	Extended and commercial	Extended				
Integrated LAN	Up to 8 Ethernet ports Up to 50 Gb throughput	Up to 8 Ethernet ports Up to 100 Gb throughput				
Integrated Switch	No	No	Flexible packet processor and switch			
Accelerators	Intel® OAT Gen2: 20 Gb crypto throughput (look-aside only)	Intel QAT Gen3: 100 Gb crypto throughput (look-aside only) Intel Dynamic Load Balancer	Intel QAT Gen3: 100 Gb crypto throughput (inline and look-aside) Intel Dynamic Load Balancer			

5th Gen Intel® Xeon® Processors









These processors deliver impressive performance-per-watt gains across all workloads, plus outsized performance and lower total cost of ownership (TCO) for Al, databases, networking, storage, and high-performance computing (HPC). They offer more compute, larger shared last-level cache, and faster memory at the same power envelope as the previous generation. They are also software- and platform-compatible with the previous generation of 4th Gen Intel Xeon processors, so you can minimize testing and validation when deploying new systems for Al and other workloads. 5th Gen Intel Xeon processors excel in a range of Al use cases, including generative AI, recommender systems, natural language processing (NLP), machine learning (ML), and image classification. Memory and I/O technologies featured include DDR5 support, PCle 5.0 support, and CXL support.

Higher per-core performance

- More cores and more per-core performance
- Up to 64 cores per processor
- Reduced power consumption

Advanced memory and I/O bandwidth capacity

- 8 memory channels per processor at up to 5,600 MT/s (1 DPC)
- 80 lanes of PCle 5.0
- CXL 1.1 support

Al acceleration

- Built-in Intel® AI Engines
- Intel AMX for a giant leap in DL inference and training performance





















5th Gen Intel® Xeon® Processors support technologies that let you scale and adapt as workload requirements change.

Intel[®] Xeon[®] D Processors

With better performance, a higher core count, and more flexible connectivity, Intel® Xeon® D processors offer speed and efficiency for edge and network solutions where density and low power are essential.

Key Features

- Improved performance at a similar TDP
- Workload-optimized performance, from the cloud to the edge
- Higher core count and more flexible ethernet connectivity
- Intel® Speed Select Technology (Intel® SST)
- Supporting cloud-edge computing solutions with a range of integrated security, network, and acceleration capabilities





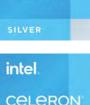


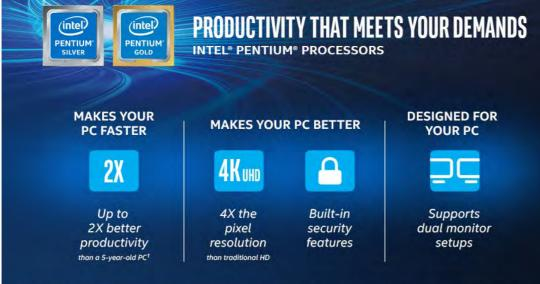




intel PENTIUM

intel intel PENTIUM







Intel[®] Pentium[®] and Celeron[®] Processors

These processors are great options for value-segment buyers who need basic functionality at an affordable price. The processors are ideal for everyday computing like basic productivity, browsing vis7ually stunning webpages, streaming 4K Ultra HD video, and editing photos. Whether it's a notebook, convertible, Chromebook*, All-in-One, mini PC or desktop PC, Intel® Pentium® and Celeron® processor-based PCs offer reliable performance at an affordable price for value-oriented buyers. With 2 to 4 cores and clockrates of up to 3.7 GHz this processor offers a wide field of applications in the entry-level



Intel® Core™ Processors

13th Generation - Beyond performance

The 13th Gen Intel® Core desktop processors deliver the next generation of breakthrough core performance. Now with up to 24 cores (8 Performance-cores and 16 Efficient-cores) and up to 32 threads, plus Performancecores are capable of reaching 5.8 GHz with Intel® Thermal Velocity Boost to elevate performance. Intel® Turbo Boost Max Technology 3.07 further strengthens lightly threaded performance by identifying the best-performing Performance-cores. Meanwhile, additional E-cores enable an increase in Intel® Smart Cache (L3) for more efficient processing of larger data sets and better performance. The P-core and E-core L2 cache has also increased compared to the previous generation of Intel® processors, minimizing the amount of time spent swapping data between cache and memory to speed up your workflow. Unleash the power of next-level performance with the 13th Gen Intel® Core desktop processor advantage.

Features

- Performance-core (P-core)
- Efficient-core (E-core)
- Performance Hybrid Architecture
- Intel® Thread Director
- PCle 5.0 up to 16 Lanes
- Up to DDR5 5600 MT/s
- L3 and L2 Cache

14th Generation – Powerful Real-World CPU performance

The release of Intel's Core 14th Gen desktop stack gives businesses across various vertical markets and/or mainstream PC users further options to experience the performance of Intel's latest-gen desktop processors, all while enjoying the well-known Intel platform features. At the edge, Intel Core 14th Gen desktop processors enable powerful AI and compute-intensive workloads with more cores in LGA-socketed packaging. This empowers vertical markets to deliver innovative results more efficiently, safely and effectively. From controlled automation and robotics on the factory floor, detail-rich medical imaging displays to interactive whiteboards in school classrooms. The Intel Core 14th Gen desktop processor lineup offers a processor to meet the unique productivity, writing and gaming needs of various different applications in every price range.

Features

- Broad memory support for DDR4 or DDR5 RAM
- Intel® Smart Cache
- Intel® Extreme Tuning Utility (XTU)
- Improved connectivity (Thunderbolt™ 47, Wi-Fi 7 and 6E, and up to Bluetooth 5.4)
- Intel® Thread Director

Intel[®] RealSense[™] Depth Cameras



Intel® RealSense™ Stereo depth technology brings 3D to devices and machines that only see 2D today. Stereo image sensing technologies use two cameras to calculate depth and enable devices to see, understand, interact with, and learn from their environment. Designed for easy setup and portability, Intel® RealSense™ D400 series cameras feature high depth resolution and include active infrared (IR) stereo with standard or wide field of view.

Туре	D405	D415	D435 / D435i / D435f / D435if	D455 / D457 / D455f / D456			
	0 0		0				
Typical Use Cases	Pick & Place Defect Detection		Collision avoidance / Recognition and Interact	ction / Scanning			
Value	Shortest Range	Mid-Range Walue Mid-Range WFOV/Flexibility (IMU or IR Pass Filter optional)		Longest Range / Matched Depth & RGB FOV			
Ideal Range	7cm to 50 cm	0.5m to 3m	0.3m to 3m	.6m to 6m			
Depth Accuracy2	1.4% at 20cm		2% at 2m	2% at 4m			
Min Z @Max Resolution	Sub-mm @7cm	Min Z ~45cm	Min Z ~28cm	Min Z ~52cm			
Depth Technology	Stereoscopic	Active IR Stereo	Active IR Stereo	Active IR Stereo			
Max Depth Resolution	1280x720 @ 30fps / 640x360 @ 90fps	1280x720 @ 30fps / 840x480 @90fps					
Depth FOV1 HD / Shutter	87° x 58° / Global	65° x 40° / Rolling	87° x	58° / Global			
RGB FOV1 / Shutter	1MP 87° x 58° Global via Left Depth Imager	2MP 69° x 42° Rolling	2MP 69° x 42° Rolling	1MP 90° x 65° Global			
Dimensions (WxHxD mm)	42 x 42 x 22	99 x 23 x 20	90 x 25 x 25 / 90 x 25 x 25 / 90 x 25 x 26 / 90 x 25 x 26	124 x 29 x 26 / 124 x 29 x 36 / 124 x 29 x 27 / 124 x 29 x 2			
Main Components	D401 Depth Module D4 Vision Processor V4	D415 Depth Module D4 Vision Processor	D430 Depth Module D4 Vision Processor	D450 Depth Module D4 Vision Processor V3/V5			
IMU	No	No	Optional (D435i & D435if)	Yes			
Depth Filter	IR Cut	No	IR Pass (D435f & D435if)	No			
IP rate	No	No	No	IP65 (D456 & D457)			
Connectors	USB3 Micro-B		USB-C 3.1 Gen 1	USB-C 3.1 Gen 1 / GMSL FAKRA			
Use Environment			Indoor / Outdoor				

Intel® RealSense™ Depth Modules & Processors

For the integration of Intel® RealSense™ technology into higher volume products, depth modules can offer the best compromise between price and flexibility. Designed for easy system integration, all modules feature an imaging sub-system with stereo sensors. When paired with an Intel® RealSense™ Vision Processor, depth data can be output via USB to any platform.



High Speed Flexi Cables for Intel® RealSense™

Cocom® High Speed Flexi (HSF) cables are used to connect Intel® RealSense™ D4xx Depth Modules to the Vision Processor Boards. The wide variety of Cocom's HSF cable portfolio enables easy and flexible system integration of Intel® RealSense D4xx Series products, according to your specific product requirements.







Vision Hardware

Intel® Arc™ Pro A-Series Graphics



Introducing the professional range of GPUs from Intel: the Intel Arc Pro A-series graphics. With built-in ray tracing hardware, graphics acceleration, and machine learning capabilities, Intel Arc graphics unites fluid viewports, the latest in visual technologies, and rich content creation across mobile and desktop form factors.

Туре	ype Intel Arc Pro A40 GPU		Intel Arc Pro A60 GPU		
Peak FP32 Throughput	Up to 5.02 TFLOPs	Up to 5.02 TFLOPs	Up to 10.04 TFLOPs		
Xe-Cores	8	8	16		
Ray Tracing Units	8	8	16		
Memory	6GB GDDR6	6GB GDDR6	12GB GDDR6		
Display Output	4x mini-DP 2.0	4x mini-DP 2.0	4x DP 2.0		
PCIe Support	Gen 4.0 x8, Gen 3.0 compatible	Gen 4.0 x8, Gen 3.0 compatible	Gen 4.0 x16, Gen 3.0 compatible		
Form Factor	Single Slot	Dual Slot	Single Slot		
Power Consumption	50 W (Peak Power)	75 W (Peak Power)	130 W (Peak Power)		

Artificial Intelligence Vision Accelerator Cards

Vision hardware is popular. Without difficulty it provides a wide range of information which can be extracted. What appears simple on the one hand can be difficult to manage on the other hand when it comes to requirements like:

A minimum of processing time and power consumption when thinking of edge applications Possibility to deal with huge amounts of data and scale with different workloads

Maximum precision in image recognition is like to find a needle in the haystack

All cards are based on Intel Movidius Myriad X and Google Coral Edge Cards are designed to run pretrained models (inference).

Туре	CRL-G18U-P3DF	CRL-G116U-P3DF
	00	00
Chipset	8x Google® Coral Edge	16x Google® Coral Edge
Formfactor	PCIe 3.0 x16 (M.2)	PCIe 3.0 x16 (M.2)
Dimensions	42 x 126 x 186 mm	42 x 126 x 186 mm
Operating Temp.	0 to +55 °C	0 to +55 °C
Power Consumption	~ 36 W	~ 52 W

ADVANTECH

Туре	VEGA-320	VEGA-330	VEGA-340-04A1	VEGA-340-08A1
			C	
Chipset	1x Intel® Myriad™ X	2x Intel® Myriad™ X	4x Intel® Myriad™ X	8x Intel® Myriad™ X
Formfactor	M.2 2230 (A+E Key)	miniPCle 2.0 x1	PCIe 2.0 x4	PCIe 2.0 x4
Dimensions	22 x 30 mm	30 x 51 mm	171 x 69 mm	171 x 69 mm
Operating Temp.	-20 to +60 °C	-20 to +55 °C	-20 to +60 °C	-20 to +60 °C
Power Consumption	~ 3.8 W	~ 7.6 W	~ 6.7 W	~ 9.6 W

Intel® 1/2.5/10/25/40/100 GbE Ethernet Adapters



The Intel® Ethernet 800 Series with flexible Ethernet port configuration supports different link modes and speeds, includes powerful capabilities to accelerate network performance, and delivers workload-optimized performance and consistent application performance for latency-sensitive workloads. Move data faster with Intel® Ethernet 800 Series with throughput up to 100Gb/s.

Features

- Supports multiple port speeds with a single architecture: 100/50/25/10/1GbE
- Application Device Queues (ADQ)
- Dynamic Device Personalization (DDP)
- Enhanced Data Plane Development Kit (DPDK)
- iWARP and RoCEv2 Remote Direct Memory Access (RDMA)
- Intel® Ethernet Adaptive Virtual Function (Intel® Ethernet AVF)
- Enhanced server virtualizations: 256 VFs, 768 VSIs
- Optimized Advanced Transmission Scheduler
- Extensive Network protocol support
- IEEE1588/Precision Time Protocol

Intel® Ethernet products are customers' choice for extensive compatibility, performance assurance, broad product selection, and world-wide support.

Boards & Systems | Storage | Displays | Wireless

Overview Intel® Ethernet 800 Series supports up to 100Gb/s throughput for a variety of workloads.

Enterprise

- Broad physical interfaces support, thorough test and validation with ecosystem devices for compatibility
- Extensive Microsoft solution support

Communications

- Flexible Ethernet Port Configuration with link modes supporting different fan-in or fan-out connections
- DDP, with fully programmable pipeline, can add or modify protocols on-demand allowing for fast-paced innovations
- Enhanced DPDK for Network Functions Virtualization acceleration, advanced packet forwarding, and highly efficient packet processing
- IEEE1588 Precision Time Protocol (v1 and v2) with per-packet time stamping

Cloud

- Up to 100Gb/s throughput for diverse workloads in modern data
- Support both iWARP and RoCEv2 RDMA, selectable via software per port for low-latency, high-throughput workloads
- Application Device Queues (ADQ) to increase application predictability, reduce application latency and improve application throughput









Ixxat INpact Multi-Protocol Technology


Ixxat INpact includes the Anybus CompactCom technology with the Anybus NP40 network processor – used within millions of industrial devices globally. The FPGA-based Anybus NP40 network processor provides all functions required to handle the communication between the different Industrial Ethernet and fieldbus networks and the PC-based application. The powerful multi-network approach of the NP40-based Ixxat INpact enables easy connection of PC-based or embedded slave applications to EtherNet/IP, EtherCAT, Powerlink, Modbus TCP, PROFINET IRT, PROFINET IRT Fiber Optic and PROFIBUS. Anybus NP40 provides high performance for real-time applications, making Ixxat INpact the ideal choice for demanding industrial applications.

Supported Protocols and Formats

Protocol /	EtheriNet/IP	Ether CAT	POWERLINK	Modbus	PRI nds	oppo [®]	PROFO®
Interface Format	EtherNet/IP	EtherCAT	Powerlink	Modbus	Profinet IRT	Profinet IRT Fiber Optic	Profibus
Interface name	INpact EIP Slave	INpact ECT Slave	INpact EPL Slave	INpact EIT Slave	INpact PIR Slave	INpact PIRFO Slave	INpact DPV1 Slave
PCIe (standard slot-brackets)	4	4	~	4	~	~	4
PCIe (low-profile slot-brackets)	4	✓	~	4	~	~	~
PCIe Mini	V	~	~	~	~	~	/
M.2	4	V	V	V	✓		V

Uniform Driver Interface for all INpact Cards

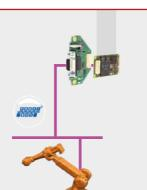






Common VCI Programming Interface









Power Supply - the Heart of the System



Since Rutronik understands its role in the embedded market as a provider of all components that are needed to build an embedded system, power supplies round off our portfolio to meet the demands for one stop sourcing. The field of industrial power supplies is huge and it is the job of an embedded partner to support customers from the beginning of a project to its mass production stage. In the following we are providing an overview of the different fields of power supplies to show our competence and to give our customers an idea what they can expect.

DC/DC Converters

To convert a Single voltage DC power into the ATX voltages for a Mainboard, a DC/DC converter might be the smallest and easiest solution. It can be mounted into small cases and approved together with the whole system. In combination with one of our AC/DC Adapters it could be an interesting solution to drive a mini-ITX board with ATX voltage input with an external PSU to reduce the size of the chassis.

- Wattage: 67W 150W
- Input DC Voltages: 12V
- Output Voltages:
- ATX (+3.3V / +5V / +12V / -12V / 5V Stdby)
- Typical applications: systems without an integrated PSU and the demand for ATX voltages (POS/POI, Digital Signage, Industrial Printer Systems)

To integrate a PSU into a small custom chassis without external converters an ITX solution can fulfill the requirements better than any other solution. It combines the AC input with the ATX output voltages in an efficient way in one solution, suitable in small chassis.

- Wattage: 55W 150W
- Output Voltages:
- ATX (+3,3V / +5V / +12V / -12V / 5V Stdby)

Boards & Systems | Storage | Displays | Wireless

■ Typical applications: systems with the demand for ATX voltages and less on space, where the PSU can't or shouldn't be external (Industrial Printer Systems, Small IPC's, Portables)

Other Open Frame Solutions

The more specific a system solution is designed, the more specific the PSU has to be. To cut down the costs for a fully custom design for an AC/DC converter, we offer a broad range of open frame solutions in 2" by 4" and smaller, with or without a metal case around. Many solutions are also available for the medical market.

- Wattage: 25W 1.100W
- Output Single DC Voltages: diverse from 3.3V to 48V
- Output Multi DC Voltages: diverse from 3.3V to 48V in dual or triple voltage designs
- Typical applications: custom system designs with integrated PSU to drive Boards and peripheral components, like TFT's, thermal printers or FAN's (Medical Systems, Industrial, Automation, Gaming, Specific Systems with demand for DC voltages)

Open Frame Solutions

When it comes to specific custom chassis designs or voltage combinations, it can't be served from one of the former shown standards, an Open Frame PSU could be the best solution compared to a complete separate and fully custom designed PSU. The field of available solutions is various and there are many different combinations between AC or DC input and DC output possible. To give an idea about this area of PSU solutions we show in the following only the big range in general. To find the best compromise between size, power and availability, we support you in your projects as detailed as possible.





Storage & Memories – Linecard

Rutronik offers hard disks, flash memory, DRAM modules and optical drives in all technologies and sizes which are explicitly suitable for industrial applications. Hard disks still remain a popular medium for storing data securely for long periods. However, flash-based memory solutions are the first choice for applications which are exposed to stronger vibrations or shocks. A number of factors determine selection of the appropriate memory.

Suppliers













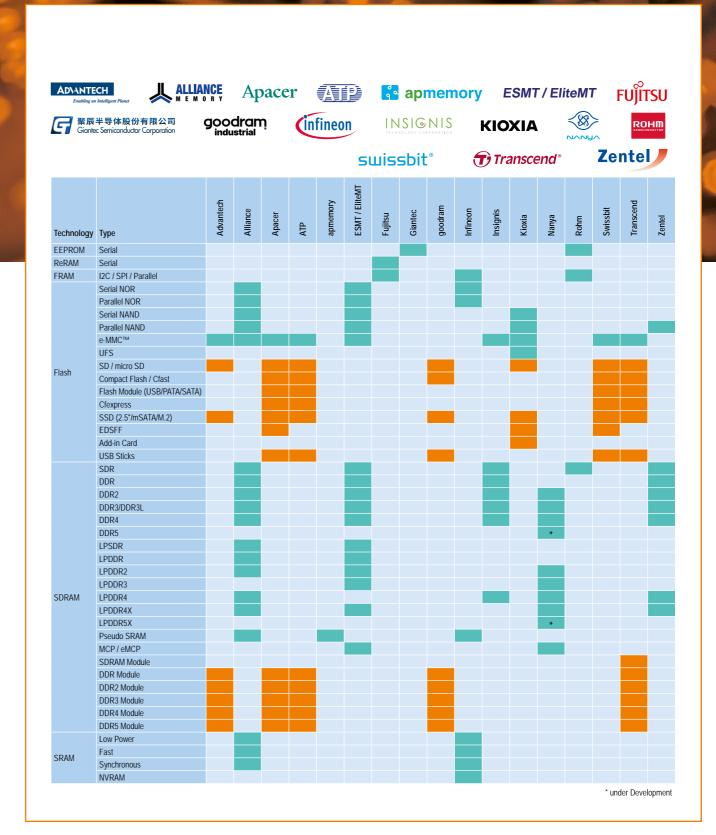




Storage

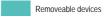
	Advantech	Apacer	ATP	GoodRam	KIOXIA	Swissbit	Teac	Toshiba	Transcend
Memory Modules									
DDR1				•					-
DDR2		•	•	•					-
DDR3		•	•	•					-
DDR4	•	•	•	•					-
DDR5		•	•	•					-
Flash-Memory									
SD/microSD		•	•	•	•	•			-
Compact-Flash		•				•			•
CFast	•	•	•	•		•			•
CFexpress		•	•	•		•			•
Flash-Module (USB/PATA/SATA)		•	•			•			•
USB-Sticks		•	•	•		•			•
SSD 2.5"		•	•		•	•			•
mSATA	•	•	•	•	•	•			•
M.2		•	•	•	•	•			•
Add-in Card (AiC)					•				
U.2 SSD		•	•		•				•
U.3 SSD		•			•				
EDSFF		•	•		•	•			
Hard Disc Drive									
2.5"								•	
3.5"								•	
extern USB								•	•
Optical Drives									
CD-Drives for Audio/CE							•		
DVD-Drives							•		
BluRay-Drives							•		
Medical Recorder							•		
Accessories									













Apacer

Founded in 1997 Headquartered in Taiwan Offices in 6 countries 580+ employees worldwide Production in own manufactory ISO 9001, ISO 14001, OHSAS 18001, IECQ CQ080000



Apacer – Industrial Memory Solutions

Apacer Technology offers a wide range of industrial SSDs, digital consumer products, and memory modules. With its strong R&D, design, manufacturing, and marketing, the company has become a leading global manufacturer in the industry. Apacer is devoted to implementing our core value "Becoming Better Partners" and continually creates innovative, diversified storage solutions and hardware/software integration services for various industries.

Storage Technologies - Overview



M.2 SSD



1.8" / 2.5" SSD



mSATA/mSATA mini





eMMC

micro SDXC (WT)



Apacer **CF**ast Industrial SH250-CFast





SDXC 128 GB

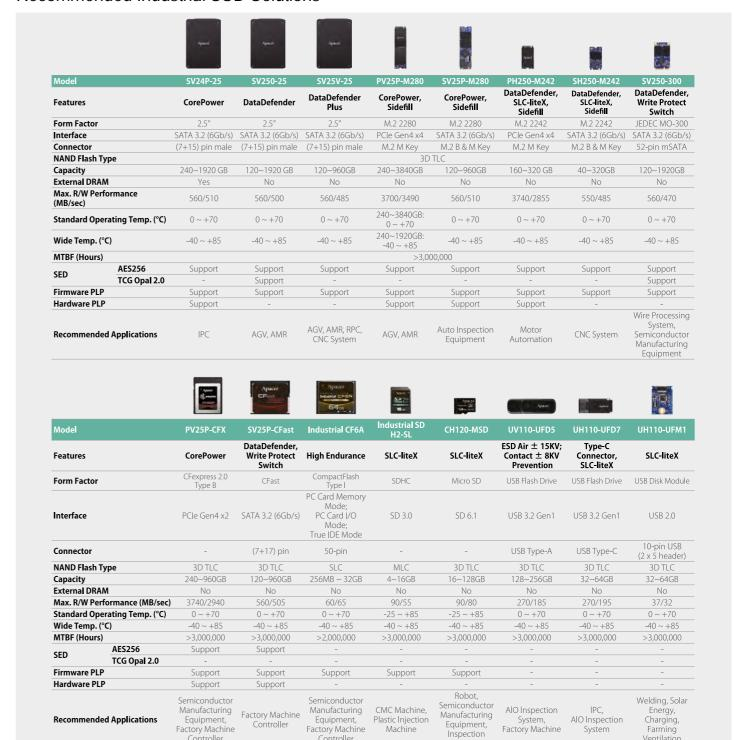
DDR2







Recommended Industrial SSD Solutions



Recommended Industrial DRAM Solutions

	THE RELEASE DESCRIPTION OF THE PERSON OF THE	m CC	April 19	THE REAL PROPERTY.	- FEET W.	- ME 10 CO		- FREE 10 (S)
Module Type	UDIMM	SODIMM	ECC UDIMM	ECC SODIMM	UDIMM	SODIMM	ECC UDIMM	ECC SODIMM
Memory Technology	DDR4	DDR4	DDR4	DDR4	DDR5	DDR5	DDR5	DDR5
Frequency		2133/2400/26	666/2933/3200			4800	/5600	
Density	2GB/4GB/8GI	B/16GB/32GB	4GB/8GB/1	16GB/32GB	8GB / 160	GB / 32GB	16GB ,	/ 32GB
Voltage	1.2v	1.2v	1.2v	1.2v	1.1V	1.1V	1.1V	1.1V
Pin Count	288-Pin	260-Pin	288-Pin	260-Pin	288-Pin	262-Pin	288-Pin	262-Pin
Width	64-Bit	64-Bit	72-Bit	72-Bit	64-Bit	64-Bit	72-Bit	72-Bit
PCB Height	1.23"	1.18"	1.23"	1.18"	1.23"	1.18"	1.23"	1.18"
Operating / Wide Temperature. (°C)	TC= 0 to 85 / -40 to 85	TC= 0 to 85 / -40 to 85	TC= 0 to 85 / -40 to 85	TC= 0 to 85 / -40 to 85	TC= 0 to 85 / -40 to 85	TC= 0 to 85 / -40 to 85	TC= 0 to 85 / -40 to 85	TC= 0 to 85 / -40 to 85
Value-added Technology		¥ *	30µ Julian Julia	Lider 1 Page Associate * * *	30µ	XX SOUTH	30µ Ji Galifron Sand Union	i Summer Summer Name Name Name Name Name Name Name Name





swissbit[®]



MADE IN GERMANY

Certificates:

IATF 16949 - ISO 9001 - ISO 14001 - ISO 27001 - ISO 50001

Swissbit – Reliable Storage & Embedded IoT Solutions

Data is the fuel of the future and is driving global growth and change. As trusted partner Swissbit empowers the digital and connected world by reliably storing and protecting data in industrial, security and IoT applications. As a leader in industrial storage and embedded IoT (Internet of Things) solutions, Swissbit develops and manufactures true industrial storage and security products "Made in Germany" with long-term availability, high reliability, custom optimization and low total cost of ownership.

Product Categories



2.5" SATA SSD



















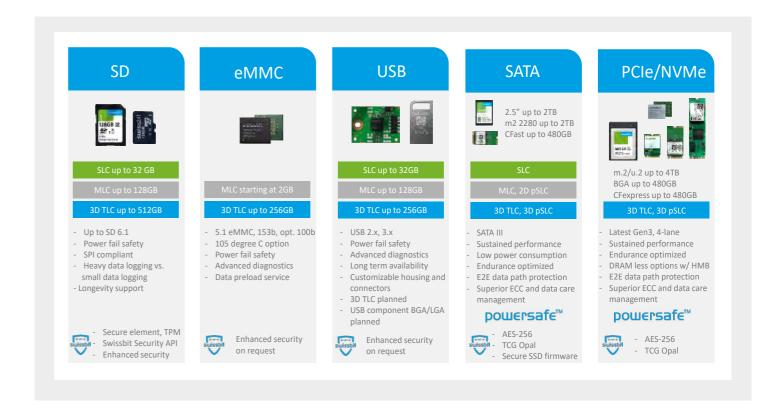




Swissbit 3D NAND Products



OEM's of various industries require a variety of memory and storage solutions. In contrast to typical consumer devices, Swissbit's embedded memory and storage solutions are designed for highest reliability under extreme environmental conditions. They come with a large feature set tailored to the demands of the industrial, automotive, and Netcom markets and with our commitment to longterm availability. Swissbit's embedded memory and storage solutions portfolio covers all relevant interfaces and form factors including SD and microSD memory cards, CompactFlash™ and CFast™ cards, 2.5" SATA SSDs, SLIM SATA and mSATA SSDs, M.2 in SATA and PCIe NVMe, USB Flash Drives (UFD) and modules. Our sophisticated flash handling algorithms optimize performance and life of the SLC, MLC and 3D NAND flash used in our products.



Swissbit Security Products

Swissbit offers unique hardware security for reliably protecting data and devices. Swissbit's modular security products are based on standard interfaces and offer system manufacturers a range of hard-ware-based cyber security solutions for the protection of data and devices. Security products are variations of storage products with various security features. The security product series in USB, microSD, and SD form factors address the growing demand for mobile, portable and industrial security. They offer unique hardware security which is very suitable for retrofit and updates in the field.





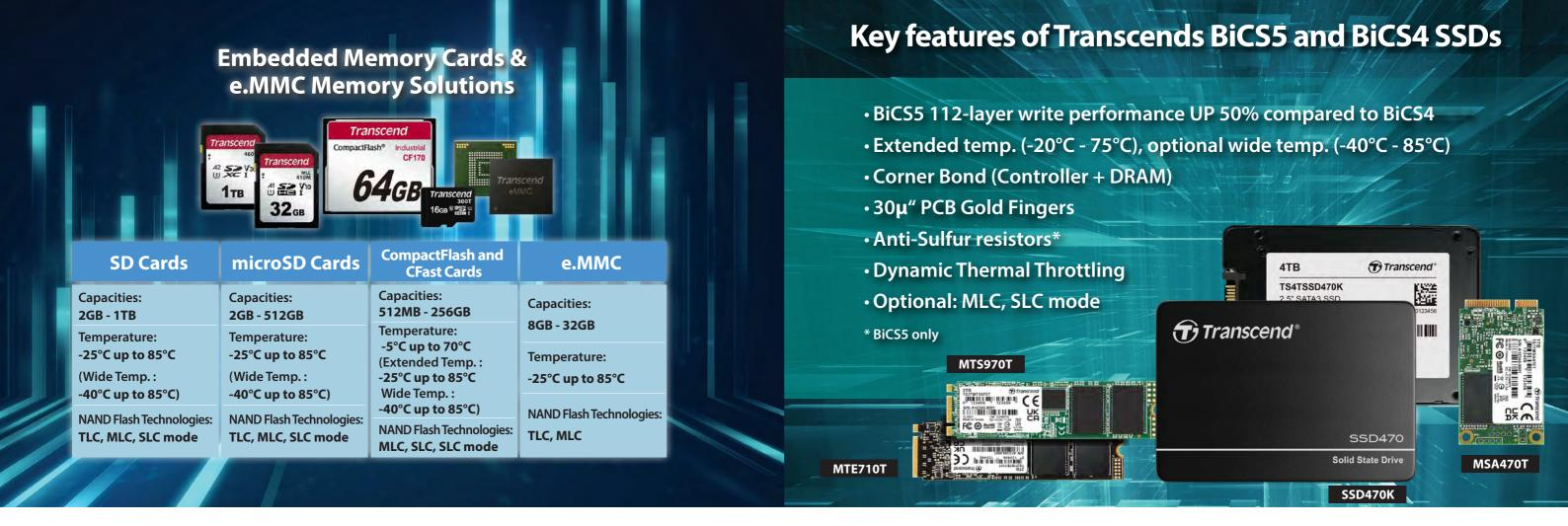


swissbit









Transcend - Good Memories Start Here



Transcend Information Inc. was founded 1988 by Peter Shu. It is headquartered in Taipei, Taiwan. Today, Transcend has become a leading global brand of digital storage, multimedia and industrial products with 13 offices worldwide. All products are designed, developed, manufactured, tested and sold inhouse. Highest quality, professional service and the ability to quickly respond to the market's changing needs are the main focus of the company.

Complete Product Portfolio

Our Products Fulfill All Your Storage Needs









DRAM Modules



Wide Temperature (-40 to 95 Grad)	Server / Workstations	Standard	Low Profile
,	DRAM Gen	eration	
DDR4, DDR3(L), DDR2	DDR5, DDR4, DDR3(L), DDR2	DDR5, DDR4, DDR3(L), DDR2	DDR4, DDR3(L), DDR2
	Modul T	уре	
U-DIMM	ECC-DIMM	U-DIMM	U-DIMM
SO-DIMM	ECC SO-DIMM	SO-DIMM	ECC DIMM
ECC-DIMM	R-DIMM		R-DIMM
ECC SO-DIMM			
	Freque	псу	
DDR4: 3200, 2666, 2400, 2133	DDR5: 4800	DDR5: 4800	DDR4: 3200, 2666, 2400, 2133
DDR3(L): 1866, 1600, 1333	DDR4: 3200, 2666, 2400, 2133	DDR4: 3200, 2666, 2400, 2133	DDR3(L): 1600, 1333
DDR2: 800, 667	DDR3(L): 1866, 1600, 1333	DDR3(L): 1866, 1600, 1333, 1066	
	DDR2: 800, 667, 400	DDR2: 800, 667, 533	





Solid State Drives



www.rutronik.com/EMBEDDED

KIOXIA Europe GmbH (formerly Toshiba Memory Europe GmbH) is the European subsidiary of KIOXIA Corporation, a leading worldwide supplier of flash memory, solid state drives (SSDs) and software solutions. We are uniquely positioned with our broad product range to enable our customers to really drive their storage transformation. By working together with our customers across all growing markets like mobile, edge, cloud, data center and automotive, we provide our leading memory technology and are able to help accelerate the development of transformational solutions that really add value to end-users, creating new ways for them to interact and benefit from this technology, and create uplifting experiences that ultimately help to change the world.

Data Center SSDs

Leveraging state-of-the-art BiCS FLASH ™ 3D flash memory with in-house designed controllers and firmware, KIOXIA data center SSDs are designed for cloud-based applications running on scale-out cloud and traditional server deployments. These data center SSDs are optimized for a balance of performance, low latency and data protection, and provide power loss protection (PLP) to safeguard data in case of unexpected power loss.



PCle® / NVMe™ SSD







CD8P Series PCle® / NVMe™ SSD

XD7P Series PCIe® / NVMe™ SSD

KIOXIA CD8 Series

Based on BiCS FLASH™ generation 5, the CD8 Series of PCle® 4.0 (Gen4 x4) / NVMe™ SSDs is available in a 2.5-inch (15 mm thickness) form factor with capacities up to 15.36 TR and security options.

		PD Interface				Performa	nce (up to)		Typical		
Model Number	DWPD		Form Factor	User Capacity (GB)		al (128 KiB) B/s)	Random (4 KiB) (KIOPS)		Power Consumption	Operating Temperature (°C)	Dimensions T/W/L (mm)
				(3.2)	Read	Write	Read	Write	(W)	(- /	()
KCD81VUG12T8				12,800	6,600	6,000	1,050	380	20	0 to 74	
KCD81VUG6T40			2.5-inch	6,400		380	19		15.0 /		
KCD81VUG3T20	3	PCIe® Gen4 x4	(15 mm	3,200 1,600		3,800	4.050	1,250	14	0 to 75	69.85 /
KCD81VUG1T60			thickness)		7,200	3,500	1,250	310	13	0 to 75	100.45
KCD81VUG800G				800		1,800	1,000	160	11		
KCD81RUG15T3				15,360	6,600	0.000	1,050	195	20	0 to 74	
KCD81RUG7T68			2.5-inch	7,680	7,100	6,000	1,150	200	19		15.0 /
KCD81RUG3T84	1	PCIe® Gen4 x4	(15 mm	3,840		3,800	4.050	195	14	04-75	69.85 /
KCD81RUG1T92			thickness)	1,920	7,200	3,500	1,250	150	13	0 to 75	100.45
KCD81RUG960G				960		1,800	1,000	1,000 80			

KIOXIA XD7P Series

Based on BiCS FLASH™ generation 5, the XD7P Series of PCle® 5.0 (Gen4 x4) / NVMe™ SSDs is in E1.S (9.5 mm and 15 mm thickness) form factor with capacities up to 7.68 TB. These SSDs feature Power Loss Protection (PLP) and offer a range of security/encryption options.

						Performa	nce (up to)	Typical			
Model Number	DWPD	Interface	Form Factor	User Capacity (GB)	Capacity Sequential		equential (128 KiB) Randon (MB/s) (KIC		Power Consumption	Operating Temperature (°C)	Dimensions T/W/L (mm)
			(0.5)	Read Write		Read	Write	(W)	(3)	(111111)	
KXDZ1RJJ7T68			E1.S	7,680		4.800	1,550	200	20		9.5 /
KXDZ1RJJ3T84	1	PCle® Gen4 x4	(9.5 mm	3,840	7,200	4,000	1,650	180	20	0 to 75	33.75 /
KXDZ1RJJ1T92			thickness)	1,920		3,100	1,500	95	16		118.75
KXDZ1RJ97T68			E1.S	7,680		4,800	1,550	200	20		15.0 /
KXDZ1RJ93T84	1	PCle® Gen4 x4	(15 mm	3,840	7,200	4,600	1,650	180	20	0 to 75	33.75 /
KXDZ1RJ91T92			thickness)	1,920	1,920		1,500	95	16		118.75



Enterprise SSDs

Leveraging state-of-the-art BiCS FLASH ™ 3D flash memory with in-house designed controllers and firmware, KIOXIA enterprise SSDs optimize high performance, endurance and reliability to run mission critical applications in enterprise data center environments. To meet the demands of highly transactional and high-bandwidth workloads, these SSDs feature high levels of performance and data protection with power-loss-protection (PLP). KIOXIA enterprise SSDs offer a range of security options designed for business critical data storage.



KIOXIA PM7 2.5-inch

PM7 Series SAS SSD

KIOXIA CM7 Series

Based on BiCS FLASH™ generation 5, the CM7 Series of dual-port PCle® 5.0/ NVMe™ SSDs is available in 2.5-inch and E3.S form factor with capacities up to 30.72 TB. These SSDs feature Power Loss Protection (PLP) and offer a range of security/encryption options.

PCle® / NVMe™ SSD

						Performar	nce (up to)		Typical		
Model Number	DWPD	Interface	Form Factor	User Capacity (GB)	acity Sequential (128 KIB)		Random (4 KiB) (KIOPS)		Power Consumption	Operating Temperature (°C)	Dimensions T / W / L (mm)
				(05)	Read	Write	Read	Write	(W)	(0)	(11111)
KCMY1VUG12T8				12,800		7,000	2,400	550		0.4- 70	
KCMY1VUG6T40	_	PCle® Gen5	0.5 :	6,400	44.000	0.750	2,450	550	25	0 to 73	15.0 /
KCMY1VUG3T20	3	single x4, dual x2	2.5-inch	3,200	14,000	6,750	2,700	600		0 to 76	69.85 / 100.45
KCMY1VUG1T60				1,600 3,500 2,000 310		22	0 10 76				
KCM71VJE12T8				12,800	13,000	5,300	2,000	470	25	0 to 73	7.5 / 76.0 /
KCM71VJE6T40	3	PCIe® Gen5	E3.S	6,400		6,750	2,450	550	25		
KCM71VJE3T20	3	single x4, dual x2	E3.5	3,200 14,000	14,000	2,700	600	24	0 to 76	112.75	
KCM71VJE1T60				1,600		3,500	2,000	310	21		
KCMY1RUG30T7				30,720 10,000	4,900	1,600	150		0 to 72		
KCMY1RUG15T3				15,360		7,000	2,400	300	25	0 to 73	15.0 /
KCMY1RUG7T68	1	PCle® Gen5 single x4, dual x2	2.5-inch	7,680	14.000	6.750	2,450	300	25	01073	69.85 /
KCMY1RUG3T84		9 * ,		3,840	14,000	0,750	2,700	310		0 to 76	100.45
KCMY1RUG1T92				1,920		3,500	2,000	155	22	0 10 76	
KCM71RJE15T3				15,360	13,000	5,300	2,000	260	25	0 to 73	
KCM71RJE7T68		PCle® Gen5 single x4, dual x2	E3.S	7,680		6.750	2,450	300	25		7.5 /
KCM71RJE3T84	'		E3.5	3,840	14,000	6,750	2,700	310	24	0 to 76	76.0 / 112.75
KCM71RJE1T92				1,920		3,500	2,000	155	21		

KIOXIA PM7 Series


Based on BiCS FLASH™ generation 5, the PM7 Series of dual-port 24G SAS SSDs is available in a 2.5-inch form factor with capacities up to 30.72 TB. These SSDs feature Power Loss Protection (PLP) and offer a range of security/encryption options.

					Performar	nce (up to)	Power				
Model Number	DWPD	Interface	Form Factor	User Capacity (GB)		ll (128 KiB) B/s)	Random (4 KiB) (KIOPS)		Consumption Mode	Operating Temperature (°C)	Dimensions T/W/L (mm)
				(45)	Read	Write	Read	Write	(W)	(0)	(11111)
KPM71VUG12T8				12,800	,400	4.400		330			
KPM71VUG6T40		SAS-4	2.5-inch	6,400		4,100	720	355	9/12/14/18	0 to 70	15.0 /
KPM71VUG6T40	3	Narrow Single Narrow Dual	2.5-111011	3,200	4,200	3,650	720	340	3/12/14/10		69.85 / 100.45
KPM71VUG1T60				1,600		3,400		320			
KPM71RUG30T7				30,720	4,150	3,200		80			
KPM71RUG15T3		SAS-4		15,360		4.400		160			15.0 /
KPM71RUG7T68	1	Narrow Single	2.5-inch	7,680	4.000	4,100	720	175	9/12/14/18	0 to 70	69.85 /
KPM71RUG3T84		Narrow Dual		3,840	4,200	3,650		155			100.45
KPM71RUG1T92				1,920		3,400		155			





premium quality is blue





Flash Memory

DRAM Memory Modules

SSD Drives

Goodram Industrial - About the Brand

Goodram Industrial is owned by Wilk Elektronik SA - a Polish memory manufacturer and distributor with over 30 years of experience in the memory business. Known for its strict quality policy, flexibility and post-sales support, Wilk Elektronik SA is the only European memory manufacturer with its own laboratory, R&D department, state-of-the-art production site, test field and support team. The industrial brand was created out of the need to create reliable and durable memory products for advanced technologies. It includes a series of memory cards, USB, SSD and memory modules, used in internal and external industrial applications, often operating in extreme environmental conditions. The manufacturer provides customized memory for customers, in line with their expectations and meeting the technical requirements. Finished products go hand in hand with service and technical support for business partners.

Applications of Industrial Solutions

- Industrial computers
- Home automation
- Point-of-sale (POS)
- Internet of Things (IoT)
- Industrial computing
- Video security systems
- Industrial automation ■ Wireless systems
- Public communication

Human-machine interfaces

www.rutronik.com/EMBEDDED

Flash Memory

NAND Flash-based memory devices are a distinct group of products with a range of different interfaces and applications. Depending on the type of NAND used, products vary in durability, speed and capacity. However, all are equipped with advanced mechanisms to ensure data integrity. Goodram Industrial offers a wide range of flash products such as CFast, CFexpress, microSD/SD, eMMC and USB flash drives.

CFast Cards

are compatible with PCMCIAI or II standards with a SATA interface. Functionally compatible with typical SATA SSD controllers, the card's controller offers low power consumption and data transfer speeds of up to 550 MB/s. Other features include S.M.A.R.T., advanced power management and DRAM capture. CFast is available with 3D TLC, 3D pSLC, MLC, pSLC and SLC NAND, and capacity depends on the technology used.

CFexpress Cards

are currently the newest solution supported by Compact Flash Association, which is capable of to fulfill the most rigid demands of industrial customer. By offering excellent performance and wide compatibility, Goodram's CFexpress[™] Type B Card also provides a wide range of capacities available for users. In addition, industrial-grade CFexpress™ cards are available for any applications under rigorous environmental conditions including extensive temperature, shock and vibration.

MicroSD and SD Cards

are available in three capacity standards: SDSC, SDHC and SDXC and with a bus to UHS-I. The small footprint, low power consumption, wide range of available capacities and wide selection of NAND types (3D TLC, 3D pSLC, MLC, pSLC and SLC) make microSD and SD cards a solution for many industrial designers.

USB Flash Drives

are available in a variety of form factors and with a wide choice of NAND types (3D TLC, MLC, pSLC, SLC). With the USB 3.2 gen 1 interface backward compatible with USB 2.0 and USB 1.1, these devices are widely adopted and used as storage media for operating systems, data and application keys.

DRAM Memory Modules

Goodram Industrial offers modules from the newest DDR5 to early DDR1 generation. Our industrial series includes DIMMs or SODIMMs, and optionally additional features such as ECC, extended temperature range and fixed bill of materials. During the production process all DRAM memory modules are tested in motherboards using our state-of-art testing software, ensuring 100% of modules leaving our production line are working.

Туре	DDR1	DDR2	DDR3	DDR4	DDR5						
Form Factors	184-pin DIMM 200-pin SO-DIMM	240-pin DIMM 200-pin SO-DIMM	· · · · · · · · · · · · · · · · · · ·								
Capacity	128 MB to 1024 MB	128 MB to 2048 MB	1 GB to 8 GB	4 GB to 32 GB	8 GB to 32 GB						
Peak Transfer Rate (MB/s)	Up to 3,200 (400 MHz)	Up to 6,400 (800 MHz)	p to 6,400 (800 MHz) Up to 14,900 (1,866 MHz) Up to 25,600 (3,200 MHz) Up to 51,200 (6,400 MHz)								
Voltage (V)	2.5	1.8	1.5/1.35	1.2	1.1						
ECC option	No		Yes								
Operating Temp. (°C)	Standard grade: 0 to 70 Industrial grade: -40 to 85		Standard grade: 0 ÷ 85 Industrial grade: -40 to 85								
Storage Temp. (°C)				-40 to 100							
Key Features & Options		Power Management IC. On-Die ECC. Dual 32-Bit Subchar Single/Double Rank configuration. 100% functional tests. testing. Build from major IC grades. Long lifetime project support. FIX BOM option. PCN and EOL notification. PCN and EOL notification. PCN and EOL notification.									

SSD Drives

Solid State Drives for industrial usage are available in all mainstream form factors like 2.5", mSATA and M.2 SATA / NVMe. This wide choice makes it much easier to match the right drive to the target application.

Core Features

- Extended temperature range
- PCN and EOL management
- High quality products Fixed Bill of Material
- Long term support

2.5" SATA

is the most common form factor of Solid State Drives. All SSDs can be configured with 3D TLC, 3D pSLC, MLC, pSLC and SLC NAND Flash. They provide up to 550 MB/s of fast data transfer, low power consumption and advanced power management modes. It is an optimal for both desktop and TA port. mobile applications.

SSD mSATA

is a type of Flash memory that can be installed directly on the motherboard, occupying a small amount of space - it is 80% smaller than the 2.5". Compatibility with the SATA I, II and III standards means that these devices can be installed in any device having an mSA-

is another type of SSD with SATA or NVMe interface. M.2 SATA SSD can be installed directly onto motherboard. It can be configured with 3D TLC, MLC, pSLC and SLC NAND and PCBA can be delivered in two sizes: 42 x 22 mm and 80 x 22 mm. Small footprint, lack of moving parts and low power consumption make M.2 SATA SSD a great solution for mobile applications. Other form factors (2230, 2260, 22110) available upon request.





HD Medical Video Recorder



RUTRONIK IT ELECTRONICS



Based on many years of experience and product knowledge of medical imaging and recording, TEAC introduces the UR-4MD and UR-50BD, the solution for undiluted high-definition medical recording.

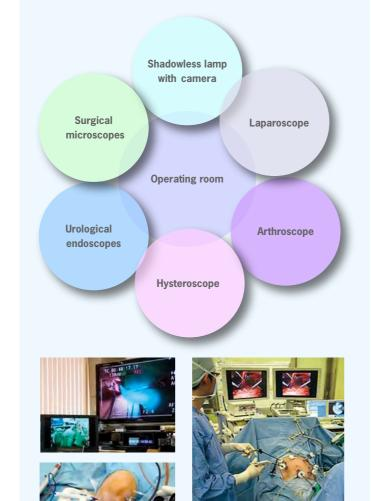
Excellent quality recording provided by TEAC UR-4MD and UR-50BD maximizes the efficiency of studies.





UR-4MD

- Intuitive & Easy to Use
- Auto-sensing detects I/O & Video Resolution "automatically"
- Wide range of recording resolutions
- 640x480~1920x1080 (30Hz/29.97Hz): Undiluted recoding resolution
- 1920x1200 (Resize to 1728x1080): Supported Input resolution
- Multiple HD & SD inputs/outputs (SDI, DVI-D, S-Video and Composite)
- Simultaneous recording to multiple media (up to 2 External USB drives & 1 Internal HD)
- Networking (FTP & CIFS) RJ45 10/100/1000 Ethernet
- Remote control, Foot-switch, Card/Barcode reader and Keyboard (Optional)
- Compliance with Medical Standards







Computer Systems and Computer Parts. All from one single source.

Rutronik IT Electronics offers all components required to build PCs and Data Centers, as well as complete systems ranging from business or gaming PCs to complete servers and many more. For IT system integrators and resellers, Rutronik IT Electronics offers an extensive range of products from carefully selected manufacturers and comprehensive advice on which components and/or systems are best suited for the intended application.



Data Center | Server | Enterprise

Components:

- Motherboards
- Processors
- Accessories / Chassis
- Hard Disk Drives
- Solid State Drives
- DRAM modules
- Power supplies



Systems:

- Single-node rack servers
- GPU Servers
- Tower Server
- Short-depth Server
- Multi-node/high-density Server
- Cloud systems
- CG Communications Servers





Business | Office

Components:

- Motherboards
- Processors
- Power supplies
- Displays







Systems:

- Desktop PCs / Mini PCs
- Mobile PCs / Laptops
- Panel PCs / Tablets





Gaming | Consumer

Components:

- Motherboards
- Processors
- Storage (SSDs/DRAM)
- Graphic Cards



Systems:

- Desktop PCs
- Mini PCs
- Mobile PCs
- Laptops





Rutronik IT Electronics builds on a strong network of certified partners with Intel at its center as its main strategic partner. This allows Rutronik to both respond quickly to specific customer demand as well as always offer the latest generation of technology.



































Boards & Systems | Storage | Displays | Wireless



Displays & Monitors – Linecard

For up-to-date HMI solutions, RUTRONIK EMBEDDED offers all types of TFT & LCD displays with separate or integrated touch function in all technologies. These include high-end and low-cost models, displays for indoor and outdoor use with excellent clarity of display even in direct sunlight, expanded temperature range and a high degree of robustness. The sizes range from diagonals of 0.9 to 90 inches for active TFT and many different passive LCD solutions. In addition semi and full customization is possible.

Suppliers

DMC Co., Ltd.







































TFTs

	4D Systems	Advantech	Alphadisplay	Displaytech	DLC	Ecount	Holitech	Mimo Monitors	Powertip	Raystar	Sharp / NEC	Tianma	URT	Yeebo
1,5" - 2,4" Diagonals	-			-	-		-		-	-		-	-	-
2,5" - 3,4" Diagonals	•			-	•		•		•	•		•	•	-
3,5" - 5,7" Diagonals	•			-	•		•		•	•		•	•	-
5,7" - 7,0" Diagonals	•			-	•		•	•	•	•		•	•	-
8,4" - 15,0" Diagonals	•				•		•	•	•	•		•	•	-
15,1" - 21,3" Diagonals			•		•		•	•				•	•	
21,4" - 42" Diagonals		-	-		•	-	•	-			-	-	-	
42" - 65" Diagonals		•	-			-	•				•			

Passive Displays

	4D Systems	Advantech	Displaytech	DLC	Holitech	Powertip	Raystar	Seekink	Tianma	URT	Varitronix	Yeebo
Character- and Graphic Module			•	•	•	•	•		•	•	•	•
Customized Module / Panel			•						•	•	•	•
OLED	•			•			•			•		•
ePaper		•						•				
Turn Key Solutions	•		•	•	•	•			•	•	•	•

Open Frames

incl. Controller, Cable, PowerSupply

	Advantech	Alphadisplay	Mimo Monitors
7" - 32"	•	•	•
37" - 82"	•	•	

Smart Panels

	4D Systems	Alphadisplay	Displaytech	Mimo Monitors	Powertip	Raystar	URT
0,96" - 1,8" Diagonals					•		
1,8" - 7" Diagonals							
7" - 15" Diagonals	•						
15" - 19" Diagonals		•		•	•		
High Bright Versions							

Special TFT Applications

	4D Systems	■ DLC	Holitech	Mimo Monitors	Powertip	Tianma	URT	Yeebo
Brightness >= 500 cd/m²	-	•	-		-	-		•
Enhanced Temperature Range		•	-		-	-		•
Rough Environment					-		-	•

Monitors & LED Walls

	4D Systems	Advantech	Alphadisplay	Asus	DFI	Ecount	Holitech	Mimo Monitors	Sharp / NEC
Professional Monitor				•		•		-	•
Gaming Monitor			•	•		•			
USB Monitor / Tablet								•	
Bar Type						•	•		
Open Frame Display	•	•	•		•	•		•	
Collaborative Solutions									•
Beamer									•
LED Walls/Panels									•

Touch-Screen Panels & Controllers

	DLC	DMC	Hantouch	Higgstec	Holitech
Four+five wire resistive Touch Panel	•	•	-	-	•
Surface Wave Touch Panel			-	•	
Capacitive Touch Panel				-	
Infrared Touch Panel			•	•	



Display & Monitoring Accessories


Elgro-Technology	ES&S	Mimo Monitors	Pfoh	Power Systems	Powertip	Sharp / NEC	Tianma	URT	Vogel´s	Wammes & Partner Solution partner	Yeebo
	•	•	•								
	•		•								
				•							
					•		•	•			•
										•	
						•					
						•					
•											
											Elgro-Tec Elgro-Tec Elgro-Tec Elgro-Tec Elgro-Tec Elgro-Tec Elgro-Tec Inama URT URT Vogel's Solution g





Boards & Systems | Storage | Displays | Wireless

TIANMA







TFT Technology by Tianma

Standard Industrial Line

- Long-term availability
- Long time phase-out-strategy for industrial applications
- Low power consumption
- 3.3 V operation
- True Colour with brilliant colours
- Dual clock interface

for EMI reduction

- Flicker-free
- Fast response times
- Wider viewing angle with Super-Fine technology (up/down ±85°)

Standard industrial (NL - Line)

Diago	onale	Auflösung	Te	chn.		Inte	rface		To	uch
Inch	cm	Autosung	TN	SFT	RGB	LVDS	CPU	others	res	сар
5.7	14.5	QVGA / VGA	Х		Х					
6.5	16.5	VGA / XGA	Х		Х	Х				Х
7.0	17.8	WVGA	Х							Х
8.0	20.3	WVGA		Х		Х				
8.4	21.3	VGA / SVGA / XGA	Х	Х	Х	Х				Х
9.0	22.9	WVGA / FHD	Х	Х		Х				
10.1	25.7	WXGA		Х		Х				
10.4	26.4	VGA / SVGA / XGA	Х	Х	Х	Х				Х
10.6	26.9	WXGA		Х						Х
11.6	29.5	FHD		Х				eDP		
12.1	30.7	SVGA / XGA / WXGA	Х	Х	Х					Х
15.0	38.1	XGA	Х	Х		Х				Х
15.3	38.9	WXGA		Х		Х				Х
15.6	39.6	FWXGA / FHD	Х	Х		Х		eDP		
18.5	47.0	FHD		Х		Х		eDP		
19.0	48.3	SXGA		Х		Х				
30.0	76.2	WQSXGA		Х				eDP		

NEW P-Series

Diago	nale		Tec	chn.	Inte	rface	Sp	ecial	Touc	h
Inch	cm	Auflösung	TN	SFT	RGB	LVDS	high- bright	Longlife LED	Res / Cap	No
3.5	8.9	QVGA		Х	Х					Х
6.5	16.5	VGA		Х		х	Х	Х		Х
7	17.8	WVGA		Х		Х	Х	Х		Х
8.0	20.3	WVGA		х		х	Х	х		Х
8.4	21.3	XGA		Х		Х	Х	Х		Х
10.1	25.7	WSVGA	Х		Х					Х
10.4	26.4	XGA		Х		Х	Х	Х		Х
11.6	29.5	FULLHD		Х		Х	Х	Х		Х
12.1	30.7	XGA		Х		Х	Х	Х		Х
13.3	33.8	FHD		Х		Х	Х	Х		Х
18.5	47.0	FULLHD		Х		Х		Х		Х

SFT Technology (Super Fine TFT)

High Luminance, Wide Color Gamut

With the SA-SFT and UA-SFT technologies Tianma has achieved improved panel transmissivity, resulting in higher luminance and wider color gamut displays allowing customers to view clear and vivid color images in bright environments.

High Definition

Tianma offers products with pixel density of up to 200 pixels/inch and resolution of up to 5M pixel displays. That means customers enjoy faithful reproduction of high-precision images down to the finest details - from the fine text and lines of CAD and DTP to the delicate nuances of nature images and imaging data for medical purposes.

Quick Response

Tianma is developing the SFT tewwwwchnology, which features low dependence on response time between gray-scale levels, to achieve uninterrupted full-motion video.

Ultra-wide Viewing Angle, Reduced Color Shift

LCDs with SFT Technology feature a new ultra-wide 170° (right/ left and up/down) viewing angle while minimizing the color shift phenomenon that occurs as luminance changes with viewing angle. The result is a new and definitive benchmark in image quality with virtually no color deviation a great picture no matter how you look at it.

EVT Technology (Enhanced View TFT)

T-EVT

Transflective Film

Reflected Light

Backlight Unit

R-EVT

Transmitted Light

Reflected Ligh

Electrode

R-EVT Guarantees High-visibility in All **Outdoor Light Environments**

R-EVT maximizes the high ambient light visibility features of a reflective-type LCD along with the low ambient light visibility features of a transmissive-type LCD to deliver high picture quality in all possible light environments.

R-EVT: Reflective EVT T-EVT: Transmissive EVT

T-EVT Brings You the Clearest, Sharpest Pictures **Under the Sun**

This revolutionary new T-EVT is a transmissive type that guarantees bright, easy-viewing displays even in bright sunlight. It's the history-making forerunner of a new generation of LCDs unaffected by changes in natural light – for bright, vivid color displays anytime.

Projected Capacitive Touch Panel

Transmissive

Transparent Electrode

Transmitted Light

TIANMA

PCAP by Tianma as a One-stop Shop Solution

Tianma provides factory installed touch panels which have an external touch controller as option. Thanks to the in-house design and manufacturing capabilities they are able to offer high quality, integrated PCAP products direct from the factory as a one stop shop solution with full factory warranty.

Tianma provides factory tuned PCAP products, drivers and offer special tuning software as part of Tianma total PCAP solutions, in order to better support customer's needs and help ease adoption of Tianma's PCAP based modules.

Due to the fact that the requirements of the customers are very individually, most requests need to be handled as a custom solution. Customized options are different surface film, optical bonding and customized cover glasses.









TFT Color Modules

The following TFT Color graphic modules are produced in their own TFT factory in Shanghai. This will greatly benefit Tianma and their customers by guaranteeing long-term availability of the products. With currently three 4.5 TFT production lines and one 5.0G TFT production line Tianma Group is now one of the largest manufacturers of small and medium size TFT modules worldwide.

Tianma's products offer a lot of technical advantages such as wide viewing angle, high contrast, high brightness and fast response time and are produced for industrial, telecommunication and automotive applications.


Standard Products

Diago	onale	A £1 =		Inter	face		Tou	ıch
Inch	cm	Auflösung	RGB	LVDS	CPU	others	Res	Сар
4.3	10.9	480x272	х				х	
5.0	12.7	800x480	х					
5.7	14.5	320x240 / 640x480	х					
7.0	17.8	800x480 / 1024x600 1280x800		х			х	
8.4	21.3	800x600		х				
10.1	25.7	1024x600 / 1280x800		х				
10.4	26.4	800x600	х	х				
12.1	30.7	800x600 / 1024x768 1280x800		х				
15.0	38.1	1024x768		х				

Foster Products

Diago	onale	A (1)"		Inter	face		Tou	ıch
Inch	cm	Auflösung	RGB	LVDS	CPU	others	Res	Сар
3.5	8.9	320x240	х					х
4.3	10.9	480x272 / 480x800	х				х	х
7.0	17.8	800x480 / 1024x600 1280x800	х	х				х
8.0	20.3	1024x768		х				
10.1	25.7	1024x600 / 1280x800	х	х				х
10.4	26.4	1024x768		х				
11.6	29.5	1920x1080		х				
15.0	38.1	1024x768		х		eDP		x
15.6	39.6	1920x1080		х		eDP		
18.5	47.0	1920x1080		х		eDP		





TFT Technology by U.R.T.

U.R.T. products are widely applied in a broad range of applications and markets.

With advancing technologies in digital, dot matrix and graphic LCD panels and modules, U.R.T. is always committed to produce LCD products with the highest level of contrast, wide viewing angles, long life, and high reliability.

Bartype TFT Portfolio

Boards & Systems | Storage | Displays | Wireless

Si	ze	Resolution	Interface	Touch Panel
Inch	Cm	Resolution	interrace	Touch Fanei
2,9	7,37	320x120	RGB	Optional
3,9	9,91	480x128	RGB	Optional
4,6	11,68	800x320	RGB	Optional
5,8	14,73	800x320	RGB	Optional
6,1	15,49	800x240	RGB	Optional
6,5	16,51	800x320	RGB	Optional
8,8	22,35	1280x320	LVDS	Optional
9	22,86	1280x240	LVDS	Optional
12,3	31,24	1920x720	LVDS	Optional

U.R.T.

Product Portfolio TFT

2,4 6,10 QVGA MPU PC/ 2,8 7,11 QVGA MPU PC/	AP, RTP
2,8 7,11 QVGA MPU PC/	
0.5	AP, RTP
3,5 8,89 QVGA, VGA RGB, MPU PCA	AP, RTP
4,3 10,92 480RGBx272, 800x480 RGB PC/	AP, RTP
5,0 12,70 800x480 RGB PC/	AP, RTP
5,7 14,48 QVGA, VGA RGB, MPU, LVDS PCA	AP, RTP
7,0 17,78 800RGBx480, 1024x600 RGB, LVDS PC/	AP, RTP
10,1 25,65 1280x800 LVDS PC/	AP, RTP
10,4 26,42 XGA LVDS O	ptional
12,1 30,73 XGA, 1280x800 LVDS O	ptional
15 38,10 XGA LVDS O	ptional
15,6 39,62 1366x768 LVDS O	ptional
18,5 46,99 1366x768 LVDS O	ptional











TFT Technology by Yeebo

Yeebo with the headquarter located in Hong Kong is producing with multiple, highly automated production lines which have latest state of the art equipment to meet the requirements of most applications.

With their experienced and professional design team they are able to tailor their service to meet every individual need from the customers. With a portfolio with a focus on 1.44" up to 7" and some additional panels up to 12.1" they meet the requested sizes and features for the European industrial market.

TFT Portfolio

Si	ze	Interface		Decelution	Tashnalam	Lifetime in Herre	Tauah inal	
Inch	Cm	RGB	LVDS	Others	Resolution	Technology	Lifetime in Hours	Touch incl.
1.44	3.6			CPU	128x128	TN	20k	
1.77	4.5			MCU	128x160	TN	50k	
2.0	5.1	XX		MCU	160x240 / 176x220	TN	20k / 50k	
2.4	6.1	XX		MCU / SPI	240x320	TN / IPS	20k / 50k	PCAP
2.8	7.1	ХХ		MCU / SPI	240x320	TN / IPS	20k / 50k	RTP / PCAP
3.2	8.1			MCU / SPI	240x320	TN	50k	
3.5	8.9	XX		MCU / SPI	320x240 / 320x480	TN / IPS	20k / 50k	RTP / PCAP
3.97	10.1	XX			480x800	IPS	20k	
4.3	10.9	XX	XX		480x272	TN / IPS	20k / 50k	RTP / PCAP
4.5	11.4			MIPI	480x854	IPS	50k	RTP
5.0	12.7	XX			800x480	TN	20k	RTP / PCAP
5.5	14.0			MIPI	720x1280	IPS	50k	
7.0	17.8	XX			800x480	TN	50k	PCAP
9.0	22.9	XX			800x480	TN	20k	
10.1	25.6		XX		1280x800 / 1024x600	IPS	50k	PCAP
12.1	30.7		XX		1024x768	TN	50k	







E-Papers

1- Dot - Matrix E-Papers

Matrix displays are intended for applications requiring the display of many different forms of text and images. These displays comprise of a large array of pixels. These individual pixels are controlled by a TFT array. Seekink offers a range of standard products for 1.5" up to 42".

Most of the sizes are available in:

- Black white | Black White Red | Black White Yellow
- Frozen (supports temperatures below 0°C)

Tooling for Dot-Matrix displays should be discussed case by case and could only be done for big volumes if we get the needed TFT support.

Segmented E-Papers

Segmented displays are intended for applications where the display requirements can be met using predefined

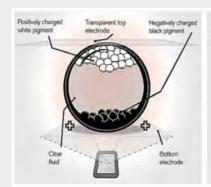
segments that can be turned on or off. Segmented Displays are in general customized solutions.

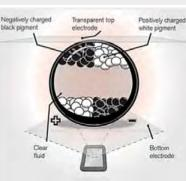
Only one or two displays are available as standard products.

Tooling for segmented displays can be made for small quantities (starting from 10kpcs) and costs between 8k\$ ~ 10k\$

How does E-Paper work?

The two pigment electronic ink system is made up of millions of tiny microcapsules, each about the diameter of a human hair. Each microcapsule contains negatively charged white particles and positively charged black particles suspended in a clear fluid. When a positive or negative electric field is applied, corresponding particles move to the top of the microcapsule where they become visible to the viewer. This makes the surface appear white or black at that spot.






Size (Inch)	cm	Color	Resolution	OD (mm)	AA (mm)	DPI (mm)	IC
1.30	3.3	BW/BWY/BWR	144 x 200	24,69 x 36,64	19,44 x 27,00	189	SSD1680
1.50	3.8	BW/BWY/BWR/ BW-Low Temp	200 x 200	37,32 x 31,80	27,00 x 27,00	188	SSD1681
1.54	3.9	BW/BWY/BWR/ BW-Low Temp	152 x 152	31,8 x 37,32	27,51 x 27,51	140	SSD1680
1.80	4.8	BW/BWR	224 x 168	45,00 × 32,00	27,05 × 36,06	158	SSD1680
2.13	5.4	BW/BWY/BWR/BW-Low Temp	212 x 104	29,20 x 59,20	23,71 x 48,55	110	SSD1680/UC8251D
2.13	5.4	BW/BWY/BWR/BW-Low Temp	250 x 122	29,2 x 59,2	23,7 x 48,55	130	SSD1680/UC8252C/JD79656
2.15	5.5	BW/BWY/BWR/BW-Low Temp	112 x 208	32,2 x 59,2	25,76 x 48,05	110	SSD1680
2.66	6.8	BW/BWY/BWR/BW-Low Temp	296 x 152	36,3 x 71,82	30,70 x 60,09	125	SSD1680/UC8251D
2.70	6.9	BW/BWY/BWR	200 x 300	43,79 x 69,72	38,18 x 57,27	133	SSD1685
2.90	7.4	BW/BWY/BWR/BW-Low Temp	296 x 128	36,7 x 79,0	29,06 x 66,90	112	SSD1680
3.45	8.8	BW/BWR	184 x 384	44,14 × 89,28	37,92 x 79,14	123	SSD1685
3.70	9.4	BW/BWY/BWR/BW-Low Temp	240 x 416	53,00 x 92,99	47,04 x 81,54	130	UC8253
4.20	10.7	BW/BWY/BWR/BW-Low Temp	400 x 300	91,0 x 77,00	84,8 x 63,6	119	SSD1683/UC8276
5.83	14.8	BW/BWY/BWR/BW-Low Temp	648 x 480	125,4 x 99,5	118,78 x 88,22	138	JD79686/UC8179
7.50	19.1	BW/BWY/BWR	640 x 384	170,2 x 111,2	163,2 x 97,92	99	UC8159
7.50	19.1	BW/BWY/BWR/BW-Low Temp	800 x 480	170,2 x 111,20	163,2 x 97,92	124	UC8179/JD79686
10.20	25.9	BW/BWY/BWR/ BW-Low Temp	960 x 640	224,00 x 157,00	215,52 x 143,68	113	SSD1677
11.60	29.5	BW/BWY/BWR/ BW-Low Temp	960 x 640	254,31 x 176,35	244,51 x 163,01	99	SSD1677
13.30	33.8	BW/BWY/BWR/ BW-Low Temp	960 x 680	286,32 x 212,26	275,52 x 195,16	88	SSD1677









TFTs & OLEDs

Rutronik's new partner DLC offers monochrome, TFT and OLEDs including further components related to displays. DLCs convinces with its wide range of products, especially in the field of TFTs and OLEDs. We are able to offer a big choice of transflective, high-brightness and IPS technologies and guarantee excellent viewing angles and high temperature ranges. Our collection boasts more than 200 TFT and monochrome displays, as well as over 20 models of monochrome OLED displays, all of which are available in sizes ranging from 1.4 to 19 inches.

Size				
Size (Inch)	Cm	Resolution	Interface	Touch Panel
0.9	2.29	80RGBx160	SPI	Optional
1.3	3.30	240RGBx240	SPI	Optional
1.44	3.66	128RGBx128	СРИ	Optional
1.54	3.91	240x240	SPI	Optional
1.77	4.50	128RGBx160	CPU	Optional
1.9	4.83	170RGBx320	CPU	PCAP
2.0	5.08	QVGA, 480x360	CPU, RGB, MIPI	Optional
2.4	6.10	QVGA	CPU	Optional
2.45	6.22	272RGBx480	RGB	Optional
2.83	7.19	QVGA	CPU/RGB	Optional
3.2	8.13	QVGA	RGB	Optional
3.5	8.89	320RGBx480, QVGA	SPI, MCU, RGB,	PCAP, RTP
3.95	10.03	480RGBx480	MIPI	Optional
4.3	10.92	480RGBx272, 800x480	RGB, MCU	PCAP, RTP
5.0	12.70	480x272, 640RGBx480, 800x480	RGB	PCAP, RTP
5.6	14.22	640RGBx480	RGB	Optional
5.7	14.48	QVGA, VGA	RGB, TTL, LVDS	PCAP, RTP
6.5	16.51	800RGBx480	RGB	PCAP
6.86	17.42	480x1280	MIPI	Optional
7.0	17.78	800RGBx480, 1024x600	RGB, TTL, LVDS	PCAP, RTP
8.0	20.32	800RGBx480, 800x600, 1024x600	RGB, LVDS	PCAP, RTP
8.4	21.34	800xRGBx600	LVDS	Optional
9.0	22.86	800RGBX480	RGB	Optional
10.1	25.65	1024RGBx600, 1280x800	RGB, LVDS	PCAP, RTP
10.2	25.91	800RGBx480	RGB	Optional
10.25	26.04	1920RGBx720	LVDS	Optional
10.3	26.16	1280RGBx480	LVDS	Optional
10.4	26.42	VGA, SVGA, XGA	TTL, LVDS	Optional
12.1	30.73	SVGA, XGA, 1280x800	LVDS	PCAP, RTP
12.3	31.24	1920RGBx720	LVDS	Optional
15	38.10	XGA	LVDS	Optional





OLEDs Offer Many Advantages over Both LCDs and LEDs

The plastic, organic layers of an OLED are thinner, lighter and more flexible than the crystalline layers in an LED or LCD. Because the light-emitting layers of an OLED are lighter, the substrate of an OLED can be flexible instead of rigid. OLED substrates can be plastic rather than the glass used for LEDs and LCDs. OLEDs are brighter than LEDs. Because the organic layers of an OLED are much thinner than the corresponding inorganic crystal layers of an LED, the conductive and emissive layers of an OLED can be multi-layered.

Also, LEDs and LCDs require glass for support, and glass absorbs some light. OLEDs do not require glass. OLEDs do not require backlighting like LCDs. LCDs work by selectively blocking areas of the backlight to make the images that you see, while OLEDs generate light themselves. Because OLEDs do not require backlighting, they consume much less power than LCDs. This is especially important for battery-operated devices such as cell phones.

Boards & Systems | Storage | Displays | Wireless


OLEDs are easier to produce and can be made to larger sizes. Because OLEDs are essentially plastics, they can be made into large, thin sheets. It is much more difficult to grow and lay down so many liquid crystals. OLEDs have large fields of view, about 170 degrees. Because LCDs work by blocking light, they have an inherent viewing obstacle from certain angles. OLEDs produce their own light, so they have a much wider viewing range.

DLC P/N	Size (inch)	Dot Format	A.A (mm)	Outline Size (mm)	Interface	Colors	Remarks
DLC0038AZOB	0.38	800xRGBx600	7.72x5.80	16.60x14.20	Parellel	16.7M	Micro OLED
DLC0049AZOG-W-1	0.49	64x32	11.18x5.58	14.50x11.60	I2C	White	Monochrome
DLC0060AZOF	0.60	64xRGBx64	10.73x10.73	15.00x32.66	SPI	Color	Passive Color
DLC0066ANOG-3	0.66	64x48	13.42x10.06	18.46x18.10	Parellel/SPI/I2C	Blue	Monochrome
DLC0066ANOG-W-4	0.66	64x48	13.42x10.06	18.46x18.10	Parallel/SPI/I2C	White	Monochrome
DLC0069AZOG-W	0.69	96x16	17.26x3.18	26.30x8.00	SPI	White	Monochrome
DLC0091CNOG-W	0.91	128x32	22.384x5.584	30.00x11.50	SPI	White	Monochrome
DLC0091CNOG-W-4	0.91	128x32	22.38x5.58	30.00x8.90	I2C	White	Monochrome
DLC0095DNOG-2	0.95	96x64	20.14x13.42	25.70x22.20	Parallel/SPI	Color	Passive Color
DLC0096DNOG-W-5	0.96	128x64	21.74x10.86	24.74x16.90	SPI/I2C	White	Monochrome
DLC0110BNOG-1	1.10	96xRGBx96	19.85x19.85	25.90x30.10	Parallel/SPI	Color	Passive Color
DLC0119AEOG	1.19	390xRGBx390	30.42x30.42	33.22x33.75	QSPI	16.7M	AMOLED,Round
DLC0129AZOF-1	1.29	128x96	26.28x19.71	33.00x25.80	Parallel/SPI	Color	Passive Color
DLC0130ANOG-B	1.30	128x64	29.42x14.70	34.50x23.00	Parallel/SPI/I2C	Blue	Monochrome
DLC0130ANOG-W	1.30	128x64	29.42x14.70	34.50x23.00	Parellel/SPI/I2C	White	Monochrome
DLC0130BEOG	1.30	360xRGBx360	32.94x32.94	35.34x36.84	QSPI	16.7M	AMOLED,Round
DLC0132AZOG-W	1.32	128x96	26.86x20.14	32.50x29.20	Parallel/SPI/I2C	White	Monochrome
DLC0139BQOG	1.39	400x400	Ф35.40	38.60x40.50	MIPI	16.7M	AMOLED,Round
DLC0145BNOF	1.45	160x128	28.78x23.02	35.80x30.80	Parallel/SPI	Color	Passive Color
DLC0146AZOF-1	1.46	128x128	26.279x26.284	33.50x33.50	Parallel/SPI	Color	Passive Color
DLC0150CNOG-W	1.50	128x128	26.86x26.86	33.80x36.50	Parallel/SPI/I2C	White	Monochrome
DLC0150CNOG-Y	1.50	128x128	26.86x26.86	33.80x36.50	Parallel/SPI/I2C	Yellow	Monochrome
DLC0154BNOG-W-1	1.54	128x64	35.05x17.52	42.04x27.22	Parellel/SPI/I2C	White	Monochrome
DLC0160AZOG-Y	1.60	128x64	36.45x18.21	41.90x28.00	Parallel/SPI	Yellow	Monochrome
DLC0177AZOF-1	1.77	160x128	35.02x28.01	42.80x33.50	Parallel/SPI	Color	Passive Color
DLC0178AEOG-C-3	1.78	368xRGBx448	28.70x34.94	30.70x38.04	Parallel	16.7M	AMOLED, With PCAP
DLC0200AEOG-1	2.00	240xRGBx296	32.04x39.52	33.74x42.98	QSPI	16.7M	AMOLED
DLC0223ANOG-W-2	2.23	128x32	55.02×13.10	58.00×19.80	Parallel/SPI/I2C	White	Monochrome
DLC0242BNOG-W-2	2.42	128x64	55.01x27.49	60.50x37.00	Parallel/SPI/I2C	White	Monochrome
DLC0242BNOG-Y-1	2.42	128x64	55.01x27.49	60.50x37.00	Parallel/SPI/I2C	Yellow	Monochrome
DLC0293ANOG-B-2	2.93	20x2	73.52x11.52	84.50x19.28	Parellel/SPI/I2C	Blue	Monochrome
DLC0550ANOF	5.5	256x64	135.65x33.89	146.00x45.00	Parallel/SPI	B/G	Monochrome













OLED and TFT Display Modules

Specialized in Standard and Custom OLED Modules

Raystar Optronics. Inc., located at Central Taiwan Science Park, is one of the leading OLED display suppliers founded by a group of elites being in the related field for more than 10 years. Its production line includes small to medium size OLED modules for a variety of industrial and consumable applications. Raystar is one of the leading display providers of monochrome character, graphic and alphanumeric OLED panels. Our Portfolio covers all types of PM OLEDs in the size of 0.49 inch upto 5.85 inch in every color variation without a MOQ.

Raystar is also a professional TFT (Thin Film Transistor) Modules Manufacturer. The TFT display modules include TFT LCD displays, TFT displays with resistive or capacity touch screen options and TFT displays with control board, higher brightness or wider viewing angle TFT display modules, monochrome TFT and Bar Type TFT display modules. We can offer customization in backlight or FPC service. Available small TFTs from 0.96" to 5", midsize TFT from 5.7 to 10.4" and bartype TFTs in 3.9", 4.6", 5.2" and 12.3".







OLED Display Module - COB

Structure	Size (")	Size (cm)	Outline (mm)	Viewing Area (mm)	Active Area (mm)	Interface	Туре
COB	1.2	3.0	58×32	38×16	28.16×11.86	6800,8080,SPI	Character OLED
COB	1.26	3.2	58×32	38×16	29.96×11.16	6800,8080,SPI	Graphic OLED
COB	1.6	4.1	55.7×32	46×14.5	38.95×11.8	6800,8080,SPI	Character OLED
COB	1.7	4.3	55.7×32	46×14.5	47.7×11.1	6800,8080,SPI	Graphic OLED
COB	2.25	5.7	80×36	66×16	56.95×5.55	6800,8080,SPI	Character OLED
COB	2.29	5.8	80×36	66×16	56.95×11.85	6800,8080,SPI	Character OLED
COB	2.29	5.8	85×36	66×16	56.95×11.85	6800,8080,SPI	Character OLED
COB	2.29	5.8	85×30	66×16	56.95×11.85	6800,8080	Character OLED
COB	2.29	5.8	84×44	66×16	56.95×11.85	6800,8080,SPI	Character OLED
COB	2.4	6.1	80×36	66×16	59.95×11.15	6800,8080,SPI	Graphic OLED
COB	2.4	6.1	85×36	66×16	59.95×11.15	6800,8080,SPI	Graphic OLED
COB	2.4	6.1	85×30	66×16	59.95×11.15	6800,8080	Graphic OLED
COB	2.4	6.1	84×44	66×16	59.95×11.15	6800,8080,SPI	Graphic OLED
COB	2.44	6.2	98×60	77×25.2	58.95×19.15	6800,8080,SPI	Graphic OLED
COB	2.44	6.2	98×60	77×25.2	58.95×19.15	6800,8080,SPI	Graphic OLED
COB	2.59	6.6	116×37	85×18.6	64.95×11.15	6800,8080,SPI	Graphic OLED
COB	2.88	7.3	98×60	77×25.2	70.16×20.95	6800,8080,SPI	Character OLED
COB	2.88	7.3	98×60	77×25.2	70.16×20.95	6800,8080,SPI	Character OLED
COB	3.08	7.8	116×37	85×18.6	77.3×11.85	6800,8080,SPI	Character OLED
COB	3.67	9.3	122×44	98×21	91.14×18.98	6800,8080,SPI	Character OLED
COB	3.84	9.8	122×44	98×21	95.94×17.86	6800,8080,SPI	Graphic OLED
COB	4.9	12.4	182×38.5	154.4×16.5	123.95×11.15	6800,8080,SPI	Graphic OLED
COB	5.85	14.9	182×38.5	154.4×16.5	148.13×11.85	6800,8080,SPI	Character OLED
COF	2.8	7.1	84×25.8	71.104×19.264	69.098×17.258	6800,8080,SPI	Graphic OLED

OLED Display Module - COF

Structure	Size (")	Size (cm)	Outline (mm)	Viewing Area (mm)	Active Area (mm)	Interface	Туре
COF	3.12	7.9	88×27.8	78.78×21.18	76.778×19.178	6800,8080,SPI	Graphic OLED
COF	3.12	7.9	89.2×29	78.78×21.18	76.778×19.178	6800,8080,SPI	OLED Touch
COF	5.5	14.0	146×45	137.65×35.89	135.65×33.89	6800,8080,SPI	Graphic OLED
COF+PCB+FR	2.8	7.1	85×39.8	71.1×19.26	69.1×17.26	6800,8080,SPI	OLED Touch
COF+PCB+FR	3.12	7.9	89.2×44	78.78×21.18	76.78×19.18	6800,8080,SPI	OLED Touch
COF+PCB+FR	5.5	14.0	147×59	137.5×35.59	135.65×33.89	6800,8080,SPI	OLED Touch
COG	0.49	1.2	14.5×11.6	12.58×6.58	11.18×5.58	I2C	Graphic OLED





















OLED Display Module - COG

Structure	Size (")	Size (cm)	Outline (mm)	Viewing Area (mm)	Active Area (mm)	Interface	Туре
COG	0.66	1.7	18.46×18.10	15.42×12.06	13.42×10.06	6800,8080,SPI,I2C	Graphic OLED
COG	0.68	1.7	19.8×12.32×1.21	17.298×6.418	16.298×5.418	6800,8080,SPI,I2C	Graphic OLED
COG	0.71	1.8	13.9×22	12.14×16.3	10.54×14.7	I2C	Graphic OLED
COG	0.84	2.1	29.1×9.2	23.104×5.504	21.104×3.504	I2C	Graphic OLED
COG	0.91	2.3	30×11.5	24.384×7.584	22.384×5.584	SPI	Graphic OLED
COG	0.91	2.3	30×11.5	24.384×7.584	22.384×5.584	I2C	Graphic OLED
COG	0.95	2.4	24.9×22.95	21.953×15.424	19.946×13.418	6800,8080,SPI,I2C	Graphic OLED
COG	0.96	2.4	14×28	11.86×22.74	10.86×21.74	SPI,I2C	Graphic OLED
COG	0.96	2.4	26.7×19.26	23.34×11.46	21.74×10.86	6800,8080,SPI,I2C	Graphic OLED
COG	0.96	2.4	26.7×19.26	23.938×12.058	21.738×10.858	6800,8080,SPI,I2C	Graphic OLED
COG	0.96	2.4	26.7×19.26	23.744×13.204	21.744×11.204	6800,8080,SPI,I2C	Graphic OLED
COG	0.96	2.4	24.74×16.9	22.74×11.86	21.74×10.86	SPI,I2C	Graphic OLED
COG	0.96	2.4	Ø39.4×24.8	22.74×11.86	21.74×10.86	SPI,I2C	OLED Knob
COG	1.1	2.8	29×22.5	24.54×17.02	22.53×15.01	6800,8080,SPI,I2C	Graphic OLED
COG	1.18	3.0	37.18×41.23	Ø31	Ø30	6800,8080,SPI,I2C	Graphic OLED
COG	1.18	3.0	Ø50.5	Ø31	Ø30	SPI,I2C	OLED Touch
COG	1.18	3.0	Ø56	Ø31	Ø30	SPI,I2C	OLED Knob
COG	1.28	3.3	34.5×23	31.32×15.62	29.42×14.2	6800,8080,SPI,I2C	Graphic OLED
COG	1.5	3.8	33.8×36.5	28.86×28.86	26.86×26.86	6800,8080,SPI,I2C	Graphic OLED
COG	1.54	3.9	42.04×27.22	37.05×19.52	35.05×17.51	6800,8080,SPI,I2C	Graphic OLED
COG	1.54	3.9	42.04×27.22	37.05×19.51	35.05×17.51	6800,8080,SPI,I2C	Graphic OLED
COG	1.54	3.9	45.24×29.14	37.05×19.51	35.05×17.51	6800,8080,SPI,I2C	Graphic OLED
COG	1.54	3.9	43.04×28.22	37.05×19.52	35.05×17.51	6800,8080,SPI,I2C	OLED Touch
COG	1.71	4.3	50.50×15.75	44.22×12.54	42.22×10.54	SPI,I2C	Graphic OLED
COG	1.92	4.9	34.5×48.8	30.908×41.34	28.908×39.34	6800,8080,SPI,I2C	Graphic OLED
COG	2	5.1	59×18.86	52.535×12.695	50.535×10.695	6800,8080,SPI,I2C	Graphic OLED
COG	2.08	5.3	60.5×19	53.18×14.78	51.18×12.78	6800,8080,SPI,I2C	Graphic OLED
COG	2.23	5.7	62×24	57.02×15.1	55.018×13.098	6800,8080,SPI,I2C	Graphic OLED
COG	2.26	5.7	68.5×17.5	58.22×13.52	56.22×11.52	6800,8080,SPI,I2C	Character OLED
COG	2.42	6.1	60.5×37	57.01×28.91	55.01×27.49	6800,8080,SPI,I2C	Graphic OLED
COG	2.42	6.1	60.5×37	57.01×28.91	55.01×27.49	6800,8080,SPI,I2C	Graphic OLED
COG	2.42	6.1	66.8×41.3	56.01×28.49	55.01×27.49	6800,8080,SPI,I2C	OLED Touch
COG	2.7	6.9	73×41.86	63.41×32.69	61.41×30.69	6800,8080,SPI,I2C	Graphic OLED
COG	2.7	6.9	73×41.86	63.41×32.69	61.41×30.69	6800,8080,SPI,I2C	Graphic OLED
COG	2.7	6.9	73×41.86	63.41×32.69	61.41×30.69	6800,8080,SPI,I2C	Graphic OLED
COG	2.7	6.9	73×41.16	63.41×32.69	61.41×30.69	6800,8080,SPI,I2C	OLED Touch
COG	2.89	7.3	84.5×27.5	72.42×22.82	70.42×20.82	6800,8080,SPI,I2C	Character OLED
COG	2.93	7.4	84.5×19.28	75.52×13.52	73.52×11.52	6800,8080,SPI,I2C	Character OLED
COG	3.55	9.0	99.2×33.5	89.52×23.28	87.52×21.28	6800,8080,SPI	Graphic OLED
COG	3.55	9.0	100.4×36.1	88.52×22.28	87.52×21.28	6800,8080,SPI	OLED Touch
COG+CTP	0.91	2.3	30.0 × 11.5	24.38×7.58	22.38 × 5.58	4-wire SPI,I2C	Graphic OLED
COG+PCB	0.49	1.2	14.85×16.6	12.58×6.58	11.18×5.58	I2C	Graphic OLED
COG+PCB	0.66	1.7	19.9×23.1	15.42×12.06	13.42×10.06	I2C	Graphic OLED
COG+PCB	0.71	1.8	15.9×27	12.14×16.3	10.54×14.7	I2C	Graphic OLED
COG+PCB	0.84	2.1	33×10	23.104×5.504	21.104×3.504	I2C	Graphic OLED
COG+PCB	0.91	2.3	32.5×20.5	24.384×7.584	22.384×5.584	SPI	Graphic OLED

Structure	Size (")	Size (cm)	Outline (mm)	Viewing Area (mm)	Active Area (mm)	Interface	Туре
COG+PCB	0.91	2.3	35.8×12	24.384×7.584	22.384×5.584	I2C	Graphic OLED
COG+PCB	0.96	2.4	38×28.5	23.94×12.06	21.74×10.86	SPI,I2C	Graphic OLED
COG+PCB	0.96	2.4	27.3×27.3	23.94×12.06	21.74×10.86	I2C	Graphic OLED
COG+PCB	0.96	2.4	27.3×27.3	23.746×13.206	21.746×11.206	I2C	Graphic OLED
COG+PCB	1.04	2.6	35.4×23.5	27.58×8.38	25.58×6.38	SPI	Graphic OLED
COG+PCB	1.1	2.8	31.5×31.5	24.54×17.02	22.53×15.01	SPI,I2C	Graphic OLED
COG+PCB	1.23	3.1	53×20	36×10	30.69×5.94	6800,8080,SPI,I2C	Character OLED
COG+PCB	1.28	3.3	35.5×32	31.32×15.62	29.42×14.2	I2C	Graphic OLED
COG+PCB	1.5	3.8	34.2×45.5	28.86×28.86	26.86×26.86	SPI,I2C	Graphic OLED
COG+PCB	1.54	3.9	42.4×38	37.05×19.52	35.05×17.51	SPI,I2C	Graphic OLED
COG+PCB	1.92	4.9	34.9×57.8	30.91x41.34	28.908×39.34	SPI	Graphic OLED
COG+PCB	2.08	5.3	70×22	53.18×14.78	51.18×12.78	SPI	Graphic OLED
COG+PCB	2.26	5.7	84×44	58.22×13.52	56.22×11.52	6800,8080,SPI,I2C	Character OLED
COG+PCB	2.42	6.1	75×52.7	57.01×29.49	55.01×27.49	6800,8080,SPI,I2C	Graphic OLED
COG+PCB	2.89	7.3	92×31.5	72.42×22.82	70.42×20.82	6800,8080,SPI,I2C	Character OLED
COG+PCB	2.93	7.4	92.3×23.3	75.52×13.52	73.52×11.52	6800,8080,SPI,I2C	Character OLED
COG+PCB+FR	2.23	5.7	66.5×35	59×17.1	55.018×13.098	6800,8080,SPI,I2C	Graphic OLED
COG+PCB+FR	2.23	5.7	66.5×35	56.02×14.1	55.018×13.098	6800,8080,SPI,I2C	OLED Touch
COG+PCB+FR	2.42	6.1	75×52.7	57.01×29.49	55.01×27.49	6800,8080,SPI,I2C	OLED Touch
COG+PCB+FR	2.7	6.9	82×47.5	63.41×32.69	61.41×30.69	6800,8080,SPI,I2C	OLED Touch
COG+PCB+FR	2.7	6.9	82×47.5	63.41×32.69	61.41×30.69	6800,8080,SPI,I2C	OLED Touch

OLED with Rotary Switch and Capacitive Touchscreen

Raystar has developed a new OLED rotary switch module which adopts REX128128D COG OLED module with Projected Capacitive Touch Panel (PCAP).

The diameter of active area is Ø30.0 mm (1.18" diagonal), and the resolution is 128×128 pixels. This OLED module uses IC SSD1327 supporting 4-line SPI and I2C interfaces. PCAP touch panel with surface hardness 6H uses IC IT7259 which supports I2C interface and 1-point touch.

There are 3 emitting colors to choose from, including white, yellow, sky blue. It also features 4-bit grayscale; there are 16 shades of gray which can represent different intensity information.

Boards & Systems | Storage | Displays | Wireless

This OLED switch is suitable for applications that require to be operated through rotation or touch, for instance, coffee maker, audio visual equipment, smart appliances, and so on.

Further Specifications:

- Module dimension: Ø56 × 21.56 mm
- Pixel size: 0.210 × 0.210 mm
- Pixel pitch: 0.235 × 0.235 mm
- Display Mode: Passive Matrix
- Duty: 1/128 Duty
- Display Color: White / Yellow / Sky Blue

Get a running demo of this high-end PMOLED now at Rutronik and lift your application to a new level!











GEN4-HMI Intelligent Displays

Powerful, Sleek, Standalone. Rapid

to-market



Software development suite for all the

4D range of intelligent displays. Fast

development and deployment



4D Systems provides the hardware to

easily connect Arduino to intelligent

Displays



WORKSHOP4-IDE Intelligent Displays for ARDUINO

RASPBERRY PI & ASUS Tinker Board

Showcasing your Pi output

Global Leaders in the Design and Development of Intelligent Graphic Solutions



Smart TFT Modules

4D Systems Creates Tailored Display Solutions for Enterprise Manufacturers, Engineering Companies, Design Houses and Hobbyists



Development Time

Jump Start

Deliver rapidly and efficiently with products designed specifically for ease of integration and swift application development.



Created for multiple development environments benefiting a range of users from the pro-maker to the most demanding engineer.

Scales With You

Seamless solutions from low volume to high volume applications without the need to invest in new software develop-



Community **Built for Sharing**

Forums, code, documentation, and the latest new projects from 4D customers, and 4D engineers.



Human Services

Seasoned electronics and software engineers are on stand-by supporting fast implementation and troubleshooting.



Never Doubt Quality

ISO 9001 - certified production factories deliver the most secure supply chain in display solutions.

gen4 HMI Display Modules Picaso Series



2.4"-3.2" | 240x320 px | ~150 cd/m² 5V Adaptors: Arduino, Raspberry Pi & ASUS

gen4 HMI Display Modules Diablo16 Series



2.4"-7.0" | 320x240 - 800x480 px 5V Adaptors: Arduino, Raspberry Pi & ASUS

microLCD Display Modules



1.44"-9.0" | 128x128 - 800x480 px 5V Adaptors: Arduino, Raspberry Pi & ASUS

microOLED Display Modules



0.96"-1.77" | 96x64 - 160x128 px 5V Non-Touch Displays

Integrated Display Solutions



3.5"-5.0" | 480x320 - 480x854 px 5V Panel mountable smart display controller

Wifi Display Solutions



1.44"-9.0" | 128x128 - 800x480 px 5V Adaptors: Arduino, Raspberry Pi & ASUS

gen4-loD Display Modules



2.4"-3.2" | 320x240 px | 128 Kb RAM 5V Resistive Touch Displays

Primary Displays for Raspberry Pi



4.3"-7.0" | 480x272 - 800x480 px 5V Resistive & Capacitive Touch Displays

Primary Displ. for ASUS Tinker Board



4.3"-7.0" | 480x272 - 800x480 px 5V Resistive & Capacitive Touch Displays

Audio & Camera



Sound module and camera with different lenses available

Accessories



Programming adaptors, USB cables, bezels for open frame displays

Modules On The Go (MOTG)







Modules for WiFi, RS-232, RS-485, MP3, Bluetooth adaptor PCB available





www.rutronik.com/EMBEDDED

Boards & Systems | Storage | Displays | Wireless









Touch Systems

Resistive Touch Technologies

A resistive touch sensor has two layers that are not in contact with each other

- An outside flexible layer, coated on the inside with a conductor, e.g. ITO (Indium Tin Oxide)
- Non-conductive separator "dots", e.g. mica or silica, small enough to not be noticeable
- An inside supporting layer of glass, coated on its face with conductor (ITO)

Around the outside of the viewing area is a printed circuit pattern. When the outside flexible layer is pressed against the inside layer, the resulting voltages can be measured in more than one direction. By comparing these voltages to

the starting voltage, the point where the touch happened can be calculated. Resistive sensors are simple and relatively inexpensive. The flex required to push the surfaces together can eventually fail the flexible layer.

The flex requires some pressure, so force is required to make contact. The presence of two layers in addition to the LCD can reduce brightness by 10-20%. On the plus side, a new flexible glass outer layer is now available to improve wear and chemical resistance. Overall, the technology is simple and predictable, so resistive sensors remain the most common form of touch sensor.

Han touch.com

4 wire r	esistive	4 wire G	las / Glas	5 wire r	esistive
Inch	cm	Inch	cm	Inch	cm
2.9 - 4	7.4 - 10.2	5	12.7	6.5	16.2
4.3	11	5.7	14.5	7	17.8
5.7	14.5	7	17.8	8.4	21.4
6.4	16.3	8.4	21.3	10.4	26.4
7	17.8	10.4	24.5	12.1	30.7
7.5	19	12.4	30.7	15	38.1
8	20.3	15.1	38.5	17	43.2
8.4	21.3	17.1	43.5	19	48.3
10.4	26.5		s clear type,	20.1	51
12.1	30.8	and as A	G/AR type	22	55.9
15	38.1			24	61
17	43.2				ontroller:
19	48.3			RS-232	000UECG ! Contr.:
USB Controller: HT-EBU4-3 RS-232 Contr.: HT-EBS4-2				ETP-MB-5	000RECG





A capacitive touch sensor is a simple supporting sheet of glass with a conductive coating on one side. Around the outside of the viewing area is a printed circuit pattern. This pattern sets a charge across the surface, which is disturbed by the finger touching the screen. There are various technologies that detect the touch differently: some can even detect near-touches without making contact. All capacitive sensing methods look for electrical disturbance, so the electrical characteristics of the touching object are important.

One finger is much like another, but a glove, a stylus or other types of objects may change the response or not respond at all. Capacitive sensors are built right on a single glass layer. They don't break down by from flexing, but they may be subject to abrasion of the ITO coating. The single layer transmits light well, so brightness reduction is only 5-15%. The contact requires no pressure, so the force required to make touch is insignificant.

Projected Capacitive Technology

Boards & Systems | Storage | Displays | Wireless

Projected Capacitive Touch (PCT, also PCAP) technology is a variant of capacitive touch technology. This technology allows two points recognition and light touch inputs. Work with gloves as well as cover glass make flat designs possible.

These features make the technology a good choice for industrial and medical applications.

4	DMC Co., Ltd Interface with Touch
11-38	Interface with Touch



HIGGSTEC INC.

Cap.	Touch	SAW-	Touch	IR To	ouch
Inch	cm	Inch	cm	Inch	cm
5.8	14.7	8.4	21.4	15	38.1
6.8	17.3	10.4	26.4	17	43.2
7.3	18.5	12.1	30.8	19	48.3
8.5	21.6	15	38.1	32	81.3
10.8	27.4	17	43.2	42	106.7
12.4	31.5	19	48.3	Options: AG /	AR, 6mm Glas
15.7	39.9	21	53.3		
17.5	44.5	22	55.9		
19.4	49.3	Controller: H			
22.4	56.9	Options: clea and antivan	ar, AG or AR dalism type		
26.3	66.8				
31.8	80.8				
Controlle	r: C-3100				

Proj. Ca	p. Touch
Inch	cm
5.7	15.5
6.5	16.4
7 wide	17.8
8.4	21.3
9 wide	23
10.4	26.4
12.1	30.8
15	38.1
17	43.2
19	48.3
22 wide	55.9
Controller USB/	RS232 available

- High durability
- High transmission
- Water resistance
- Two points touch is available
- Input with glove is possible
- High resolution





Rutronik's application team – the engineering bridge to a wide field of display

The main area of activities of our display department is to offer customized

display market we will provide you with the best solution and the most

The philosophy of the display department is to give you our best engineering consultancy in project work. We are the worldwide interface between

customers, suppliers, R+D, Quality Management, Production and Purchase





Passive LCD Modules

solutions with an excellent supplier portfolio.

solutions. Due to our experience in the

suitable manufacturers for your requirements.











LCD Standard Modules

Displaytech Ltd.

Liquid crystal displays, in the form of passive matrix LCDs, are increasingly found in all areas of everyday life.

Their use is no longer restricted to technical applications. We are able to fulfil your standard passive LCD requirements with a lot of different module types. In which you can choose several individual parameters, like nearly all kinds of backlight colours, different temperature ranges and different technologies.

We cover the most common alphanumeric and graphic LCD sizes. All displays are available in transmissive, transflective and reflective

Technologies

Department.

Technology	Dot Color / Background	Features
TN, HTN	black / grey optional other	TN (Twisted Nematic) / HTN (Higher Twisted Nematic) is the most cost-effective technology
STN / grey, silver, blue	dark blue / yellow green	STN (Super Twisted Nematic) twisting angle up to 270° which gives almost ideal steepness of the characteristic optoelectronic curves improvement of the viewing angle
FSTN	black / white	FSTN (Film Super Twisted Nematic) high-contrast black and white representation by utilization of a decelerating film more cost-effective, lighter and flatter than DSTN
Vertical Alignment	Optional / black	VA, super black background, super wide viewing angle, high contrast ratio
FSC	Optional / posi- tive, negative	FSC (Field Sequential Colour) No need of colour filter, low power consumption
FFSTN	black / white negative	FFSTN (Double Film Super Twisted Nematic) high-contrast black and white negative mode display optimal performance with white or multicolor backlights more cost-effective, lighter and flatter than DSTN ISTN for best contrast through the whole temp. range
CSTN	color	FSTN with color filter mask (passive matrix) passive driven not matrix white LED or CCFL illumination
ASTN	color/dark	Compensation retardation film, low transmittance & high contrast

















www.rutronik.com/EMBEDDED













STN, COG



Passive LCD Modules from Displaytech

Characters x Lines	Model wwNumber	Module Size W x H [mm]	View. Area W x H [mm]
16 x 1	161A	80.0 x 36.0	64.5 x 13.8
16 x 2	162A	80.0 x 36.0	64.5 x 13.8
16 x 2	162B	84.0 x 44.0	65.6 x 16.0
16 x 2	162C	80.0 x 36.0	64.5 x 14.8
16 x 2	162COG	66.0 x 27.7	61.0 x 15.7
16 x 2	162D	85.0 x 30.0	62.0 x 16.0
16 x 2	162E	80.0 x 36.0	65.6 x 16.0
16 x 2	162F	122.0 x 44.0	99.0 x 24.0
16 x 4	164A	87.0 x 60.0	61.8 x 25.2
20 x 2	202A	116.0 x 37.0	85.0 x 19.8
20 x 2	202B	122.0 x 44.0	99.0 x 24.0
20 x 4	204A	98.0 x 60.0	76.0 x 25.2
20 x 4	204B	98.0 x 60.0	76.0 x 25.2
24 x 2	242A	118.0 x 36.0	93.5 x 15.8
40 x 2	402A	182.0 x 33.5	154.5 x 15.8

Displaytech offers a wide variety of standard display products to meet the requirements of your specific application. From monochrome graphic displays to segmented TN LCDs, Displaytech has many standard products that are commercially available off the shelf and suitable for most industrial, medical and consumer products.

Each of the standard products is unique due to the display technology, diagonal size or integrated display controller. To simplify your search for the perfect display, Displaytech provides all documentation relevant to each LCD module on the specific product page. Next to each product you will find the following items: data sheets for both the display and the integrated driver IC.



















LCD Standard Modules

Passive LCD Modules from Displaytech

Dots / Diagonal Size	Model Number	Module Size W x H [mm]	View. Area W x H [mm]
122 x 32	32122A	65.6 x 29.2	54.8 x 19.1
122 x 32	32122B	56.1 x 29.2	49.1 x 19.0
128 x 32	32128A	41.3 x 19.7	36.1 x 9.9
160 x 32	32160A	100.0 x 38.8	80.0 x 20.5
128 x 64	64128K	58.2 x 41.7	50.0 x 25.0
128 x 64	64128KX	58.2 x 41.7	50.0 x 25.0
128 x 64	64128L	68.8 x 49.2	60.6 x 33.1
128 x 64	64128LX	68.8 x 49.2	60.6 x 33.1
128 x 64	64128M	77.4 x 52.4	70.0 x 40.0
128 x 64	64128MX	77.4 x 52.4	70.0 x 40.0
128 x 64	64128N	74.0 x 41.7	50.0 x 25.0
128 x 64	64128P	93.0 x 70.0	70.7 x 38.8
128 x 64	64128Q	75.0 x 52.7	60.0 x 32.5
240 x 64	64240B	180.0 x 65.0	132.6 x 39.0
240 x 64	64240C	144.9 x 56.4	132.6 x 39.0
320 x 240 3.9" QVGA	240320E	91.5 x 70.5	80.55 x 61.1
320 x 240	240320FP	91.4 x 109.7	100.0 x 76.0
320 x 240 4.7" QVGA	240320G	109.7 x 91.4	100.0 x 76.0
320 x 240 3.9" QVGA	240320H	9.0 x 70.5	80.5 x 61.1
320 x 240	240320JP	70.5 x 91.5	61.1 x 80.55
240 x 128	128240A	144.0 x 104.0	114.0 x 64.0
240 x 128	128240C	77.4 x 52.4	70.0 x 35.0
240 x 128	128240D	98.7 x 67.7	92.0 x 53.0

Displaytech offers a full line of monochrome COG and graphic LCD modules with or without your choice of backlight. Our selection of 128x64, 128x32, 128x240 and 240x64 graphic FSTN LCD

The popularity of these displays allows Displaytech to offer highly competitive pricing and flexible



























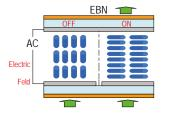












Custom Design LCD Modules

Custom Design LCD Modules

Customized displays are manufactured according to the specification of our customers. Depending up on the size of the LCD panel and the LCD technology a reasonable minimum order quantity is required.

Module Technologies

Rutronik's partners are implementing a variety of integrated circuit mounting techniques in designs of printed circuit boards used with standard and custom made liquid crystal modules. The company has a full production line for incorporating surface mount technology (SMT), chip on board (COB), tape automated bonding (TAB) and flexible print circuit (FPC). TIANMA contributes solutions to the markets burgeoning demand for chip on glass (COG) technology.

Field Sequential Color (FSC)

With the new FSC-Technology there is no need to insert color filters to portray the colored Icons. In a FSC module a conventional TN-Cell is combined with a RGB Backlight. The 3 colors of the LED Backlight are sequentially switched on.

The frequency of the backlight is synchronous with the frequency of the display segments. As a result you can show up to 8 different colors (black, blue, green, cyan, red, magenta, yellow or white).

Main Advantages of FSC:

- No need of color filters
- Low power consumption
- LCD glass is very economical due to the TN COG technology
- No need of high-end microprocessors

Vertical Alignment

With the Vertical Alignment technology the Liquid Crystal molecules are perpendicular. Vertical Alignment leads to a very dark background and wide viewing angle.

Suitable for low and medium information content, automotive, industrial and medical applications.

Main Advantages of Vertical Alignment:

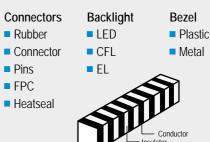
- Super black background
- backlight and white backlight
- Super high contrast ratio
- Wide temperature range
- Super wide viewing angle
- (-30 °C to 85 °C) ■ Suitable for all kinds of color

Display Accessories

Rutronik is also able to supply different accessories for your LCDs from selected suppliers, as well as integration of turn key compon-

It is possible to add other components like keys, LED or special connectors to a custom design LCD module.

With these options Rutronik and its partners can offer the complete solution to customers.



Customized displays are manufactured according to the specification of our customers. Depending upon the size of the LCD panel and LCD technology a reasonable minimum order quantity is required. Our team will consult you with the most fitting supplier for your customized LCD project. We will support you for the whole project-life-time, beginning from the first drawings up to the first samples producion and final mass producion.





www.rutronik.com/EMBEDDED Boards & Systems | Storage | Displays | Wireless Touchpanel

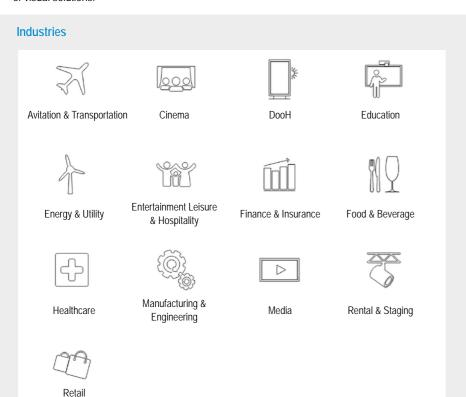
Resistive

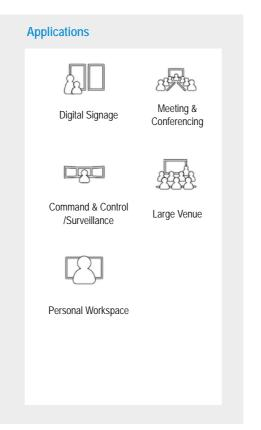


Display Solutions

SHARP/NEC

From commercial displays for digital signage, through to interactive displays for a true pen-on-paper experience, Sharp has a visual solution for every need. Our professional display solutions and video walls are ideal for any environment where clear communication of complex information is essential. Our large format display will get your message across in crowded and busy locations such as shopping malls and transport hubs. And for smaller spaces, we have a range of best-in-class visual business solutions with sizes starting from 32". Our innovative choice of professional smart displays ranges from a conveniently-sized 40" right through to our attention-grabbing 90" large format display. You can bring content to life with our 8K resolution display and see fine details clearly with our Ultra High Definition (UHD) 4K resolution displays. Even our standard High Definition (HD) displays will help your business communicate easily and colleagues to collaborate effectively. Whatever your application, need or environment, you'll find a digital display to suit in our range of visual solutions.

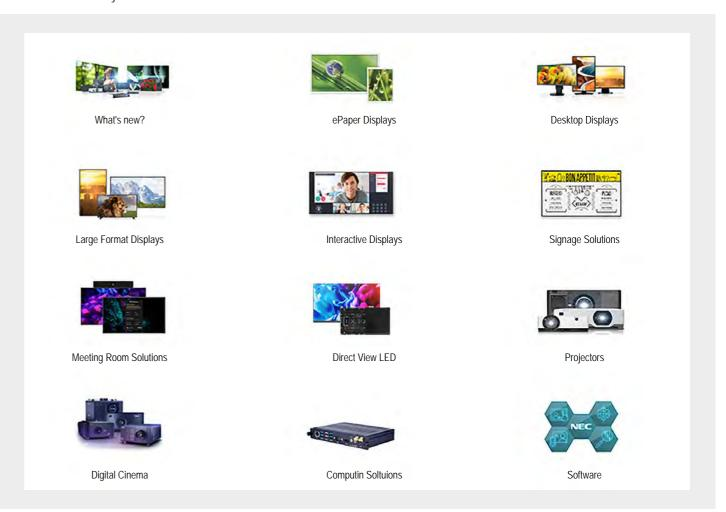




Product Overview



Whatever your needs, Sharp NEC Display Solutions has the right product. No other vendor today can offer such a comprehensive and solution oriented portfolio. Bringing together experts in the industry, Sharp NEC Display Solutions offers a single point of contact to provide total display solutions for a variety of vertical markets.







Boards & Systems | Storage | Displays | Wireless

Wireless Technologies – Linecard



Make your application smart by connecting it wirelessly to the Internet of Things. RUTRONIK EMBEDDED has the newest solutions for using a smartphone, WiFi access point or a mobile communication network as gateway for your device. Our understanding of the right wireless solution covers hardware, drivers or transmission protocol, application profiles, security aspects, certifications, long-term considerations as well as political aspects regarding standards, compatibility

Suppliers



Bluetooth

	Asus	EnOcean (Dolphin)	FCL Components	GARMIN	Infineon	Insight SiP	iVativ	Minew	Murata	NORDIC	Panasonic	ROHM	SILEX	TDK	TELIT
Bluetooh Classic Modules			-									•			
Bluetooth LE (Low Energy) Modules															
Bluetooth Dual Mode Modules															
Bluetooth Dual Mode System on Chips					•										
Bluetooth LE (Low Energy) System on Chips					-					-					
Bluetooth devices (Beacons, Key Finder, Dongles etc.)	•		-			-	-	•							

GSM/GPRS/UMTS/LTE/NB-IoT/5G **GNSS**

	2J Antennas	Advantech	GNS	Infineon	iVativ	Minew	Murata	NORDIC	TELIC	TELIT	Unicore
GSM/GPRS/UMTS/LTE/NB-IoT/5G											
Modules							-			-	
Cards		-								-	
Terminals		-			-				-	-	
With integrated GPS		-							-	-	
SIM-Card Connectivity										-	
GNSS											
GPS/GNSS Modules			-			-	-			-	
GPS/GNSS Cards		-									
GPS/GNSS Chips				-							
Ultra High Precision										•	
Modules with integrated Antenna											

Propritary Wireless

	Advantech	EnOcean (Dolphin)	GARMIN	Infineon	Insight SiP	Minew	NORDIC	Panasonic	ROHM
Receiver Chips				•					
Transceiver Modules									
Transceiver Chips									•
Transmitter Chips							•		
Gateway Solution	•					•			
USB Sticks		•	•			•	•		

Long Range Wide Area Network

	Advantech	Insight SIP	iVativ	Kyocera AVX	Minew	Murata
LoRa	-	-	-	-	-	
Sigfox						-

RFID/ NFC

Boards & Systems | Storage | Displays | Wireless

	FCL Components	GARMIN	GIANTEC	IDTRONIC	Insight SiP	Minew	Murata	NORDIC	ROHM
Passive Reader Modules	•		•	•					•
Passive Transponder Chips			•						
Passive Transponder Devices			-	-			-		
Passive Reader Chips			-						
NFC Pairing Chip		-			-	-	-	-	

Hardware Security Solutions

	Infineon
Authentication	•
Trusted Computing	-

ZigBee

	EnOcean (Dolphin)	FCL Com- ponents	GARMIN	Infineon	Insight SiP	iVativ	Minew	NORDIC	Panasonic	ROHM
System on Chips				•				-		
Modules	•	•	•		•	•	•		•	

WIFI

	Advantech	Asus	FCL Com- ponents	Infineon	Insight SiP	intel	iVativ	Minew	Murata	NORDIC	Panasonic	ROHM	SILEX	TI 11
Modules WiFi a/b/g/n/ac			•		•	-	-		-		-	•	-	•
Modules WiFi 6 (ax)					•	•		•	•		•		•	•
Modules SubGHz-WiFi (ah)													-	
Cards WiFi a/b/g/n/ac	•					•	•						•	
Cards WiFi 6 (ax)						•					•			
Chips WiFi a/b/g/n/ac/ax				•					-	-				
Access Points/ Gateways/ Routers	•	•					•	-					-	

Accessories

	2J Antennas	Advantech	CHINMORE	EnOcean (Dolphin)	GradConn	Kyocera AVX	Molex	Pulse a YAGEO comp.	YAGEO Group
Adapter Cables									
Antennas (internal)									-
Antennas (external)						-			-
Antennas (surface mounted)						-	-		-
SIM-card Holders					•	-	-		
Energy Harvester									

Special Wireless Techn.

GNS
•

UWB

	Insight SiP	Minew	Murata
odules	-		-







Cellular 5G Modules and M.2 Mini Cards FE910C04 5G Rel17 + LTE Cat 4 & FN920C04 5G Rel 17 + LTE Cat 4




devices in mind, 5G connects a higher density of devices at higher speeds and makes things lag nearly non-existent. As a result, 5G creates an excellent user experience irrespective of what application, device or service you touch. Previously, the focus on 5G has been primarily on its remarkable speed and minimal latency. However, the truth is that 5G represents a novel and costly areas with coverage.

5G RedCap (Reduced Capacity)

is the current cellular communication system generation. With IoT-enabled emerges as a potential solution to this challenge, offering a compromise by providing some of the speed and low latency benefits of full-fledged 5G at a significantly lower cost. The technology is tailored for use cases where ultralow latency isn't critical, but a decent level of data transfer speed is necessary to support the requirements of advanced applications in the future with throughput rates of 150Mbps for downloads and 50Mbps for uploads. It finds technology that remains inaccessible for numerous IoT applications, even in utility in applications such as wireless industrial sensors, video surveillance systems, and smart wearable devices.

Key Features

- 5G Sub.6 FDD and TDD operation in 5G NR Standalone: DL: 220 Mbps & UL: 50 Mbps
- LTE Cat 4: DL: 150 Mbps & UL: 50Mbps
- Support for GPS, GLONASS; Beidou, Galileo, QZSS
- Industrial temperature range: -40°C to +85°C
- GNSS with support for L1 und L5 frequencies and antenna port





www.rutronik.com/EMBEDDED

Product	Description	Dimensions	Applications	Technology	
FE910C04 5G Rel 17 + LTE Cat 4	FE910C04/FN920C04 6G Rel 17 +LTE Cat 4 worldwide facilitates 5G mid-speed connectivity by utilizing the most recent 3GPP Release 17 Redcap technology, 5G connectivity provides resilient and future-proof performance and efficiency, providing 5G connectivity for the most demanding IoT applications	Cat 4 worldwide facilitates 5G mid-speed connectivity by utilizing the most recent 3GPP Release 17 Redcap technology. 6G connectivity provides resilient and xE910 module family Providing 5G NR radio access technology a 28.2 x 28.2. x 2.2 mm family form factor Weight: 5g		 Video surveillance and monitoring Industrial Routers and Gateways EV Charging infrastructure Machine Telematics 	5G RedCap
FN920C04 5G Rel 17 + LTE Cat 4		 FN920C04 with M.2 form factor is part of Next Generation Form Factor (NGFF) compatible with Telit Cinterion 4G LTE and 5G data cards Dimensions: 30 x 42 x 2.3 mm 	 Cellular Router and Gateways Fixed Wireless Access (FWA) Connected Healthcare Video Surveillance 		

Cellular LTE Cat 1 bis LE910Q1 LTE Cat 1 bis 10/5 Mbps Mbps



LTE Cat 1 bis technology provides the latest wireless communication standard for IoT and M2M deployments, designed for optimized and powerefficient connectivity for IoT devices with its extended discontinuous recpetion (dDRX) and power-saving mode (PSM) for longer sleep cycles. With its enhanced power efficiency, Cat 1 bis is highly recommended for applications that require higher performance compared to Cat M1 and NB-IoT and where devices need to operate in remote or hard-to-reach locations.

Backed by field-proven technology, Telit Cinterion's LE910Q1 guarantees stable and reliable connectivity for uninterrupted operations. With a singleantenna operation and an optimized hardware design without compromising on performance while ensuring low-power consumption for efficiency. The module offers GNSS functionality concurrent with LTE, enabling continuous tracking for enhanced reliability.

Key Features

- Part of Telit Cinterions flagship xE910 module family
- LTE FDD Cat 1 bis 3GPP Rel 13 compliant
- LTE Cat1 bis: UL up to 5 Mbps & DL up to 10 Mbps
- Single-antenna operation for cost-efficient HW design
- Low power consumption
- GPS, GLONASS, Beidou, Galileo, QZSS
- Industrial temperature range: 40° C to +85° C



Description	Dimensions	Applications	Technology
LE910Q1 Cat 1 bis module is suitable for various IoT applications for data transmission and IoT deployments where 3GPP LPWA technologies have not yet been activated. With use of only one single antenna, the costs are optimized	Dimensions: 28.2 x 28.2 x 2.4 mm	 Data and mobile applications Security panels (data-only) Telematics Asset tracking 	■ LTE Cat 1 bis









IoT Terminals

LT910-EUbis – LTE Cat.1 bis Terminal for cost-optimized application

The LT910-EUbis is a small yet durable IoT device crafted for LTE network usage, with the capability to switch to GSM network when needed. It utilizes the TelitLE910R1-EU module and is tailored for industrial purposes, offering an economically efficient LTE Cat 1bis Terminal suitable for European applications.

Key Features

- LTE FDD Cat.1 bis, 3GPP release 10 compliant
- Operational temperature range: -30° C to +75° C
- Support of low-power mode
- Durable and compact housing for industrial use
- LTE Cat.1 bis uplink up to 5Mbps and Downlink up to 10 Mbps
- FME antenna connector, RS232 (V.24/V.28) on Sub-D; USB
- FOTA Update
- SIM application Tool Kit 3GPP TS
- **51.01**
- Power connector 6P6C modular jack



Description	Dimensions	Applications	Technology
LT910-EUbis is based on Telit LTE Cat.1 bis module LE910R1-EU with GSM fallback. Terminal offers standard industrial interfaces and facilitates secure, speedy, and dependable data transmission	77 x 66 x 26 mm	 Monitoring of vending machines Monitoring of data from industrial plants Intelligent control and monitoring of grids Transmission of meter readings from electricity, gas, and water meters Live transmission of video images Monitoring of heating, ventilation and air conditioning 	LTE Cat.1 bis









EWM-C117FL

AIW-355

AIW-344

EWM-G109H01E

Cellular Mini PCIe Data Cards

EWM-C117FL

Wide-Temp 4G/LTE, Full-size Mini PCIe Card

Features

- 4G/LTE Bands Cat. 4, 3G UMTS/HSPA, 2G GSM/GPRS/EDGE
- HSDPA 7.2Mbps, HSUPA 5.76Mbps
- U-blox TOBY-L2
- Operating temperature: -40 to +85 °C
- PCI Express mini-card rev. 1.2
- 2 RF Antenna Coaxial Connectors
- Windows 7/8.x/10, WinCE 5.0/6.0, Linux 2.4.x/2.6.x, Mac
- 50.85 x 29.9 x 6.2 mm

AIW-355

5G(Sub-6G)/LTE/WCDMA M.2 3052 Card

Features

- M.2 Key-B Card
- 5G NR SUB6: NR: n1, n3, n5, n8, n20, n28, n38, n41, n77, n78, n79
- **4**G LTE FDD: Band 1, 3, 5, 7, 8, 19, 20, 28
- **4**G LTE TDD: Band 38, 40, 41, 42, 43
- Qualcomm SDX55 Chipset
- 4 x 4 NR Sub6 EN-DC MAX 4.1 Gbps (DL) / 525 Mbps (UL)
- USB 3.0/3.1 Interface
- Windows 10, Linux (Ubuntu 20.04)
- Dimension: 30 x 52 x 2.3 mm

AIW-344

Wide-Temp 4G/LTE, Full-size Mini PCIe Card

Features

- Qualcomm MDM9X07
- 4G LTE FDD: Band 1, 3, 5, 7, 8, 20, 28
- 4G LTE TDD: Band 38, 40, 41,
- HSPA/UMST: Band 1, 5, 8
- Antenna: 2 LTE Antenna coaxial Connectors + 1GPS antenna connector
- Low power idle mode current

- Windows 7/8.x/10, Linux
- Standard mini PCIe full-size 29.9 mm x 50.85 mm

EWM-G109H01E

Embedded Multi-GPS/ **GNSS Module**

- Half-size Mini PCIe card
- Multi-GNSS (GPS, GLONASS, BeiDou Galileo, QZSS and SBAS)
- Receiver Type
- 72 Channels
- GPS/QZSS L1 C/A, GLONASS L1 L10F, BeiDou B1, SBAS L1 C/A: WAAS/EGNOS/MSAS,
- Galileo-ready E1B/C
- Time-To-First-Fix (GPS + GLONASS)
- Cold Start: 26 s
- Hot Start: 1.5 s
- Aiding Start: 2 s
- Sensitivity (GPS + GLONASS) Tracking & Navigation: -167 dBm
- Reacquisition: -160 dBm
- Cold Start: -148 dBm
- Horizontal Pos. Accuracy SBAS: 2.0 m
- Time Pulse Config.: f=0.25...10 MHz
- Dynamics < 4 g
- Operating Temperature -40 to +85 °C









GNSS

EWM-G110H01E

Industrial GPS USB Half Mini PCI-E Card

Features

- 72-channel u-blox NEO-M8 engine
- GPS/QZSS L1 C/A,
- GLONASS L1 L10F.
- BeiDou B1, SBAS L1 C/A: WAAS/EGNOS/MSAS, Galileo-ready E1B/C.
- U-Blox M8 position engine with over 2 million effective correlators featuring < 1 s acquisition, -160 dBm cold start acquisition sensitivity and 20 Hz update rate.

ADVANTECH

- Supports u-blox' Assist Now Online / Assist Now Offline / AssistNow Autonomous A-GPS services and is OMA SUPL / 3GPP compliant
- Open sky cold start 26 second / Aided starts 3 second
- SBAS: WAAS, EGNOS, MSAS
- Accuracy 2.5 m CEP RoHS compliance
- 1 USB 2.0
- PCI-Express Mini or Half Mini Card form factor



2JR02ba2

GNSS USB Receiver with Telit SL869 Receiver

Features

- Interface: USB 2.0
- Cable length: up to 10 m
- Impedance: 50 Ohm
- Polarization: RHCP
- Gain: 3dBiC
- Voltage supply: 3.7 V to 6 V
- Current: 65 mA Max.
- Operating temperature: -45 °C to +85 °C



WiFi

EWM-W172H01E

USB 802.11ac/a/b/g/n 2T2R Wi-fi + Bluetooth 4.2 Mini PCle Card

Features

- Main Chipset: Realtek RTL8822BU-CG
- Interface: PCI Express mini-card rev. 1.2
- Form Factor: USB signal with Half-size Mini PCIe card
- Security: WEP 64/128-bitm WPA, WPA2
- OS Supported: Windows 7,8.1,10 / Linux / Android
- Operating temperature: -20 to +70 °C



EWM-W157M201E

USB 802.11ac/a/b/g/n 2T2R Wi-fi + Bluetooth 4.2 Mini PCIe Card

Features

- Main Chipset: Realtek RTL8821CE-CG
- Interface:
- Wi-Fi: PCI-E
- Bluetooth: USB
- Form Factor: M.2 2230, A-E Key card
- Security: 64 / 128-bit WEP
- OS Supported: Windows 7/8.x/10
- Operating temperature: 0 to +70 °C



ADVANTECH

AIW-154

IEEE 802.11ac/a/b/g/n and BT 5.0 M.2 2230 Module

Features

- Main Chipset: NXP 88W8997
- WiFi: PCI-E Bluetooth: UART
- Linux (open source), Recommend Kernel V4.0 and above
- 2Tx/2Rx
- WAPI, WEP 64 / 128-bit, WPA, WPA2, WPA3
- Operating temperature: -30 to +85 °C
- 30 x 22 x 2.85 mm



EWM-W193H01E

802.11 ac/a/b/g/n +

'BT 5.0 Half Mini-PCle Module

- Windows 10, Linux (Open Source), Recommend Kernel v4.0 and
- Support for BT & WLAN Co-existence
- RoHS Compliance
- Frequency Band (2.4/5Ghz)
- WAPI, WEP 64/128-bit, WPA, WPA2 security support
- 2Tx/2Rx
- Operating temperature: 0 to +70 °C
- 30 x 26.8 x 2.5 mm









Intel WiFi 5, WiFi 6, WiFi 6E and WiFi 7 M.2 Cards



www.rutronik.com/EMBEDDED

WiFi



Since more than 20 years WiFi is connecting the world and the technology is developing fast. Intel is participating in this development and offers various solutions, to fullfill users different requirements. From WiFi 5 (IEEE 802.11 ac), over WiFi 6/6E (IEEE 802.11 ax) to the newest evolution WiFi 7 (IEEE 802.11 be), Intels offers M.2 cards in different versions.

Туре	WiFi 5 9560*	WiFi 5 9462*	WiFi 5 9461*
Code Name	Jefferson Peak 2	Jefferson Peak 1	Jefferson Peak 1
Estimated SW support until		Q4 2026	
TX/RX Streams	2x2	1	х1
Bands	2.4 GHz, 5 GHz		
Max Speed	1.73 Gbps	433 Mbps	433 Mbps
Integrated Bluetooth	V5.1		
From Factor	M.2 2230 M.2 1216 (SMD)		
Supported Operating Systems	Microsoft Windows 10, Linux, Chrome		
System Interface Type	CNVio, GPIO		
Use Conditions		PC Client	
vPRO support possible	Yes	No	No

Туре	WiFi 6E AX210	WiFi 6E AX211*	WiFi 6E AX411	WiFi 7 BE200**	WiFi 7 BE201	WiFi 7 BE202	
Code Name	Typhoon Peak 2	Garfield Peak 2	Garfield Peak 4	Gale Peak 2	Fillmore Peak 2	Misty Peak 2	
Estimated SW support until	Q4 2028	Q4 2028	Q4 2028	Q3 2030	N/A	Q3 2030	
TX/RX Streams		2x2					
Bands		2.4 GHz, 5 GHz					
Max Speed	2.4 Gbps	2.4 Gbps	3 Gbps	5.8 Gbps	5 Gbps	2.4 Gbps	
Integrated Bluetooth	V5.2			V5.4			
From Factor		M.2 2230 M.2 1216 (SMD)					
Supported Operating Systems	Windows 10, 64-bit, Goo- gle Chrome OS, Linux	Windows 10, Linux	Windows 10, Linux	Windows 11, Windows 10, Linux	Windows, Linux, ChromeOS	Windows 11, Windows 10, Linux	
System Interface Type	PCIe (WiFi), USB (BT)	CnVio2	CNVio2	PCIe (WiFi), USB (BT)	CNVio3	PCIe (WiFi), USB (BT)	
Use Conditions	PC Client, Industrial, Embedded	PC Client	PC Client	PC Client, Industrial, Embedded	PC Client	PC Client	
vPRO support possible	Yes	Yes	Yes	Yes	Yes	No	

^{*}CRF (Companion RF) modules

SX-PCEAN2

802.11 a/b/g/n Mini PCIe Radio Module with Industrial Temperature Support

Features

- Atheros AR9582 [commercial] / AR9592 [Industrial] highly integrated chip set
- IEEE 802.11a/b/g/n compliant 2.4/5 GHz dual band
- 2x2 MIMO performance with data rate up to 300 Mbps
- PCI Express Mini Card 1.2 compliant
- Supports open source ath9k driver
- Linux supplicant available on request for WPA/WPA2-PSK & 802.1x EAP
- Customized Driver development available on request
- Freescale i.MX 6 support
- IEEE 802.11e QOS support available
- IEEE 802.11e QOS support



SX-PCEAC

802.11a/n/ac PCI Express Wireless LAN Module

- Qualcomm Atheros QCA9880 chipset
- 3x3 SU-MIMO enhances high speed and stability
- IEEE 802.11ac(Wave1)/ a/n/e/h/i
- Silex Linux reference driver with IEEE802.11x EAP support
- Wide band 80 MHz mode ■ High density modulation mode (256QAM)









^{**}Still in development phase of embedded and industrial versions

WiFi







SX-PCEAX - Next Generation

IEEE 802.11 a/b/g/n/ac/ax (2x2) plus Bluetooth PCle Combo Module

- Based on Qualcomm QCA2066
- Tri-Band Wi-Fi Module with 802.11ax WLAN plus BT 5.2
- Bluetooth v5.2 (BR/EDR/HS/LE Compliant)
- Interface:
- WLAN: PCIe 3.0
- Bluetooth: USB 1.1
- Form Factors:
- SX-PCEAX-SMT: 14.0mm x 8.0mm x 1.9mm
- SX-PCEAX-HMC: 29.85mm x 26.65mm x 2.9mm
- SX-PCEAX-M2: 22.0mm x 30.0mm x 2.7mm
- FCC/IC/CE/TELEC Certification

SD-330AC

802.11 a/b/g/n/ac Wireless Serial Device Server

Features

- Device interface: Single serial port: RS-232C
- Industry-leading security including WPA and WPA2, plus 802.1x authentication with the most commonly used EAP types
- Dual band IEEE 802.11a/b/g/n/ac support on the SD-330AC allows communication in the 2.4GHz and 5GHz bands. Radio interference in the commonly used 2.4GHz band can be avoided by utilizing 5 GHz
- Virtually any client device can remotely control and monitor your serial devices including computers (Windows, Mac, Linux), mobile devices (Android, iOS), and virtual servers (VMware, Citrix, Microsoft Terminal Server and Hyper-V)
- No special drivers or applications are needed to use the serial devices: Drivers and applications that worked when the serial device is directly connected to the computer will continue to work across the network connected to the SD-320AN



SX-USBAC-TAC

IEEE 802.11 a/b/g/n/ac Plus Bluetooth USB Combo Module **USB Type A Connector**

Features:

- Dual Band Support for both 2.4 GHz /5 GHz
- Single stream, 1x1 and 80 MHz band mode (when using 5 GHz)
- PHY Data Rate up to 433 Mbps
- Bluetooth v5.0 (BR/EDR/LE Compliant)
- Rx Diversity with Wi-Fi/BT co-existence
- Interface:
- WLAN: USB 2.0
- Bluetooth: USB 1.1
- Surface mount, USB Type-A connector
- FCC/IC/CE/TELEC Certification

SX-NEWAH

Industry's First 802.11ah Wi-Fi Solution for IoT Devices

Features

- IEEE 802.11ah (1x1) Wi-Fi module with Sub 1 GHz license-exempt band
- Newracom NRC7292 SoC
- Dedicated SPI interface for host
- Hosted wireless station and AP radio module
- PHY Data rate of 150 Kbit/s to 15 Mbit/s

This unique solution enables optimized interoperability of data transfer with existing Wi-Fi networks and performs a data transfer with a range of up to 1 km with low power consumption.

SX-NEWAH opens up unlimited possibilities for various remote monitoring applications such as industrial sensors, elderly monitoring, security surveillance, building automation and agricultural IoT.



iVativ's Dual Band Wi-Fi AC Cards



iVativ is a global wireless technology company offering a wide range of certified infrastructure products targeting applications suited to the next-generation Internet of Things (IoT).

The iVativ products are ideally suited for existing and emerging markets such as smart medical, smart retail, wearables, industry 4.0, smart energy, smart home, automotive and in-vehicle infotainment. The team at iVativ strives to support customers in realizing and achieve their end product vision, to which iVativ brings decades of experience in wireless IoT technology. iVativ's solutions include wireless modules with software drivers for hosted and embedded architectures as well as intelligent sensor platforms.

Device management, data collection and analytics are enabled through device and connectivity management software.

iVativ BALI

IEEE802.11a/b/g/n/ac Wi-Fi + Bluetooth 5.0 Combo Module

The BALI is a high-performance multi-protocol certified wireless module supporting dual-band 1-stream (1T1R) 802.11 a/b/g/n/ac Wi-Fi and BT5.0. It is based on the Qualcomm QCA9377 SoC. The BALI module is available with different Host interface supports e.g. PCIe, USB, SDIO. It is also available as solderable M.2 version also as M.2Card (1630, 2230) and Full and Half sized mini PCle Card.

Wi-Fi Features

- Industry proven best performing Wi-Fi Technology supporting low power dual band (2.4 and 5 GHz)
- 1-steam MU-MIMO 802.11ac
- WLAN Encryption: WEP, TKIP, AES
- 802.11ai: FILS-Skin STA mode
- Operating modes: STA and SoftAP, P2P Group owner, P2P Client, Support for multiple BSSID

Bluetooth Features

- Bluetooth 5.0 HS and BLE
- Supports Bluetooth for Class-1 and Class-2 transmissions





iVativ EVIA

IEEE802.11a/b/g/n/ac Wi-Fi Module

The EVIA is a high-performance multi-protocol certified wireless module supporting dual-band 1-stream (1T1R) 802.11 a/b/g/n/ac Wi-Fi. It is based on the Qualcomm QCA9377 SoC. The EVIA module is available with different Host interface supports e.g. PCIe, USB, SDIO. It is also available as solderable M.2 version also as M.2Card (1630, 2230) and Full as well as Half sized mini PCle Card.

Wi-Fi Features

- Industry proven best performing Wi-Fi Technology supporting low power dual band (2.4 and 5 GHz)
- 1-steam MU-MIMO 802.11ac
- WLAN Encryption: WEP, TKIP, AES
- 802.11ai: FILS-Skin STA mode
- Operating modes: STA + SoftAP, P2P Group owner, P2P Client, Support for multiple BSSID









Ready to use Energy Harvesting Solutions



EMSI Easyfit IoT Multi-Sensor

The EMSI, which is based on the STM 550 multisensor, is a true all-round talent among the energy self-sufficient wireless sensors. EMSI enables the realization of wireless energy harvesting sensors that communicate on the basis of the BLE and the EnOcean radio standard.

The EMSI is available in 868 MHz (Europe), 902 MHz (North America), 928 MHz (Japan) and 2.4 GHz BLE. Wall or device mounted sensor applications for measuring humidity, temperature, acceleration/orientation or lighting are the key applications of the EMSI Multi-Sensor.

- Self-powered via ambient indoor light maintenance-free, no battery changes required thanks to energy harvesting technology
- One size fits all easy product integration into different housing designs (Original PTM form factor)
- Highly flexible, simply attach it where the data is required – on walls, ceilings, windows, doors, furniture, on active devices such as air-conditioning units, towel dispensers and valuable assets (printers, copiers, medical equipment and vending machines etc.)
- Seamless integration into smart systems due to wireless communication based on open standards (EnOcean; Bluetooth®)
- One sensor equals a basket of metadata for highly efficient building automation, smart home, IoT (e.g. space optimization management, digitized facilities services, predictive, maintenance, activity measurement, artificial intelligence)
- AES-128 security



USB Gateway: USB300 / USB 400J / USB500U

USB 300/400J/500U is a small USB stick which connects gateways and smart home servers to the world of EnOcean based radio products.

Features

- Frequency/antenna:
- USB 300: 868.300 MHz / PCB antenna
- USB 500U: 902.875 MHz / PCB antenna
- USB 400J: 928.350 MHz / PCB antenna
- Modulation type:
- USB 300: ASK 868 MHz¹⁾
- USB 500U: FSK 902 MHz¹⁾
- USB 400J: FSK 928 MHz¹⁾
- Operating temperature:
- -20°C to +50°C (max. 90% r.h.)

1) According to ISO/IEC 14543-3-1x

- Output Power:
- USB 300: max. 6,7 dBm (radiated)
- USB 500U: typ. 1 dBm (conducted)
- USB 400J: typ. 0 dBm (conducted)
- Sample image: USB 300 / USB 500U (white housing)



- Radio Regulations:
- USB 300: CE (EU) / UKCA (UK)
- USB 500U: FCC (US) / ISED (CA)
- USB 400J: MIC/ARIB (Japan)
- Sample image: USB 400J (transparent housing)



Easyfit Bluetooth Single / Double Rocker Wall Switch EWSSB / EWSDB

USB 300/400J/500U is a small USB stick which connects gateways and smart home servers to the world of EnOcean based radio products.

Features

- Radio Transmitter:
- PTM 215B pushbutton module with integrated antenna
- Energy Source:
- Electro-dynamic energy generator, maintenance free
- Frequency / Protocol: 2.4 GHz / Bluetooth Low Energy (BLE)
- Range: Within one room (up to 10 m line of sight)
- Channels: 2 or 4 (single or double rocker with medial position, pressed/released)





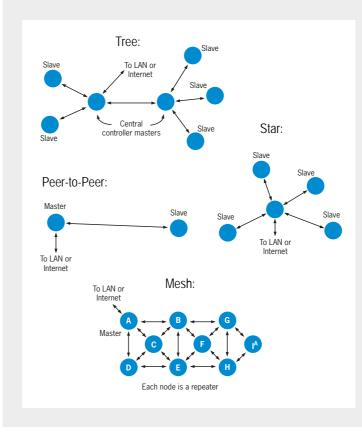


What is ANT™

ANT™ is a practical wireless sensor network protocol. It offers an ultralow-power, short-range wireless technology running on the 2.4 GHz ISM band. It handles peer-to-peer, star, tree and fixed mesh topologies. Application examples for ad-hoc mesh techniques are also available.

More Information

www.rutronik-tec.com/ant



ANT USB Stick - ANT USB-m

Key Benefits

- The ANTUSB-m is a USB dongle that provides a quick and easy solution for Windows PC, Mac and Android equipment with an USB type A port to connect to ANT wireless networks
- Provides enhanced ANT core features, such as proximity search and frequency agility
- Up to 8 ANT channels available
- WHQL certified Windows driver for Windows XP, Vista, 7 and 8
- No driver installation required on Mac OS X10 and above

Key Features

- 78 selectable RF channel
- ANT channel combined message rate up to 190 Hz (8byte data playload)
- Minimum message rate per ANT channel 0.5 Hz
- Burst transfer rate up to 60 Kbps (true data throughput)
- -40 °C to +85 °C operating temperature

Application Fields

Applications running on computers or equipment often act as the hub node of a network. Through the use of the ANT USB stick the application can receive, store, analyze and display data collected from ANT sensors or other wearable or portable hub devices, e.g. watches and bike computers.

The application may also serve as the gateway to the Internet for cloud

The ANTUSB-m is a miniature design. When plugged in, the majority of the body is buried inside the computer or equipment.





www.rutronik.com/EMBEDDED



Transponder Applications Examples

ISO and Hybrid Cards Available 125 kHz, 13,56 MHz and UHF IC technologies.
Cards can be customized with different personalization and encoding options

Smartlabels and Tickets Adhesive labels, Windshield Labels Multi-Purpose Labels, Logistic Single Labels



Special Tags On-Metal Tags, High Temperature Tags, Laundry Tags, Heavy Duty Tags, etc.



Keyfobs and Wristbands

All keyfobs and wristbands are waterproof and can be printed and personalized.







These tags are all available with different diameters, with printing and with/without centre hole.



TRONIC

RFID

RFID Stick Reader Evo

The RFID Stick Reader EVO is a compact RFID reader and writer with adjustable performance. Its practical USB interface is used for the fast transfer of data as well as the power supply. Thanks to the IP40 protection class, it can withstand dust and other foreign objects up to 1 mm.



Product Features

- Dimensions: 83.5 x 36 x 11.2 mm
- Housing-Material: ABS
- Power Supply: 5V DC, via USB
- Operating Systems: Windows XP, Vista, 7, 8, 8.1, 10
- Antenna: integrated
- Interface: USB VCP, HID

The RFID Stick Reader EVO is available in the following versions

FreqRange	Frequency	Standard
UHF	868 – 916 MHz	Standard ISO 18000-6C incl. Class 1 Gen 2
HF	13.56 MHz	ISO 14443 A/B, ISO 15693 MIFARE Family

Desktop Reader EVO

iDTRONIC's Desktop Reader EVO is an easy-to-use RFID Reader/Writer which uses the USB 2.0 interface for high-speed data transfer. A Multi-LED illuminated frame is included, turning on during reading process. It comes with

a full SDK and a MS Windows based application SW. Additionally, Keyboard Emulation (KEMU) is optional for all Versions.

Product Features

- Dimensions: 125 x 70 x 26 mm
- Housing-Material: ABS
- Power Supply: 5 V_{DC} , via USB
- Operating Systems: Windows XP/7, Linux
- Antenna: Integrated
- Interface: USB 2.0, cable length 1.2 m

The Desktop Reader EVO is available in the following versions

FreqRange	Supported Standards / Card Types
UHF	ISO 18000-6C incl. Class1 Gen2
HF	MIFARE* Classic 1K, 4K; MIFARE Ultralight*; MIFARE Pro; AT88RF020; 66CL160S; SR176; SRIX4K (TYPE-B); I-Code2; TI RFid Tag-it HF-I; EM4135; EM4034 Read only UID of all other ISO 14443A/B, ISO 15693 cards
LF	ISO 11784, ISO 11785
LEGIC	ISO 14443A/B; ISO 15693; LEGIC Prime/Advant
TEMIC	TEMIC 55x7

BLUEBOX Professional RFID

BLUEBOX professional RFID is a family of highly sophisticated RFID controllers, readers, antennas and solutions allowing easy system integration.

BLUEBOX Unique Advantages:

- Ruggedized product design and enclosures (All components minimum IP67 or IP54)
- Available for
- UHF 860-960 MHz (ISO18000-6C, EPC Class1 Gen2),
- HF 13.56 MHz (ISO15693, ISO14443A/B, ISO 18000-3)
- LF 125 kHz (ISO18000-2, ISO11784/11785)
- Solutions for Near Field, Short-, Mid- and Long-Range appl.
- Contr. with integr. antenna or for running 1, 2 and 4 antennas
- Extended range of application specific antennas
- Outstanding read / write performance and reading distances
- Possibility of using diff. RFID standards in parallel in one application
- Multiple Interface Options
- (USB, CANbus, RS232/485, Ethernet, Profibus, Profinet, etc.)
- Integrated Webserver for remote access to Controller
- Suitable for Stand-Alone operation
- Integrated I/O ports
- Micro SD slot for memory extension
- Diagnostic interface
- Several Standard Read Modes like Buffered Read Mode, Scan Mode, Notification Mode, RSSI Mode
- Unique SDK for all BLUEBOX products
- BLUEBOX SHOW applications software
- M12 connections for trouble-free and secure connection and installation (optional RJ45 for UHF CX Controller)

Passive RFID Transponders – Overview

With its large portfolio of chips iDTRONIC covers the total frequency bandwith of LF, HF and UHF RFID Transponders.

Freq.	IC Version	ISO-Standard	Memory Cap.
	NXP NTAG203	ISO/IEC 14443A	168 Byte
UHF	Alien UHF Higgs 3 Gen2	ISO/IEC 18000-6C	64 Byte
	UHF U-Code Gen2	ISO 18000-6C	16 Byte
	NXP Mifare Ultralight (UL)	ISO 14443 A	64 Byte
	NXP Mifare Ultralight (UL) C	ISO 14443 A	192 Byte
	NXP Mifare Classic Mini	ISO 14443 A (1-3)	320 Byte
	NXP Mifare Classic 1K	ISO 14443 A	1024 Byte
	NXP Mifare Classic 4K	ISO 14443 A	4096 Byte
	NXP Mifare MF1S20 (mini)	ISO 14443	A 320 Byte
	NXP Mifare MF1S50 (1K)	ISO 14443 A	1024 Byte
	NXP Mifare MF1S70 (4K)	ISO 14443 A	4096 Byte
	NXP Mifare DESFire EV1 (2K)	ISO 14443 A (1-3)	2048 Bytes
	NXP Mifare DESFire EV1 (4K)	ISO 14443 A (1-3)	4096 Byte
	NXP Mifare DESFire EV1 (8K)	ISO 14443 A (1-3)	8192 Byte
	NXP Mifare Plus S 2K	ISO 14443 A	1 kB
HF	NXP Mifare Plus S 4K	ISO 14443 A	4 kB
	NXP Mifare Plus X 2K	ISO 14443 A	1 kB
	NXP Mifare Plus X 4K	ISO 14443 A	4 kB
	NXP I-Code SLI	ISO 15693	128 Byte
	NXP I-Code SLI-S (2K)	ISO 15693	256 Byte
	LEGIC MIM256	ISO 14443 A	256 Byte
	LEGIC MIM1024	ISO 14443 A	1024 Byte
	TI Tag-it HF-I	ISO 15693	256 Byte
	LEGIC Advant 1024	ISO 14443 / 15693	128 Byte
	LEGIC Advant 2048	ISO 14443 / 15693	256 Byte
	STM SRI512	ISO 14443 B	64 Byte
	STM LRI2K	ISO 15693	256 Byte
	STM SRI4K	ISO 14443 B	512 Byte
	Contactl. EM4100/4200	Read Only	8 Byte
	Contactl. Card EM4450/4550	ISO 11784/85	125 Byte
	Atmel Temic 5567	ISO 11784/88	363 Byte
LF	NXP Hitag 1	ISO 11784/88	256 Byte
	NXP Hitag 2	ISO 11784/88	32 Byte
	NXP Hitag S256	ISO 11784/88	256 Byte
	NXP Hitag S2048	ISO 11784/88	2 kB

















		-				_ ~ _
FreqRange	Desktop Reader	Various Controller with integrated Antenna	Various Controller with up to 4 ports for external Antenna	M30 Cylindrical Reader (metal)	Various M18/M30 Cylindrical Antennas	Various other short range, mid range and long range Antennas
UHF Reading Distance	Up to 30 cm	Up to 3 m	Up to 10 m	up to 50 cm*	Up to 20 cm	
HF Reading Distance	Up to 15 cm	Up to 15 cm	Up to 15 cm	Up to 8 cm	Up to 6 cm	Up to 80 cm
LF Reading Distance	Up to 10 cm	Up to 15 cm	Up to 30 cm	Up to 6 cm	Up to 8 cm	Up to 13 cm
*IP67						









Internal Antennas

	В.	51.			0.														
Manufacturer	Part	Picture	ŋ	36	1	tandar dard					Type	cles	iin (dBi)	.y (%)	Ē	tion	Cable Length (mm)	lor	ıce
2			GSM / 2G	UMTS/3G	LIE/4G	5G (Sub6Ghz) ISM Standard	Ringtooth		GNSS		Antenna Type	Frequencies	Peak Gain (dBi)	Efficiency (%)	Size (mm)	Polarization	Cable Lo	Connector	Impedance
	2JF0415P	•				х					FPC / Adhesive	868 MHz 915 MHz	2.7	58 77	25 x 70 x 0.2	Linear	100	U.FL com- patible	50
	2JF0302Pa x										FPC	2.4 GHz 5 GHz	3.2	>50%	22.4 x 20.6 x 0.2	Linear	100	U.FL/ I-PEX	50
27	2JF0424P							FPC	968-960 MHz 1710-2170 MHz 2500-2700 MHz	1.5 3.1 3.5	58% 74% 61%	136.8 x 32.6 x 0.2	Linear	150	U.FL/ I-PEX	50			
	2JP0424P	~	х	X	x						FPC	968-960 MHz 1710-2170 MHz	1.2 4.0	56% 66%	113 x 8.5 x 0.8	Linear	100	U.FL/ I-PEX	50
	WxP3015W08			i	Ī				x		FPC	2500-2700 MHz 2.4-2.48 GHz	5.6 < 3.0	78% 65%	30 x 15.5 x 0.8	Linear	100	U.FL com-	50
AVX ethertronics											5.15-5.85 GHz 698-960 MHz	< 6.7 *	61% 7400%				patible		
± ±	1002289	4	х	х .	x						FPC	1710-2690 MHz	*	5800%	53.6 x 25.1 x 0.2	Linear	25	U.FL/ I-PEX	50
	1052630003	~	х	x	x						FPC / Adhesive	824-960 MHz	2.2		106.7 x 13 x 0.1	Linear	200	U.FL/ I-PEX	50
												1710-2690 MHz 2.4 GHz	3.0	>80	25.0 - 45.0				
	479501011	11			x x x						FPC / Adhesive	5 GHz	4.8	>75	35.9 x 15.9 x 0.1	Linear	150	U.FL/ I-PEX	50
molex	1052620001	~				х					FPC / Adhesive	868 MHz	0.4		79 x 10 x 0.1	Linear	100	U.FL/ I-PEX	50
		agree .										915 MHz 2.4 GHz	3.2	62% (Port1), 72% (Port2)	55.2 x 19.2			U.FL/	
	2084820150					Х	Х		Х		FPC / Adhesive	5 GHz	5.7	70% (Port1), 66% (Port2)	x 0.16	Linear	150	I-PEX	50
	2065600100	1								Х	FPC / Adhesive	1561 MHz 1575 MHz	1.0	>72 >72	40.4 x 15.4 x 0.1	Linear	100	U.FL/ I-PEX	50
							1602 MHz	1.37	>73		Linear								

	Part	Picture		Standard																	
Manufacturer			GSM / 2G	UMTS / 3G	LTE / 4G	5G (Sub6Ghz)	ISM Standard	1	Bluetooth	WLAN	GNSS		Antenna Type	Frequencies	Peak Gain (dBi)	Efficiency (%)	Size (mm)	Polarization	Cable Length (mm)	Connector	Impedance
		4												2.4 GHz	2.6	>55	20 5 20 5			11.51.7	
	2069950150	The state of the s					X		х	Х			FPC / Adhesive	5 GHz	3.4	>71	20.5 x 20.5 x 3	Linear	150	U.FL/ I-PEX	50
							Г	Ī						698 MHz	1.8						
molex	1462340100		х	Х	х								FPC / Adhesive	1500 MHz	2.8	>70	140 x 20	Linear	100	U.FL/ I-PEX	50
Ε														2.7 GHz	5.0		x 0.1			I-I LX	
		A												824 MHz	0	>30					
	2072350100		х	х	х								FPC / Adhesive	1710 MHz	4.3	>60	40.4 x 15.4 x 0.1	Linear	100	U.FL/ I-PEX	50
									880-960 MHz	1	50										
	W3915		х	х							Х		PCB	1710-2170 MHz	2	75	74 x 19	Linear	100	U.FL com-	50
		1										1565-1605 MHz	0.5	55				patible			
		.,				Τ				T		2400-2500 MHz	4	50				U.FL			
	W3334B0150				х	x x	х		Adhesive	4900-6000 MHz	5.5	70	4.3 x 15.3 x 0.1	Linear	150	com- patible	50				
ø																					
Pulse														698-960 MHz 1400-1600 MHz	1.9 2.5	45 53					
	W3554B0140		х	х	х х						FPC / Adhesive	1710-2690 MHz	3.2	66	30 x 120 x 0.2	Linear	143	U.FL com- patible	50		
		U										3300-3800 MHz	3.3	57							
														4900-6000 MHz	3.5	37					
	W3312XXXXXX						x						FPC / Adhesive	863-928 MHz	0.8	45	75 x 15	Linear	100	U.FL com- patible	50
		_												2400 - 2500 MHz	4.6	81	E0 v 10 v			1151/	
0	ANTX100P001B24553	01B24553						х х					PCB	5150 - 5875 MHz	3.9	62	50 x 10 x 0,95	Linear	100	U.FL/ I-PEX	50
Yageo	ANTVARRODCCARNAGE												000	850-960 MHz	5.1	68	50 x 10 x	U	100	U.FL/	F0
	ANTX100P001BWPEN3	9	x x					PCB		1800-2100 MHz	5.0	76	0,95	Linear	100	I-PEX	50				





External Antennas


						٠.														
Manufacturer	Part	Picture	GSM / 2G	UMTS/3G		5G (SubeGhz)	ISM Standard paper	Bluetooth	WLAN	GNSS	Antenna Type	Frequencies	Peak Gain (dBi)	Eff. (%)	VSWR	Size (mm)	Polarization	Cable Length (mm)	Connector	Impedance (Ohm)
	2 12704M	1									Magnetic	824 - 960 MHz	~1.7	~49	~1.6:1	30.9 x 71.5	Linear	3000	SMA-Male	50
	2J3704M	4	X	X							Mount	1710 - 2170 MHz	~0.3	~28	~1.8:1	30.9 x 71.5	Linear	3000	SMA-Male	50
	2J6604B		х	х			х	х	х		Body Mount	824 - 2400 MHz	~2.2	*	<2.6:1	77.4 x 15.9	Linear	2500	FME-Female	50
	2 14 2000										Adhesive	824 - 960 MHz	~1.5	~43	~1.6:1	Ø77 x 12	Lincor	2000	CMA Mala	50
	2J6200PF		Х	X						Х	Mount	1710 - 2170 MHz	~0.5	~32	~2.4:1	W11 x 12	Linear	3000	SMA-Male	50
	2144020							,			Screw	2410 - 2490 GHz	~4.9	~48.7	~1.5:1	077 2 v 15	Lincor	2000	DD CMA Mala	ΕΛ
	2J6602B						Х		Х		Mount	4920 - 5925 GHz	~4.5	~29.2	~1.5:1	Ø77.3 x 15	Linear	3000	RP-SMA-Male	50
	2J5115-XXX	1					х				Adhesive Mount, Flexible	433/ 868/ 915 MHz	3,4	62,4	1,2	122 x 14 x 6	Linear	3000	multiple connec- tors available	50
											Connector	2410 - 2490 GHz	~4.0	~60	~1.4:1					
	2J0102						Х		Х		Mount	4920 - 5925 GHz	~5.2	~83	~1.7:1	56 x 9.5	Linear	-	RP-SMA-Male	50
												698 - 960 MHz	~-0.8	~35	~2.8:1	Ø77.3 x 65.5				
	2J6A24BA	2J6A24BA x	Х	х						Screw Mount	1710 - 2170 MHz	~2.5	~51	~1.7:1	Ø77.3 x 65.6	Linear	3000	SMA-Male	50	
											Would	2500 - 2700 MHz	~3.4	~49	~1.3:1	Ø77.3 x 65.7				
												698-960 MHz	~1.0	~47	~1.9:1					
	2J3024M	AM V V V					Magnetic	1710 -	~2.4	~39	~1.5:1	Ø31 x 72	Lincor	3000	SMA-Male	50				
	2J3U24W		X	Х	Х						Mount	2170 MHz 2500 - 2700 MHz	~2.1	~36	~1.3:1	W31 X 72	Linear	3000	SIVIA-IVIAIE	50
										Dody	824 -	2.2	*	<2:1		Hori-		C1(Mobile):		
2	2J6700B	1	Х	Х					Х	Х	Body Mount	2170 MHz 1575.42 MHz	max *	*	<1.2:1	77.3 x 36.5	zontal RHCP	2500	FME-Female; C2 (Navigation):	50
	2J0B15						х				Connector	433/ 868/ 915	1.2	69.3	1.8	44-48 x 19,1 x 9	Linear	_	SMA-Male SMA-Male-R/A	50
	2505.0	-								Н	Mount	MHz 698-960 MHz	~2.9	~55.6	~2.2:1	11 10 % 17/1 % 7	Linoai		Only (Maio 107)	
												1710 -	~3.2	~56.0						
		DPGF										2170 MHz 2500 -				~1.2:1	Linear	3000	SMA-Male	
	2J6050PGF		х	х	х		х		х	v	Adhesive	2700 MHz 2410 -	~2.1	~38.7	~2.2:1	80 x 76 x 16				50
	2300001 01				^		^		, and the second	Α	Mount	2490 MHz 4920 -	~3.2	~50	~1.3:1	00 x 70 x 10		3000	RP-SMA-Male	50
		111										5925 MHz	~4.2	~30	~1.3:1					
												1575 - 1606 MHz	*	*	<=1.4:1 dB		RHCP		SMA-Male	
												698-960 MHz	2.6	56	2.1:1					
	2J7624B	- (A)	х	х	х		х		х	х	Screw Mount	1710 - 2170 MHz	3.2	56	1.8:1	Ø50 x 50.08	Linear	3000	SMA-Male	50
		3									Wount	2500 - 2700 MHz	1.4	38	2.5:1					
												617-960 MHz	0.4	~50	1.6					
	2jw1483		х	х	Х						Connector	1427 - 2690 MHz	0.6	~52	1.7	192 ×	Linear	-	SMA-Male	50
											Mount	3300 - 3800 MHz	1.6	~28	6.3	20 × 18				
												617-960 MHz	1.1	~37.1	2.0					
											^	1427 - 2690 MHz	0.5	~43.3	2.6					
	2JW1183-C952B		х	х	х						Connector Mount	3300 - 5000 MHz	0.3	~35.1	2.3	135×19×10	Linear	-	SMA-Male	50
												5150 - 5925 MHz	1.6	~41.9	2.2					
												698-960 MHz	0.4	~62	2.4					
	2JW0124		х	Х	х						Connector Mount	1710 - 2170 MHz	2.6	~75	1.6	171×38×13.8	Linear	-	(RP-)SMA-Male	50
											woult	2500 - 2700 MHz	1.3	~50	2.2					

Manufacturer	Part	Picture	GSM / 2G	UMTS/3G		ISM Standard page	Bluetooth	WLAN	GNSS	Antenna Type	Frequencies	Peak Gain (dBi)	Eff. (%)	VSWR	Size (mm)	Polarization	Cable Length (mm)	Connector	Impedance (Ohm)
s	1002857								х	Helical	1575 MHz	~3.0	27	2.0:1 max	Ø15.0 x 34.93	RHCP	-	SMA-Male	50
AVX ethertronics	9000984	/				х				Screw Mount	790 MHz 868 MHz 915 MHz	~2.2 ~2.2 ~3.4	40 80 75	2.0:1	196 x 13	Linear	-	SMA-Male	50
¥	X9001546	1	х	х	Х					Connector Mount	698-960 MHz 1710 - 2690 MHz	*	~40 ~50	*	168×18	Linear	-	SMA-Male	50
	AA-C02MT07FME	1	¥							Magnetic	900 MHz	~0.45	75	1.26:1	Ø26.7 x 79	Linear	3000	FME-Female	50
	-397		^							Mount	1800 MHz	~1.05	48	1.69:1	Ø20.7 X 7 7	Eiricai	3000	1 ME-1 chiaic	30
	AA-C13M05SMA -1107	، في	х							Magnetic Mount	900 MHz 1800 MHz	~1.71	60	1.85:1 1.69:1	Ø52.2 x 343.7	Linear	3000	SMA-Male	50
	EM-B10.0X106-069						х	х		Connector Mount	2.4 GHz	~3.5	45	1.7:1	Ø67.5 x 108.0	Linear	-	SMA-Male	
	EM-W117G-2ANT -240	_				х				Connector Mount	868 MHz	0~3	*	2.0:1	Ø37 x 112.6	Vertical	-	SMA-Male	50
ore	GS-10D174MCX -198								х	Adhesive Mount	1575.42 MHz	~3.8		2.0:1	38.2 x 34.2	RHCP	300	MCX-Male	50
chinmore	CA-C09-1SMAM -094		3							Adhesive	840-960 MHz	~3.06	59	1.72:1	129.5 x 22.8	Linear	3000	SMA-Male (90°)	50
	CA-C09-13IVIAIVI -094	-6	^							Mount	1760 - 1860 MHz	~5.23	88	1.30:1	129.3 X 22.0		3000	SWA-Wale (70)	30
	EM-B9.3X33.0-168						x	х		Connector Mount	2.4 GHz	1.3	*	2.0:1	Ø9.4 x 33	Vertical	-	SMA-Male	50
	EM-9.10X55.8-058									Connector	824-960 MHz	~2.3		2.5:1	Ø6.5 x 56.6	Vertical		CMA Molo	50
	EIVI-9. 10A33.0-030	4	X	, A						Mount	1710 - 2170 MHz	~2.5		2.0.1	10.0 X 50.0	Vertical	-	SMA-Male	30
	EM-W79B-7ANT-108		х	х						Connector Mount	824 - 2170 MHz	~2.8	*	5.6:1	Ø9.3 x 114	Vertical	-	FME-Female	50
		~								Adhesive	900 -	~1,78	42	1.36:1					
	CA-C09-1FMEF-019		Х	Х						Mount	1800 MHz	~4.77	81	1.45:1	129.5 x 22.8	Linear	3000	FME-Female	50
		1/10									824 - 1710 MHz	~0.5	21						
molex	2068663000	Class			х			х	х	Adhesive Mount	1575 MHz	~2.7	23	3 max	Ø77 x 15	Linear, RHCP	3000	FAKRA	50
											2.4 GHz	3.0	27						
		11								Connector	2.4-2.5 GHz	1.9	>80					RP-SMA-	
	W5028x	11				Х	Х	X		Mount	5.15-5.85 GHz	3.8	>50	*	Ø10 x 128	Vertical	-	Male	50
											698-960 MHz	2	58	3 max					
Pulse	W5084x	-	Х	Х	X					Connector Mount	1400 - 2690 MHz	4	78	3.6 max	228.84	Vertical	-	TNC-Male/ SMA-Male	50
											3400 - 3700 MHz	5	60	3 max					
	W5017	11				х				Connector Mount	868-928 MHz	0.9	70	2.5 max	179	Vertical	-	SMA-Male	50









Find your regional Rutronik contact!



info@rutronik.com | www.rutronik.com